





Fauquier Health, PATH Foundation and Rappahannock-Rapidan Health District

Community Health Needs Assessment (CHNA)

Fauquier and Rappahannock Counties, VA

April, 2017







# Community Health Town Hall Agenda

### April 6, 2017

Breakfast		8:30 a.m.
Welcome	Chad Melton, Dr. Wade Kartchner, Christy Connolly	9:00 a.m.
Community Health Analysis, Surveys, Focus Groups	Lee Ann Lambdin	
Initiatives from Last CHNA	Donna Staton, Christy Connolly	
Prioritizing	All	
Break		
Exercise 2 - Brainstorming	Table Groups	
Report Out	Spokespeople	
Summary	Christy Connolly	
Adjourn		11:30 a.m.





# Speaker Introduction

## **Christy Connolly, CEO**

PATH Foundation

## Dr. Wade Kartchner and Kathy Hatter

VA Department of Health

### **Chad Melton**

President and CEO, Fauquier Health

#### **Donna Staton**

Chief Operating Officer, Fauquier Health

#### Lee Ann Lambdin

SVP Healthcare Strategy, Stratasan





## Missions United



Mission: To protect the health and promote the well-being of all people in Virginia.

Vision: Become the healthiest state in the nation.

#### Goals:

- Foster healthy, connected, and resilient communities
- Be a trusted source of public health information and services
- Assure the conditions that improve health opportunity
- Maintain a competent and valued workforce



#### Mission:

Making Communities Healthier

#### Vision:

We want to create places where:

- People choose to come for healthcare
- Physicians want to practice, and
- Employees want to work

#### High Five Guiding Principles:

- 1. Delivering high quality patient care
- 2. Supporting physicians
- 3. Creating excellent workplaces for our employees
- 4. Taking a leadership role in our communities
- 5. Ensuring fiscal responsibility



Our Mission

The PATH Foundation strives to enhance the health and vitality of our community.

We Value

Health - Healthy people and places to live, work and play

**Community -** Growing, economically vital communities

Partnership - Strong nonprofit organizational

collaboration

**Impact -** Accountability for clear goals and measurable outcomes

**Stewardship - Prudent fiscal management** 

**Leadership** – Setting the pace with innovation and

integrity

Our Vision

By the year 2025, the PATH Foundation's footprint will lead the state in overall health status improvement and private capital investment, with the goal of a 20% rise in Robert Wood Johnson Foundation County Health Rankings for

each of our three counties.





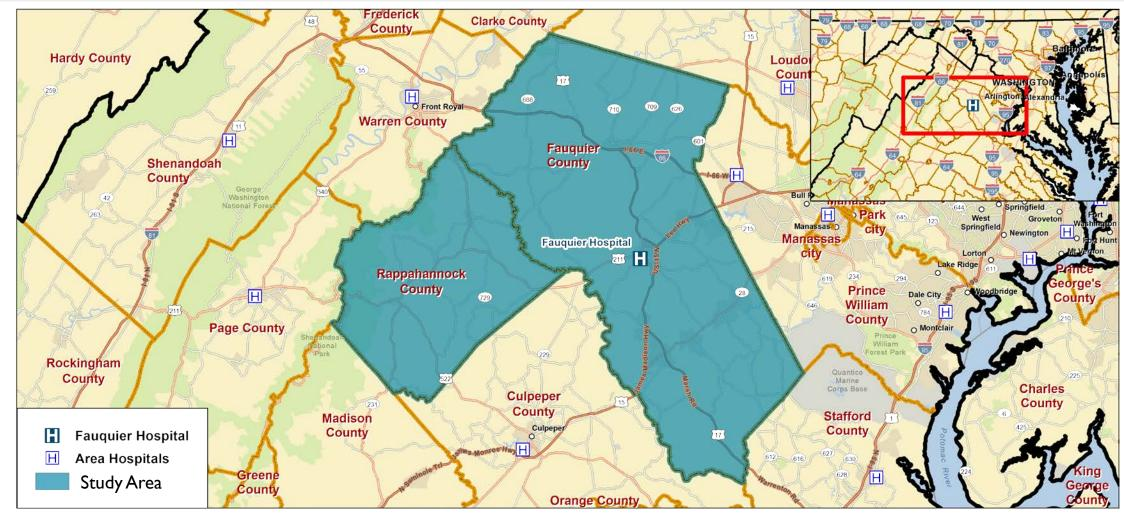


Demographics
Fauquier and Rappahannock Counties CHNA







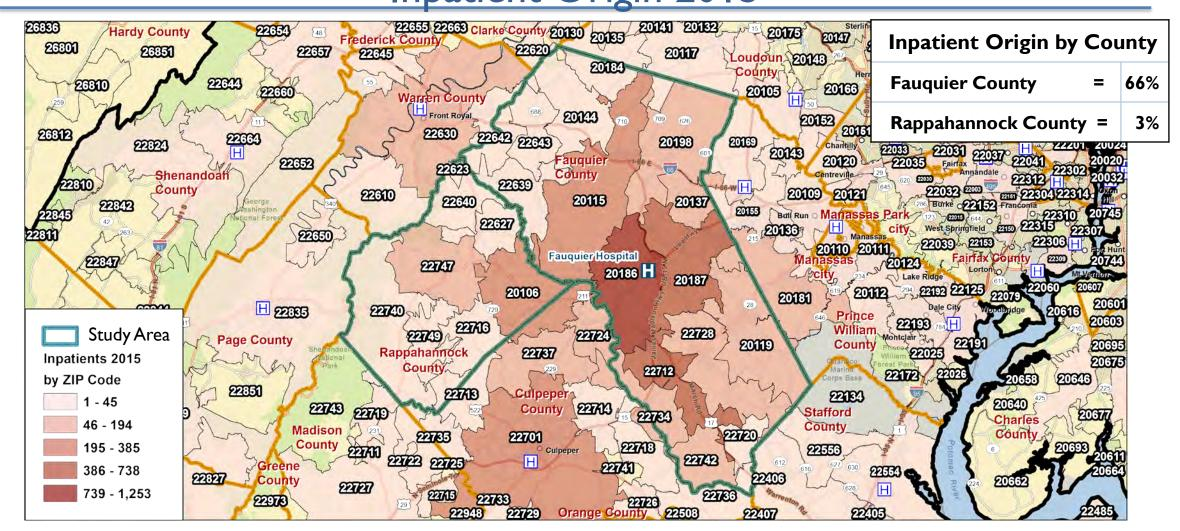


Source(s): Stratasan (2016)



# Fauquier Health Inpatient Origin 2015







# County Demographic Summary 2016



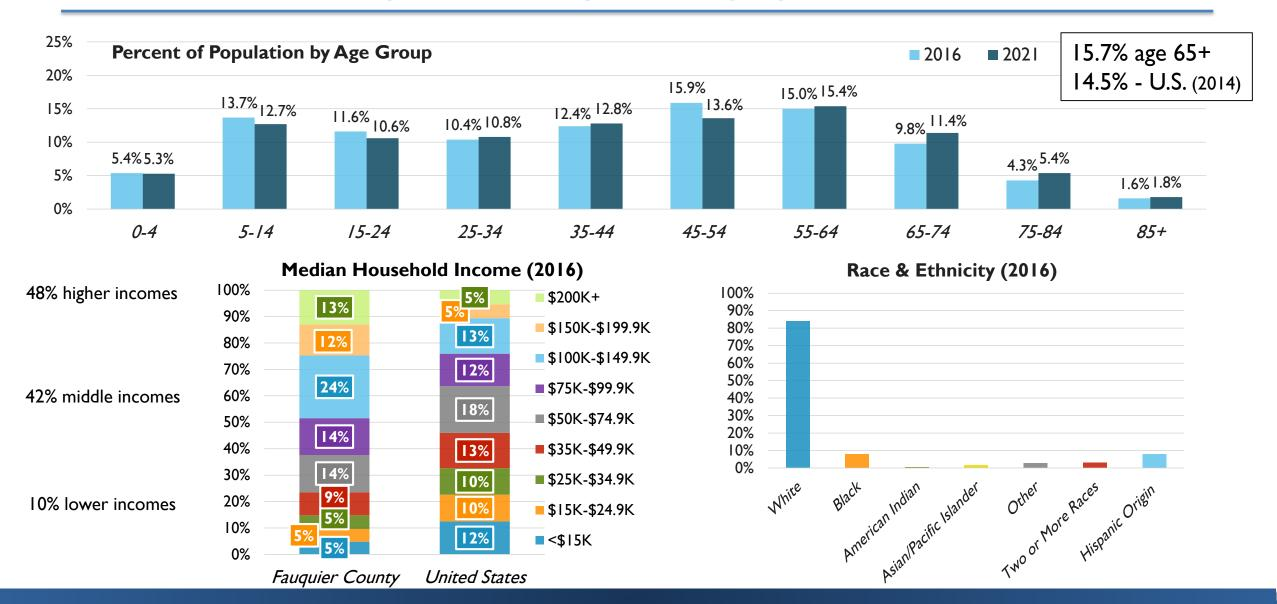
	Fauquier	Rappahannock	Virginia	USA
Population	69,449	7,637	8,462,749	323,580,626
Median Age	42.4	49.5	38.3	38.0
Median Household Income	\$96,283	\$60,274	\$64,929	\$54,149
Annual Pop. Growth (2016-21)	1.20%	0.23%	0.97%	0.84%
Household Population	25,321	3,230	3,219,468	121,786,233
Dominant Tapestry	Savvy Suburbanites (ID)		Enterprising Professionals (2D)	Green Acres (6A)
Businesses	2,960	419	320,180	13,207,211
Employees	24,966	2,167	4,353,083	162,998,347
Medical Care Index*	146	127	117	100
<b>Average Medical Expenditures</b>	\$2,799	\$2,446	\$2,242	\$1,921
<b>Total Medical Expenditures</b>	\$70.9 M	\$7.9 M	\$7.2 B	\$234.0 B
Racial and Ethnic Make-up				
White	84%	92%	67%	71%
Black	8%	5%	19%	13%
American Indian	0%	0%	0%	1%
Asian/Pacific Islander	2%	1%	7%	5%
Mixed Race	3%	1%	4%	7%
Other	3%	2%	4%	3%
Hispanic Origin	8%	4%	9%	18%

\*The Medical Care Index is household-based, and represents the amount spent out of pocket for medical services relative to a national index of 100.



# Fauquier County Demographics 2016

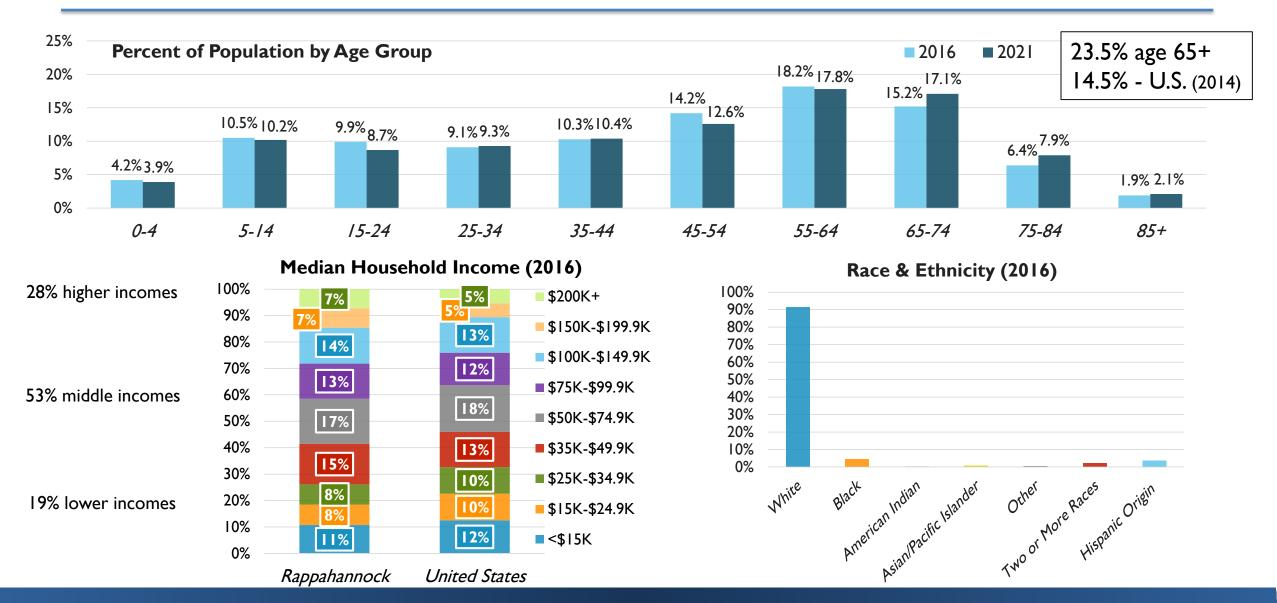






# Rappahannock County Demographics 2016



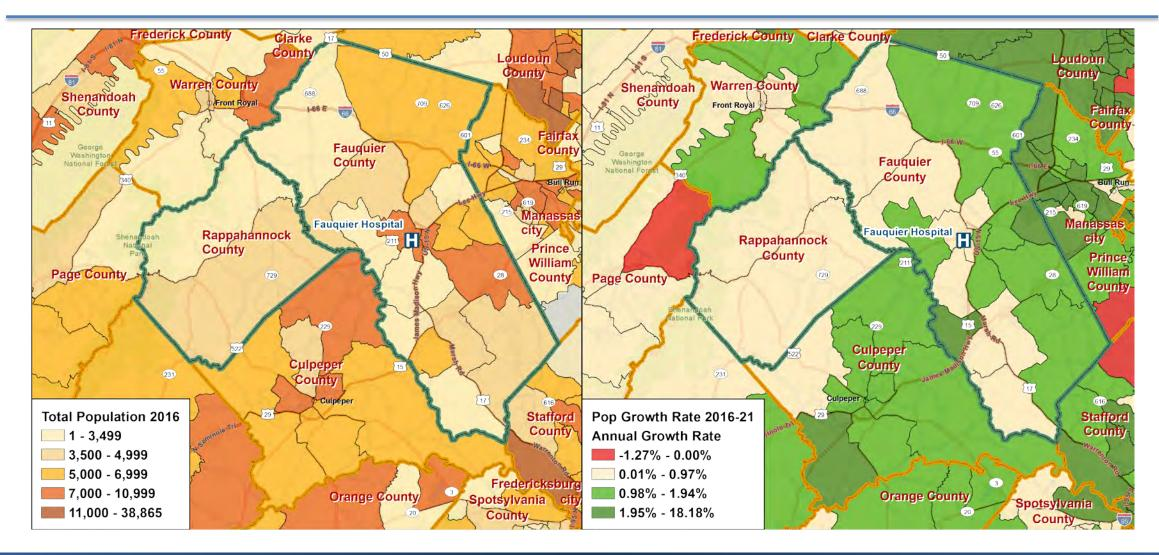






# Population by Census Tract

# Population Change

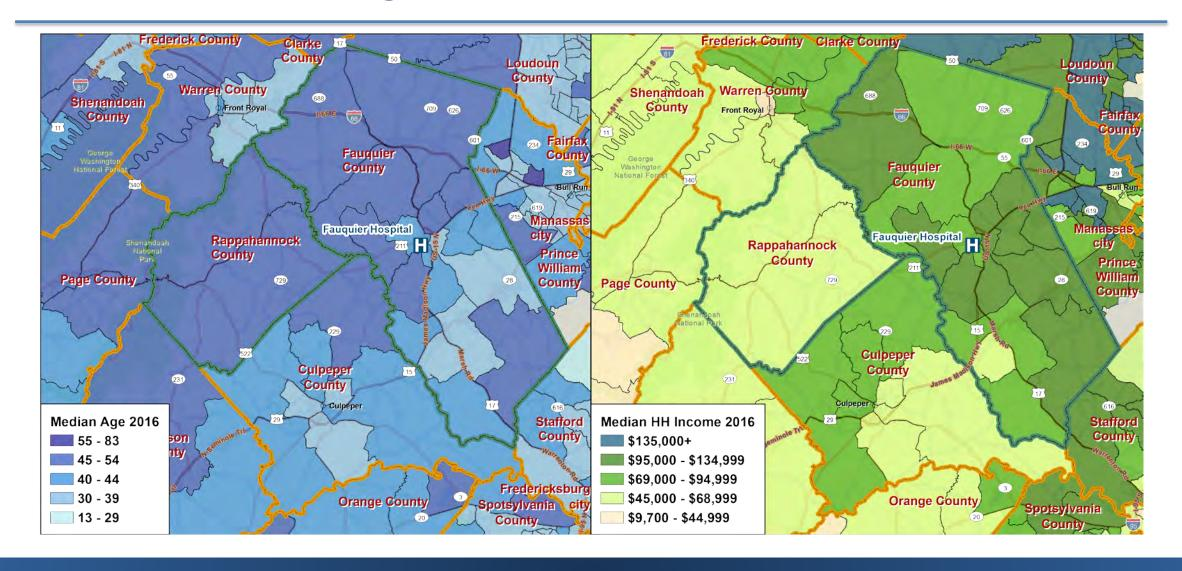






# Median Age

## Median Income

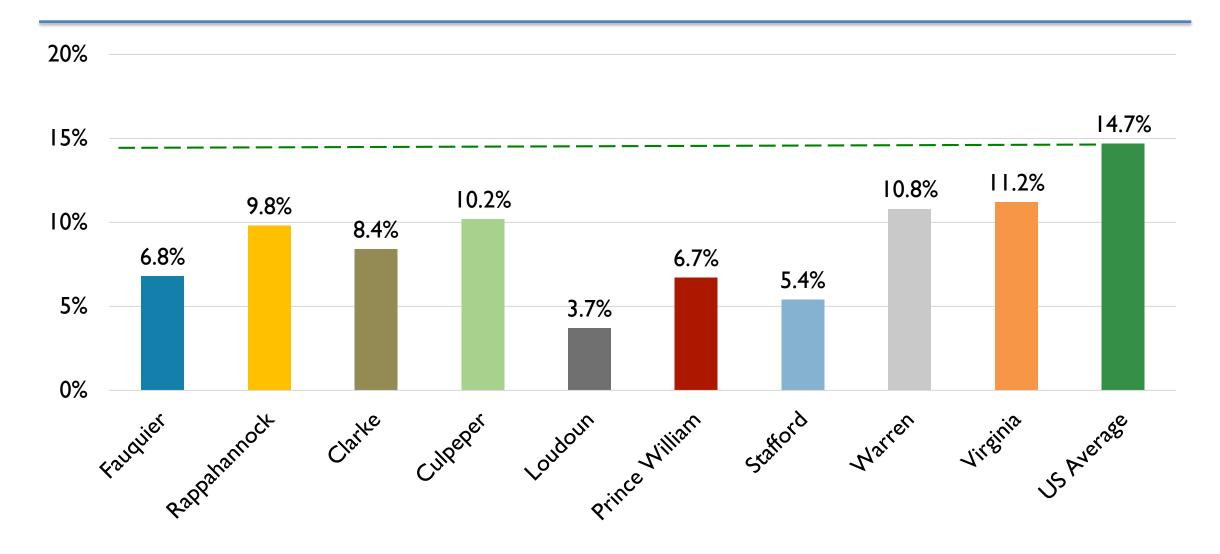


**Stratasan** 





## Poverty Estimates 2015 for Contiguous Counties, VA, and US









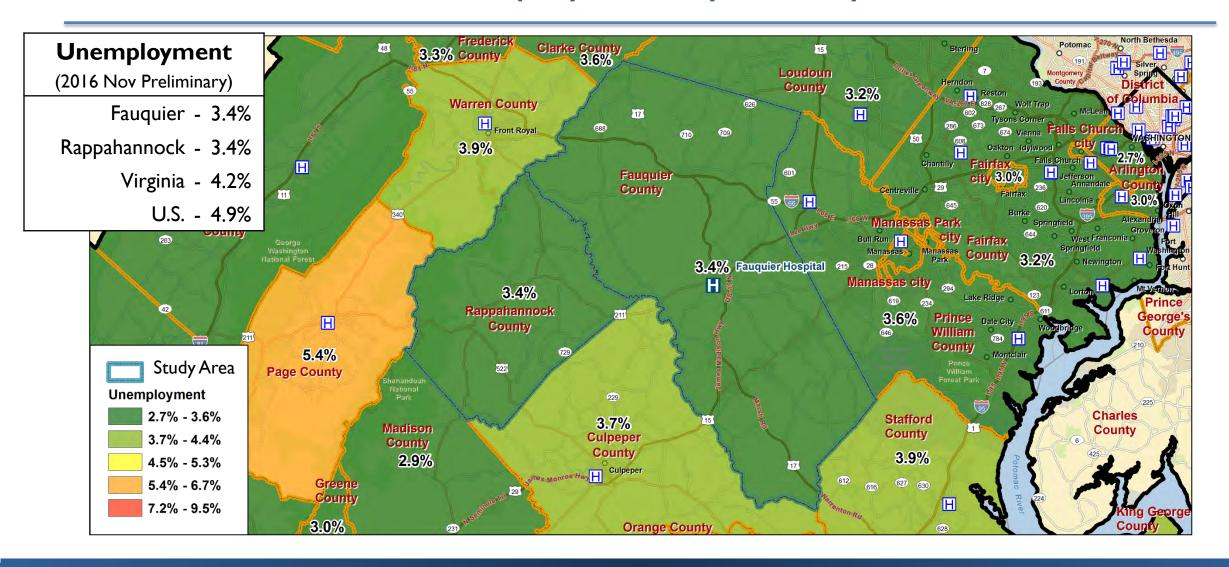
# **Business & Industry Environment**

Fauquier and Rappahannock Counties CHNA





# Unemployment by County



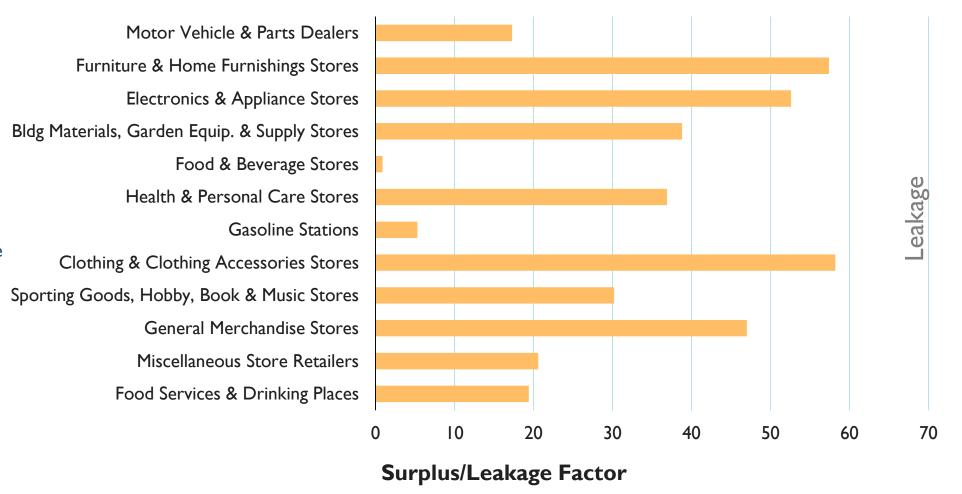




# Fauquier County Retail Report 2016

Leakage: Demands for services/goods not being met within the Study Area (ex. Residents leave the Study Area for retail)

Surplus: Excess of services/goods being sold in the area (ex. The Study Area attracts shoppers from outside the Study Area)

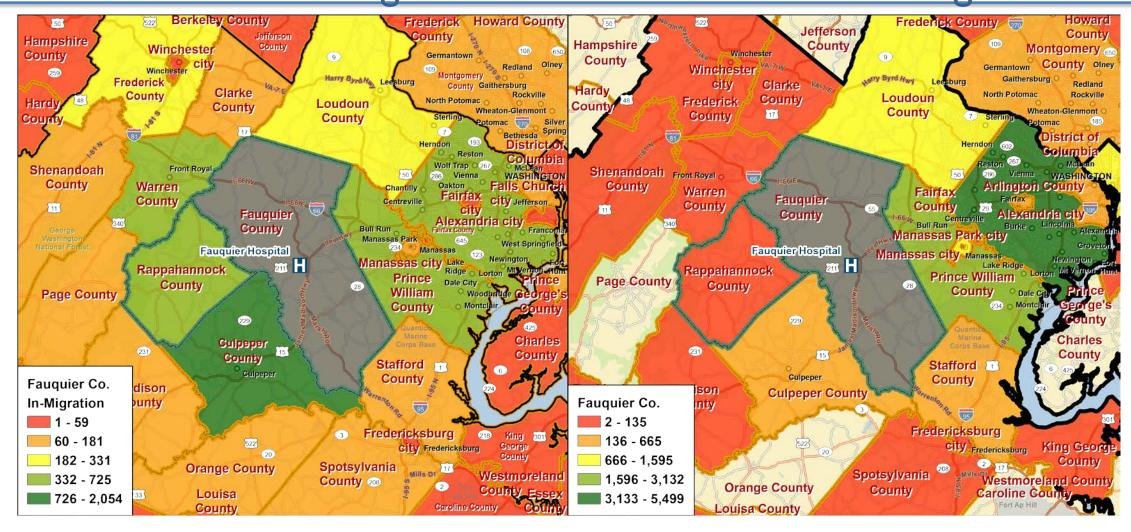




# Fauquier County Commuter In-migration



# Fauquier County Commuter Out-migration









Psychographics
Fauquier and Rappahannock Counties CHNA





# Tapestry Profile

#### Tapestry Profile -

Neighborhood classification based on purchasing and lifestyle behaviors

14 LifeModes67 Tapestry Segments

#### LifeMode Group

Tapestry,
Segmentation,
Number,
and Name

### L2 Upscale Avenues

- 2A) Urban Chic
- 2B) Pleasantville 2C) Pacific Heights
- 2D) Enterprising Individuals

#### LI Affluent Estates

- IA) Top Tier
- IB) Professional Pride
- IC) Boomburbs
- ID) Savvy Suburbanites
- IE) Exurbanites

#### L2 Upscale Avenues

- 2A) Urban Chic
- 2B) Pleasantville
- 2C) Pacific Heights
- 2D) Enterprising Individuals

## L3 Uptown

- 3A) Laptops & Lattes
- 3B) Metro Renters
- 3C) Trendsetters

#### L4 Family Landscapes

- 4A) Soccer Moms
- 4B) Home Improvement
- 4C) Middleburg

#### L5 Gen X Urban

- 5A) Comfortable Empty Nesters
- 5B) In Style
- 5C) Parks & Rec 5D) Rustbelt Tradition
- 5E) Midlife Constants

## L6 Cozy Country Living

- 6A) Green Acres 6B) Salt of the
- Earth
  6C) The Great
  Outdoors
- 6D) Prairie Living
- 6E) Rural Resort

  Dwellers
- 6F) Heartland Communities

## L7 Ethnic Enclaves

- 7A) Up & Coming Families
- 7B) Urban Villages7C) American
- Dreamers
- 7D) Barrios Urbanos
- 7E) Valley Growers
- 7F) Southwestern Families

### L8 Middle Ground

- 8A) City Lights
- 8B) Emerald City
- 8C) Bright Young Professionals
- 8D) Downtown Melting Pot
- 8E) Front Porches
- 8F) Old & Newcomers
- 8G) Hardscrabble Road

#### **L9 Senior Styles**

- 9A) Silver & Gold
- 9B) Golden Years 9C) The Elders
- 9D) Senior Escapes
- 9E) Retirement
  Communities
- 9F) Social Security Set

### L10 Rustic Outposts

- 10A) Southern Satellites
- 10B) Rooted Rural
- 10C) Diners & Miners
- 10D) Down the Road
- 10E) Rural Bypasses

## LII Midtown Singles

- IIA) City Strivers
- IIB) Young & Restless
- IIC) Metro Fusion
- IID) Set to Impress
- Commons

#### L12 Hometown

- 12A) Family Foundations
- 12B) Traditional Living
- 12C) Small Town Simplicity
- 12D) Modest Income Homes

#### LI3 Next Wave

- I3A) International Marketplace
- 13B) Las Casas 13C) NeWest
- Residents 13D) Fresh
- Ambitions 13E) High Rise Renters

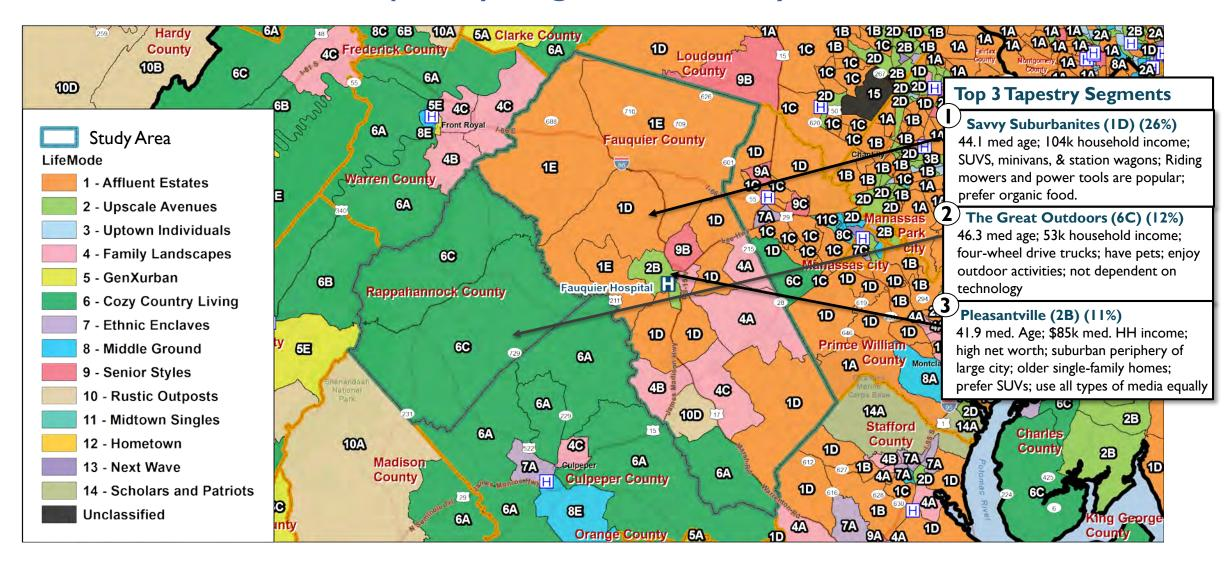
## L14 Scholars & Patriots

- 14A) Military Proximity
- 14B) College Towns
- 14C) Dorms to Diplomas





## Dominant Tapestry Segmentation by Census Tract







# WHAT Report: Fauquier & Rappahannock Counties Health and Behavior Habits

Health Habits of Your Community	<b>More-Likely</b>
Visited doctor in last 12 mo: internist	201
Spent \$150+ at beauty salons in last 6 months	196
Used Weight Watchers as diet method	192
Own elliptical	185
Used SPF 30-49 sunscreen product in last 12 months	185
Filled prescription/12 mo: by mail order	181
Own treadmill	180
Own weight lifting equipment	169
Exercise at club 2+ times per week	165
Visited a day spa in last 6 months	163
Spent on contact lenses in last 12 mo: \$200+	160
Visited doctor in last 12 mo: dermatologist	159
Used SPF 50+ sunscreen product in last 12 months	156

Behavior Habits of Your Community	<b>More-Likely</b>
Contributed to environmental org in last 12 months	202
Made contribution to PBS in last 12 months	197
Contributed to social services org in last 12 mo	196
Made contribution to NPR in last 12 months	192
Served on committee for local organization	189
Participated in environmental grp/cause last 12 mo	186
Contributed to educational org in last 12 months	185
Contributed to arts/cultural org in last 12 months	184
Wrote or called a politician in last 12 months	180
Contributed to political org in last 12 months	173
Contributed to health org in last 12 months	171
Volunteered for a charitable org in last 12 months	164
Attended public meeting on town or school affairs	156

Note: United States Index is 100





# WHAT Report: Fauquier & Rappahannock Counties Communication and Technology Habits

Communication Habits of Your Community	<b>More-Likely</b>
HH subscribes to fiber optic	291
Listen to radio: all news format	264
Listen to radio: classical format	239
Connect to Internet at home via fiber optic	239
Listen to radio: news/talk format	216
Watched last week: Golf Channel	211
Visited website in last 30 days: shutterfly.com	209
Internet last 30 days: traded/tracked investments	206
Listen to radio: sports format	201
Own wide angle lens	199
Household subscribes to SiriusXM satellite radio	195
Own telephoto/zoom lens	193
Visited website in last 30 days: linkedin.com	191

Technology Habits of Your Community	More-Likely
Connect to Internet at home via fiber optic	239
Visited website in last 30 days: shutterfly.com	209
Internet last 30 days: traded/tracked investments	206
Own wide angle lens	199
Own telephoto/zoom lens	193
Visited website in last 30 days: linkedin.com	191
Internet last 30 days: made travel plans	182
HH owns software: personal finance/tax prep	179
HH owns software: communications/fax	178
HH spent \$1500-\$1999 on most recent home computer	177
Own e-reader/tablet: iPad	174
Own Apple iPod nano	170
Own digital single-lens reflex (SLR) camera	169

Note: United States Index is 100







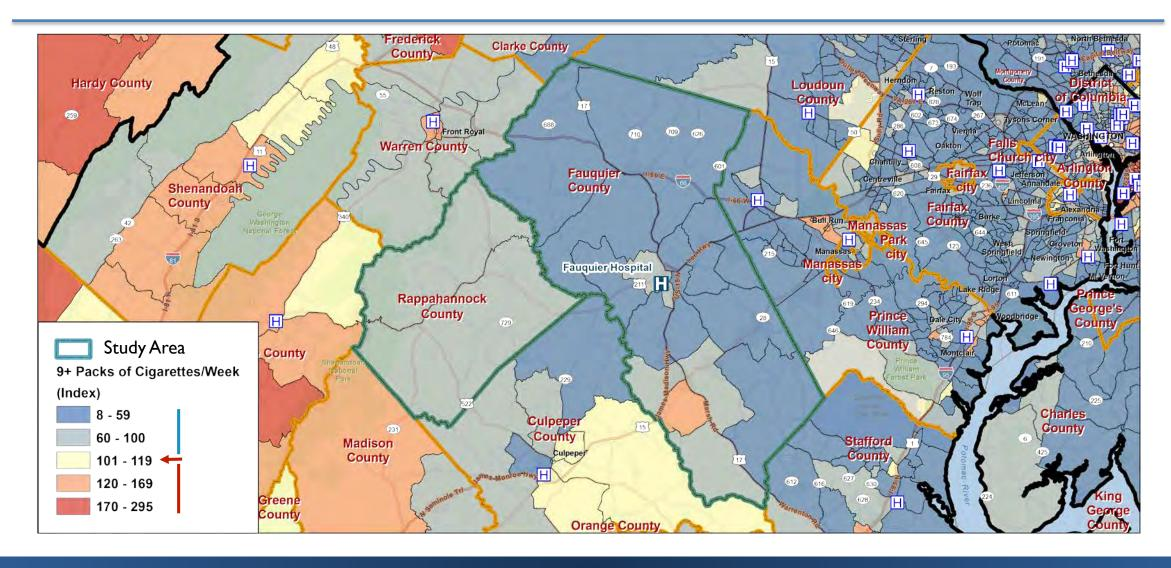
## Environment and Health Data

Fauquier and Rappahannock Counties CHNA





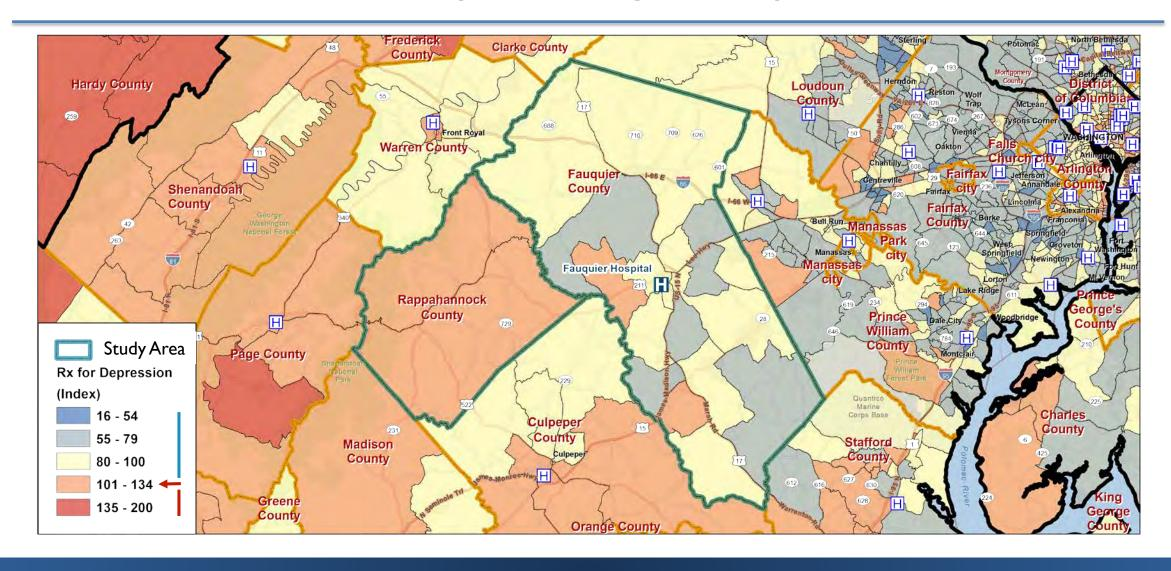
# Smoke 9+ Packs of Cigarettes per Week by Census Tract







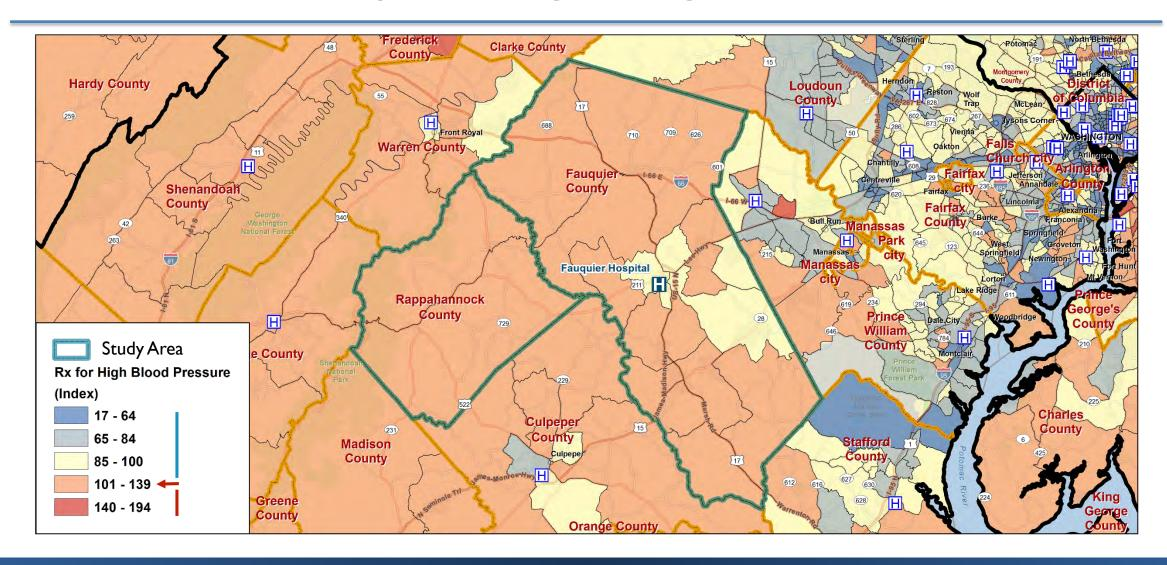
# Use Prescription Drug for Depression







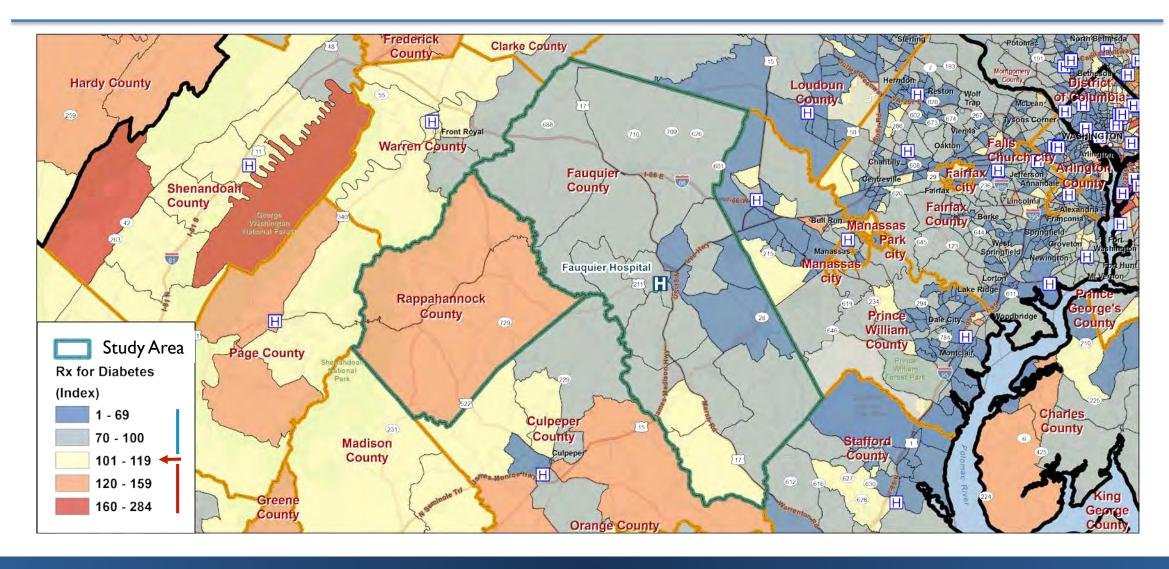
# Use Prescription Drug for High Blood Pressure







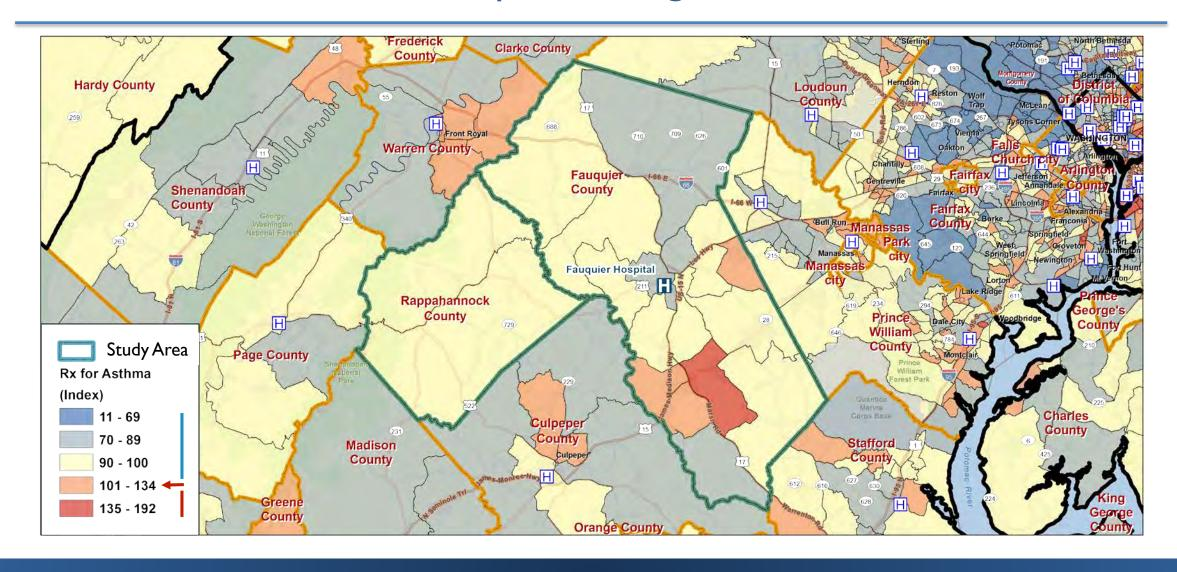
# Use Prescription Drug for Diabetes (Insulin Dependent)







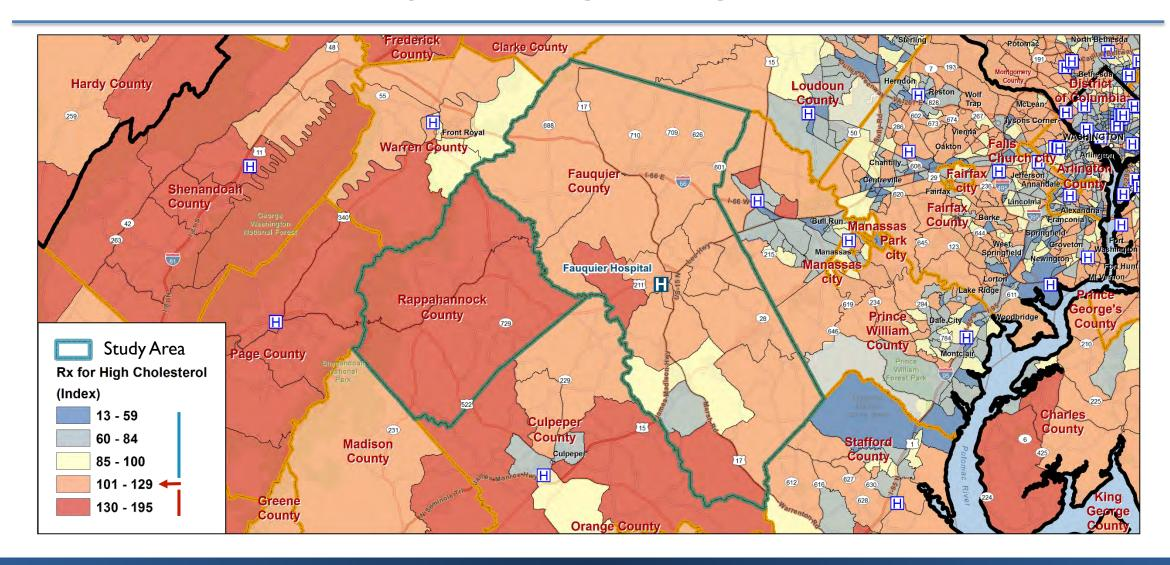
# Use Prescription Drug for Asthma







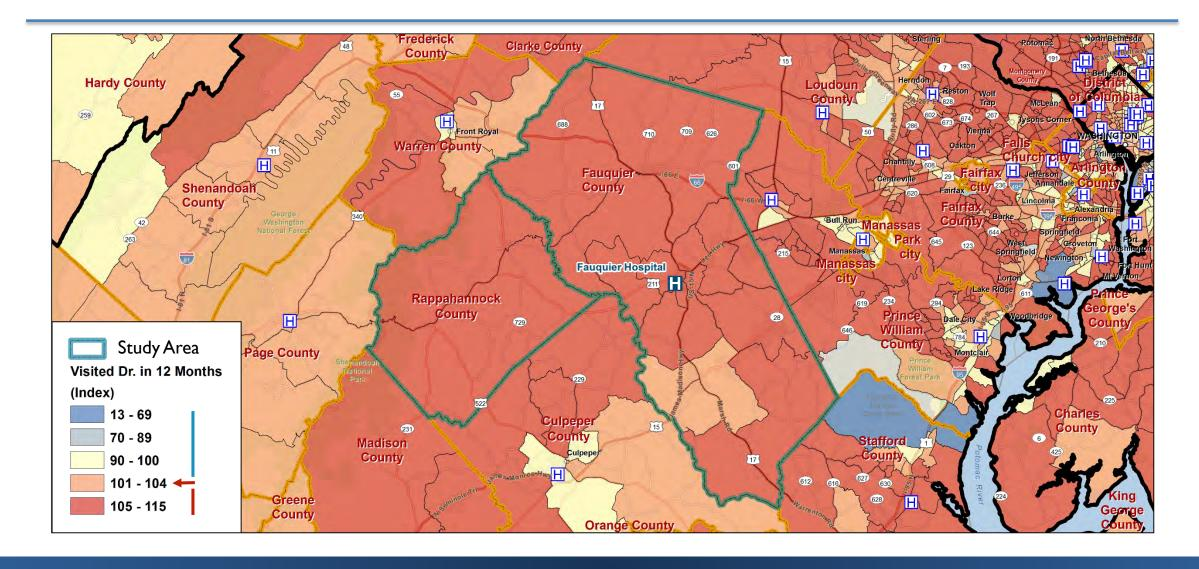
# Use Prescription Drug for High Cholesterol







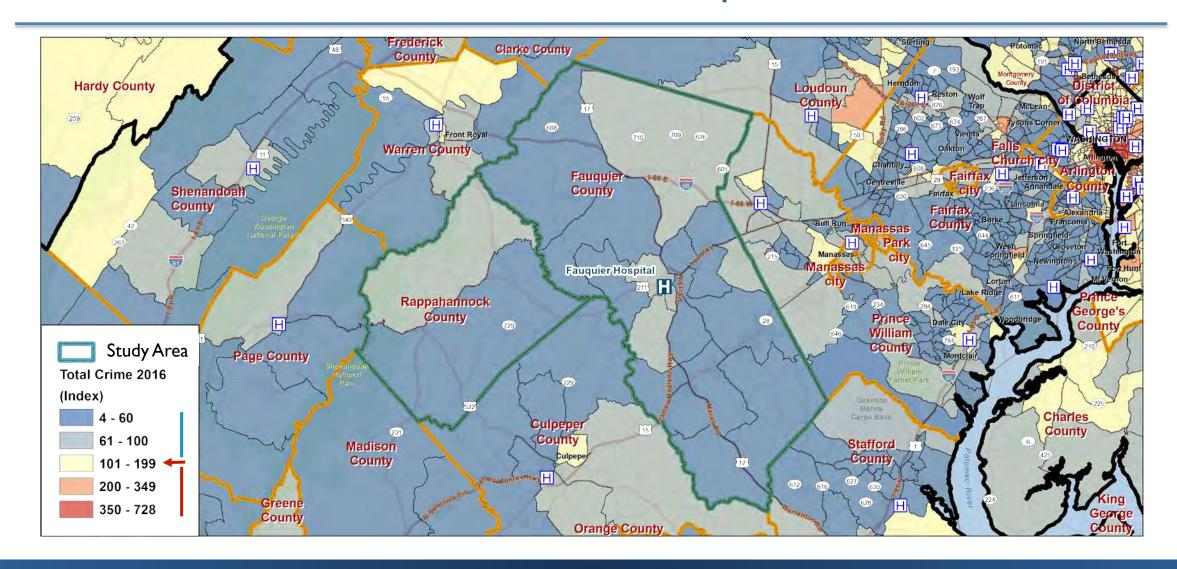
## Visited a Doctor in the Last 12 Months







## Crime Index Map









# Community Focus Groups

Fauquier and Rappahannock Counties CHNA





# Focus Group Participation

• On April 4 and 5<sup>th</sup>, 2017, 41 community members participated in three focus groups to share their opinions on community health needs.





# How do you define health?

- Physical, mental, emotional and spiritual wellbeing
- Being able to do the things you enjoy
- Enjoying life, community and family, being satisfied
- Healthy lifestyle healthy eating active living
- Health and wellness
- Community rich with resources and the capacity to meet the needs of the community
- Economic viability
- Only as healthy as the unhealthiest member of the community





# Generally, how would you describe the community's health?

- There's a hole in the safety net, people who don't qualify for Medicaid and services, working poor
- Disparities based on socioeconomics; different for different people
- Elderly have issues getting help
- Active, younger, recently retired population

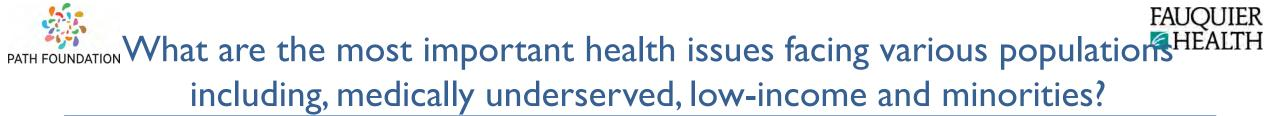


# What are the biggest health concerns for Fauquier and Rappahannock today?



**Stratasan** 

- Mental health including depression—lack of services
- Substance abuse, including alcohol, tobacco, opioids, heroin
- Food insecurity
- Homeless or near homeless
- People with complicated illnesses having to leave the area
- Access to healthcare transportation, doctors taking all insurance and uninsured
- Access to primary care hard to recruit, long wait times
- Dental health
- People knowing what resources are available, including physicians and other agencies
- Affordable, quality housing
- Adult day care, affordable, quality child care
- Issues of aging care at home
- Cost of care



- Dental care
- African-American community has health issues diabetes
- Hispanic community is afraid to seek care or services
- Access for those who fall between the cracks
- Hospital is seeing more malnutrition
- NAACP has programs at the hospital sensitivity to minority groups is important
- Rappahannock has one of the highest income disparities in the country





### What are the most important health issues for children?

- Substance abuse smoking, including e-cigarettes, alcohol, and drugs
- Mental health issues and few services
- Managing stress in a healthy way
- Activity finding time and places to exercise, less screen time
- Healthy eating how to cook fresh food, proper diet
- Food insecurity feeding kids in the summertime
- Obesity
- Dental care
- Lack of recreational venues no movie theater, bowling, mall, arcade
- Safe, affordable housing for kids



# The community performed a CHNA in 2014 and identified priorities for health improvement:



- Adult and childhood obesity
- Depression and mental health conditions
- Diabetes
- Substance Abuse

#### What has changed the most related to health status in 3 years?

- More patients in the ED with mental health and drug addiction issues
- Increase in drug addicted babies
- Increase in mental health issues with resilience, access to care and coverage still not solved
- Substance abuse is worse opioid epidemic
- Obesity is still an issue
- Community coming together to work on these issues like never before
- The community is talking and working on these issues now
- Resources for diabetes are plentiful





### What behaviors have the most negative impact on health?

- Inactivity
- Eating habits
- Tobacco use
- Social media
- Substance abuse drugs and alcohol
- Managing stress in a healthy way
- Cultural issues pride, fear





community health?



- Very few sidewalks or walkable communities
- Rural nature great distances to resources, low density of population
- Long commutes bedroom community of DC and northern VA
- Traffic on 29
- Lack of affordable, quality housing
- Narrow roads and fast cars
- Lack of tolerance for bikers
- Upper Goose Creek Watershed clean-up underway, polluted with e-coli
- Bealeton has poor drinking water







### What were the barriers to improving health in the last 3 years and going forward?

- Tremendous number of out-migrating commuters not involved in the community
- Lack of good, local jobs, industry
- Lack of Internet and broadband in particular
- Ignoring poverty and homelessness
- Lack of information about services available
- Dearth of Spanish-language services
- Fear of people to seek care immigration status, distrust
- Poverty/socioeconomic status
- Lack of population to support services
- Communication between stakeholders and education
- Fear of walking to school
- Liability fear fresh food preparation
- Lack of resources in Rappahannock no grocery, pharmacy
- Lack of transportation





### What community assets support health and well-being?

- PATH Foundation
- Not-for-profit community
- Parks System
- CADRE
- Food Pantries mobile food pantry
- Lamp program
- Schools
- Social Services
- Churches
- Great trail system
- Wonderful parks

- The WARF
- Salvation Army
- Mental Health Association
- Free Clinic
- Community Resource Guide
- Fauquier Community Coalition
- Thrift store, supply closets
- Generous community
- Community works great together







- Free Clinic
- Local primary care physicians
- Primary care physicians outside the County
- Specialists outside the County
- Fauquier Health emergency department
- School nurse
- 911
- Health Department
- Urgent Cares
- Drug Stores
- Parrish nurse program
- Don't go at all





# What does the community need in order to manage health conditions or stay healthy?

- Resource Center go to spot to get all information about healthcare and social services
- Mental Health services
- Coordinated care
- Transportation
- Senior services
- Substance abuse services
- Dementia and care giver care
- Feed kids in the summer
- How to cook healthy, fresh foods
- Deliver services where people are
- Timely prevention
- Affordable, quality housing





## If you had the power you so richly deserve and a magic wand, what priority health improvement actions should we focus on?

- Improve the local economy to improve the socioeconomics which will improve health
- Mental health services full continuum
- Substance abuse services full continuum
- Primary care availability for all payors
- Child psychiatrist
- Resource Center one stop shopping for all services, navigators
- Great transportation system
- Resources for Rappahannock County
- Access to physicians via e-mail
- Time to exercise and eat healthy
- More engagement from employers workout at work
- Mindfulness and meditation as part of corporate culture
- Keep commuters connected to the community video chat with doctors







### Community Survey

Fauquier and Rappahannock Counties CHNA



### Methodology

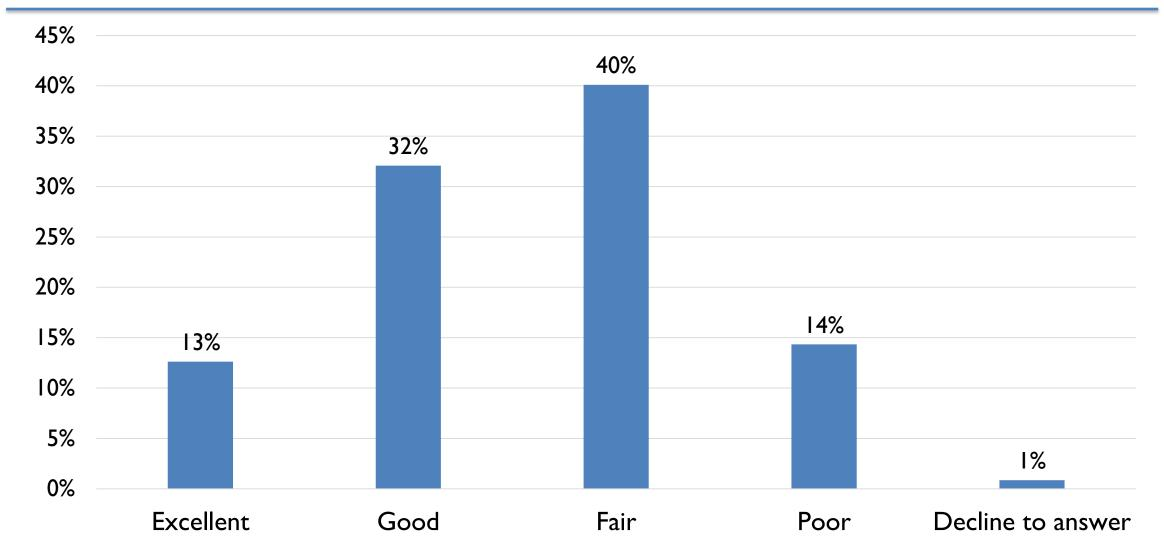


- The purpose of this research initiative is to identify specific health needs of Fauquier and Rappahannock Counties and obtain input from broad representation of the community regarding health needs of the counties.
- Fauquier Health worked closely with Stratasan to design a 32-question survey to validate the findings in the CHNA while capturing community attitudes on health and health issues.
- 586 total surveys were conducted between February 2016 and March 2016. Of those, 206 were by phone, 268 were by online survey, 124 were paper surveys in English and 6 paper surveys in Spanish.
- Once the questionnaire design was approved, Wilkins Research handled aspects of the surveying process – programming the survey, hosting, call center management, data collection, and tabulation.
   Stratasan analyzed and presented the data. The phone numbers used for dialing were purchased from Marketing Systems Group. The numbers were dialed at random. Both landline and cell phones were contacted.
- With a 95% confidence interval the error rate is +/-4.9%



### Generally, how would you describe your health?

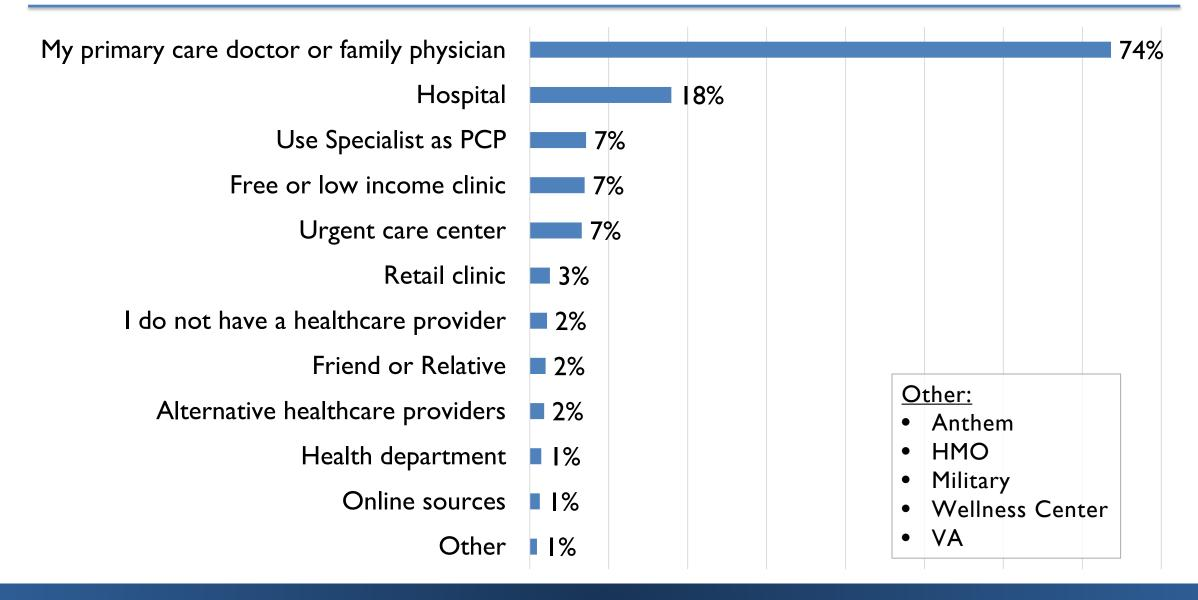






### Where do you turn for your basic healthcare needs?



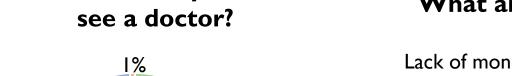


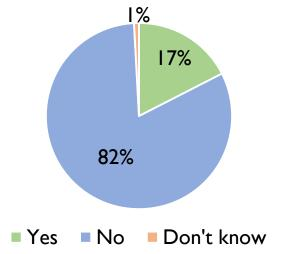


## Was there a time in the past 12 months when you needed to see a doctor but could not?

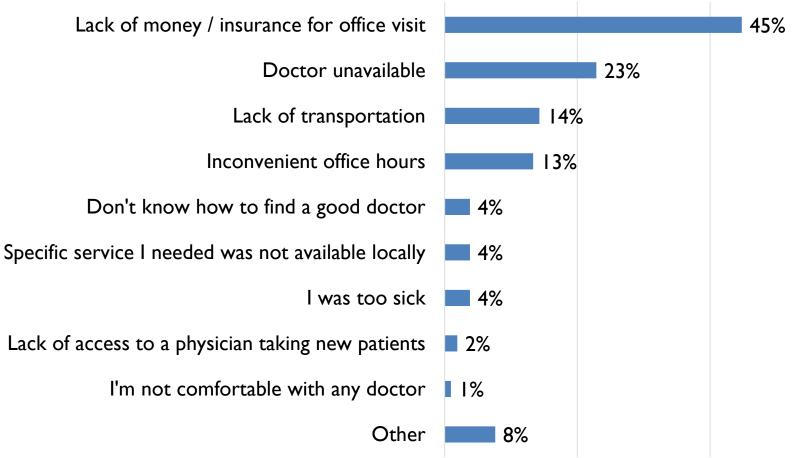


### Was there a time you couldn't see a doctor?





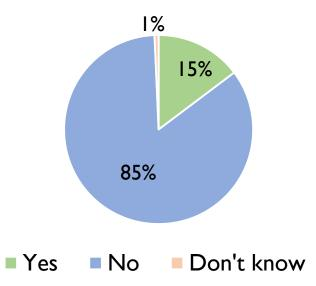
#### What are some reasons why you could not see a doctor?



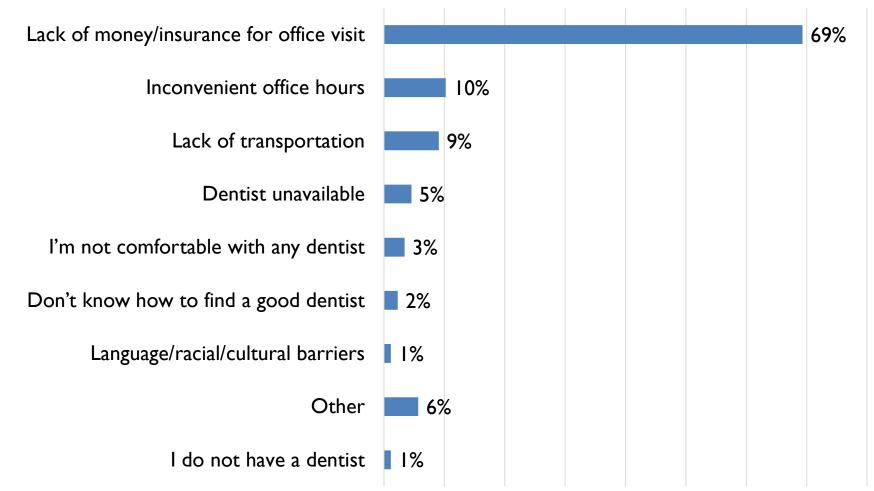
## Was there a time in the past 12 months when you needed to see a dentist but could not?



### Was there a time you couldn't see a dentist?



#### What are some reasons why you could not?





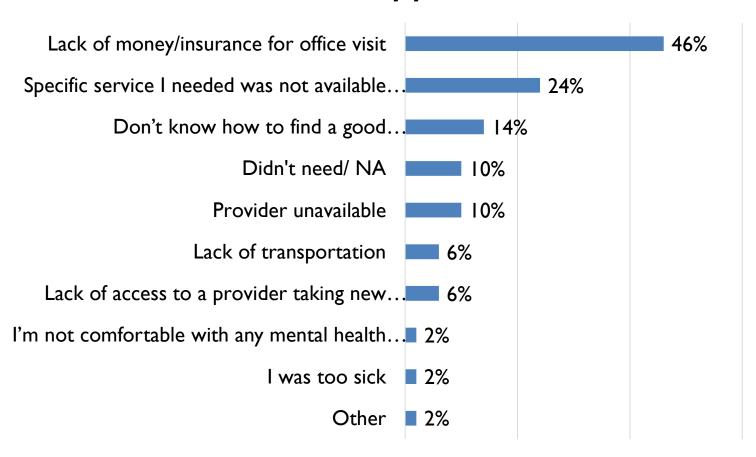
## Was there a time in the past 12 months when you needed to see a mental health professional but could not?



### Was there a time you couldn't see a mental health professional?



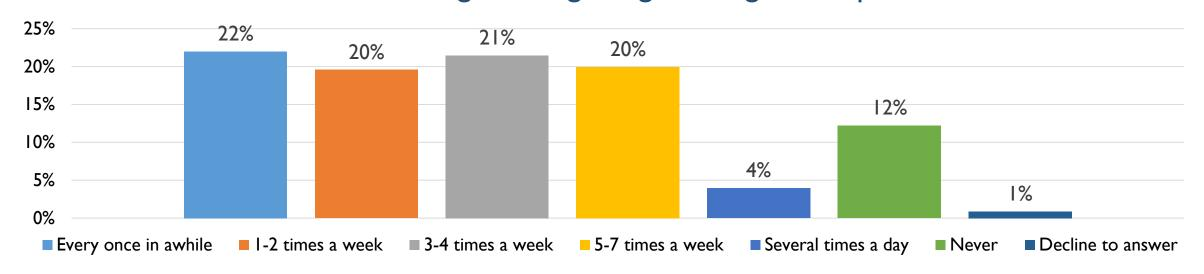
#### What are some reasons why you could not?



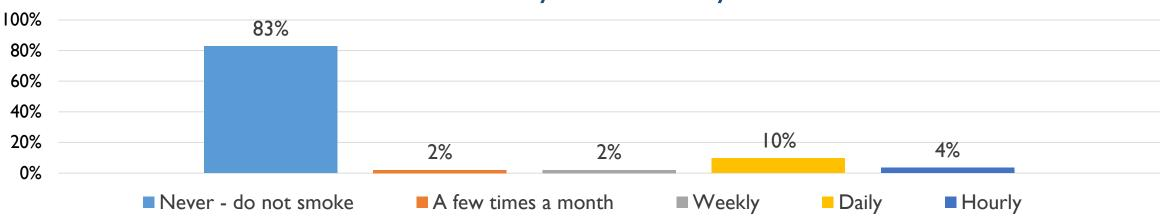




## How often did you participate in any physical activities or exercise such as fitness walking, running, weight-lifting, team sports, etc.?



#### How often do you smoke, if you do?

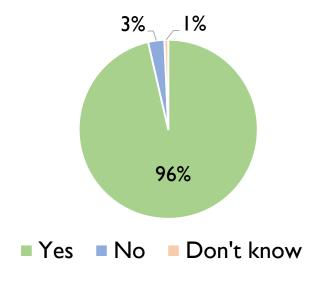




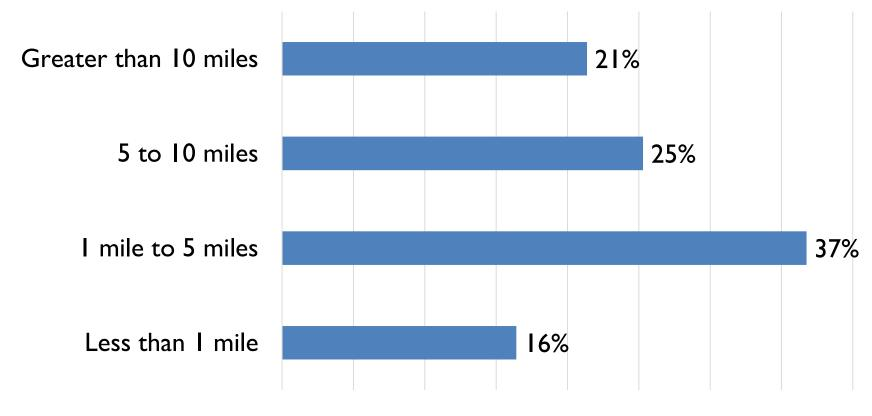
#### Access to Healthy Foods



## Do you have access to healthy food?



## How close in distance is the nearest grocery store that offers fresh fruits and vegetables?

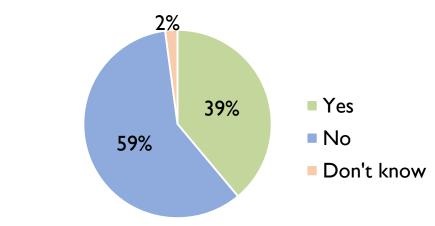




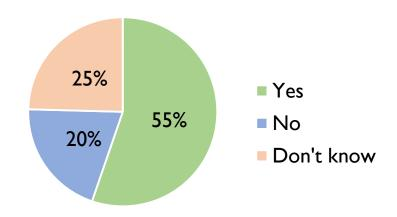
#### Substance Abuse



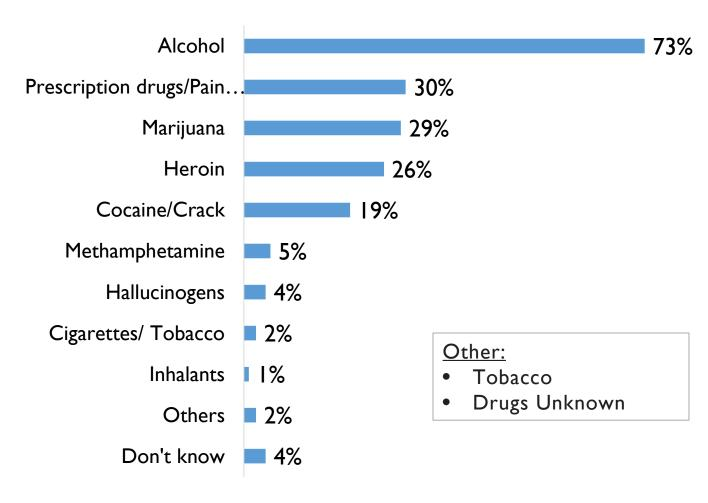
### Have you, a relative or close friend experienced substance abuse or addiction?



#### Was there treatment available?



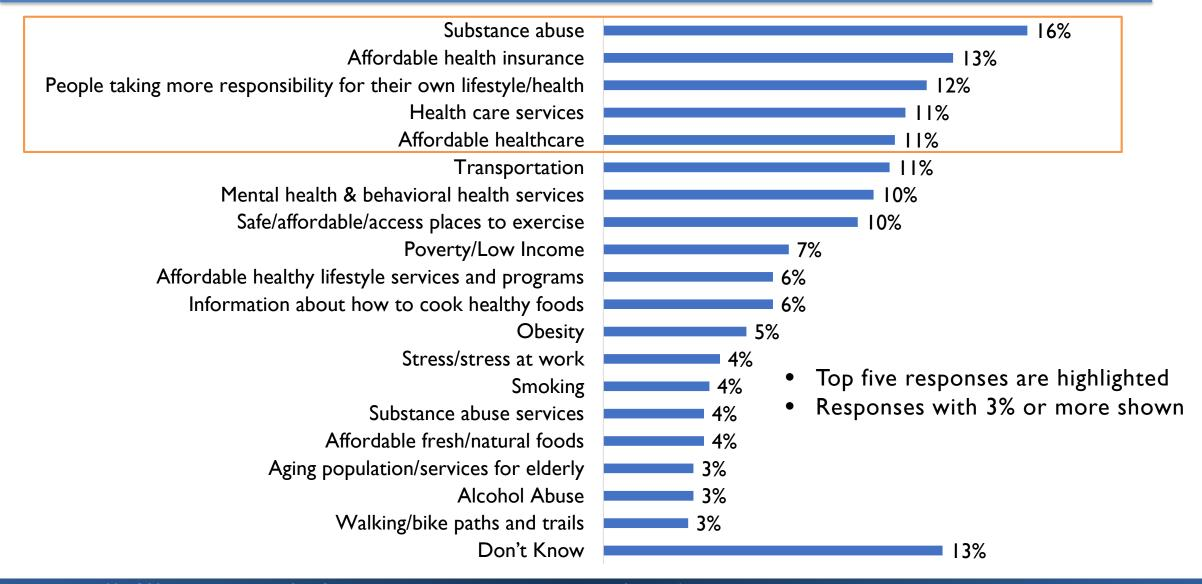
#### What was the substance involved?





#### What are the top 3 issues in your community that impact people's health?

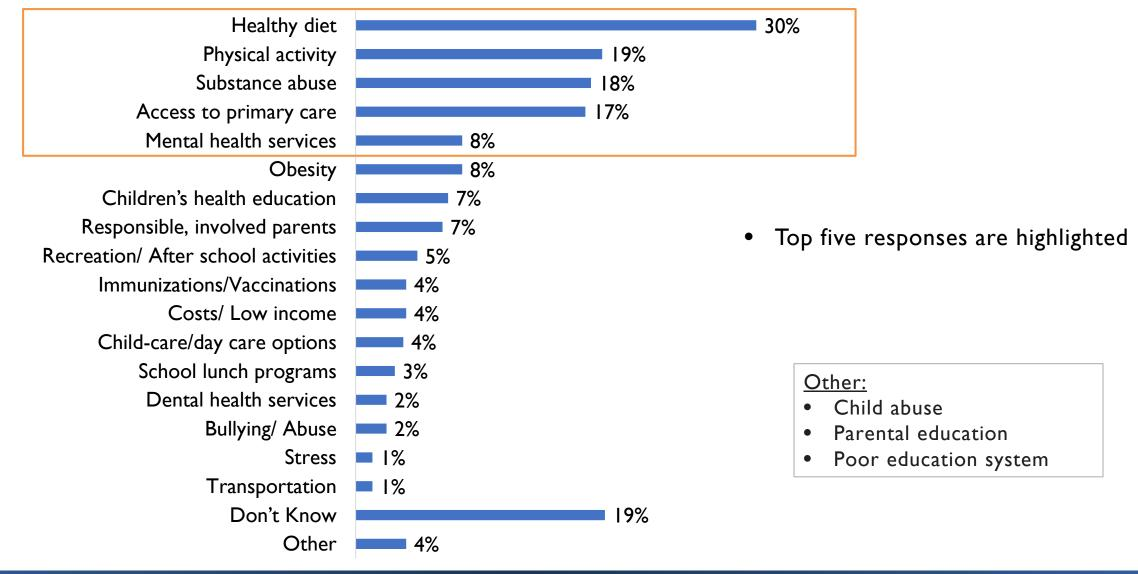






## In your opinion, what are the top 2 or 3 health concerns for children in your community?



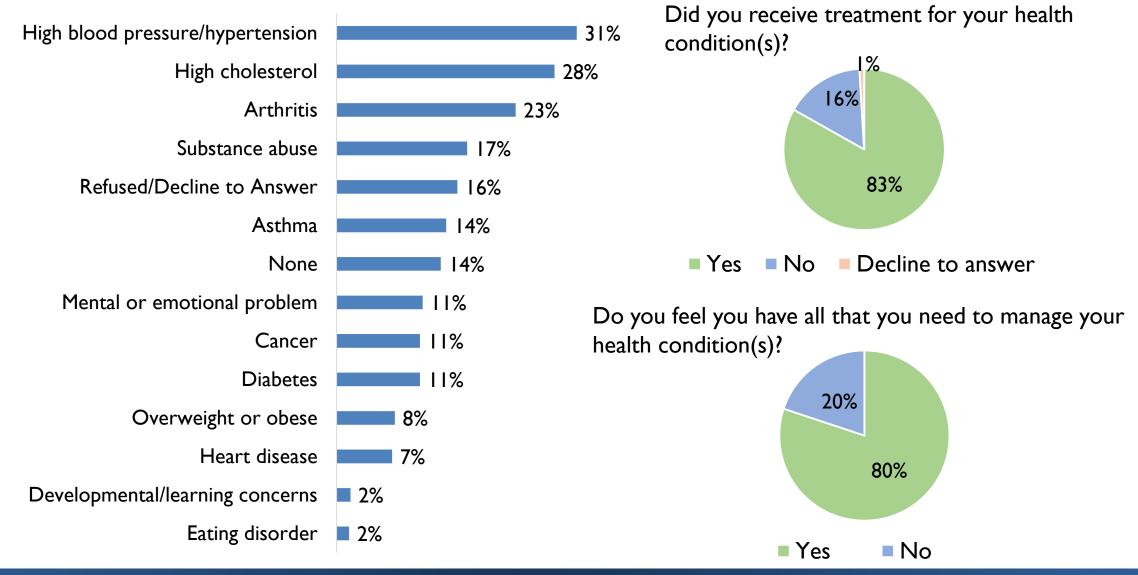




### Have you ever been told by a doctor you have any of these conditions,



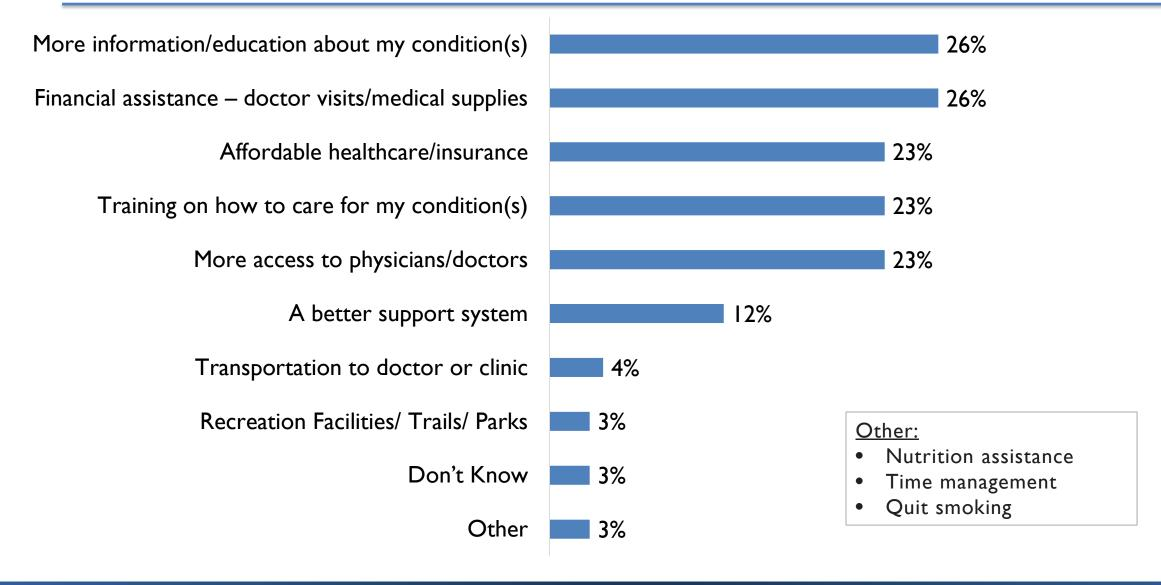






#### What do you need in order to manage your health condition(s)?

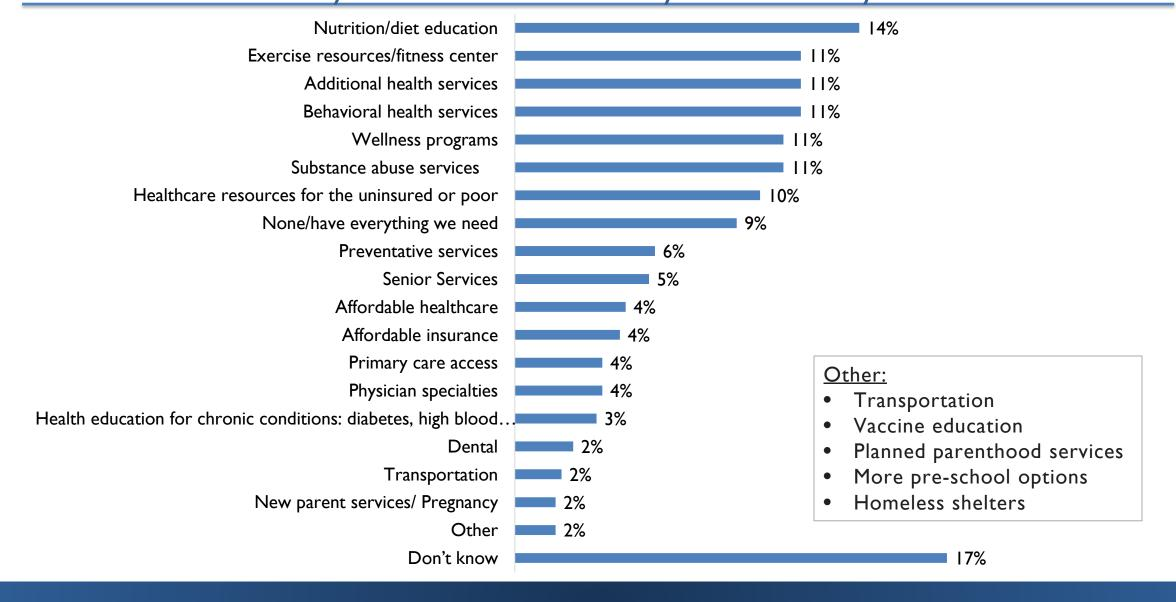






## What healthcare, health education, or public health services or programs would you like to see offered in your community?

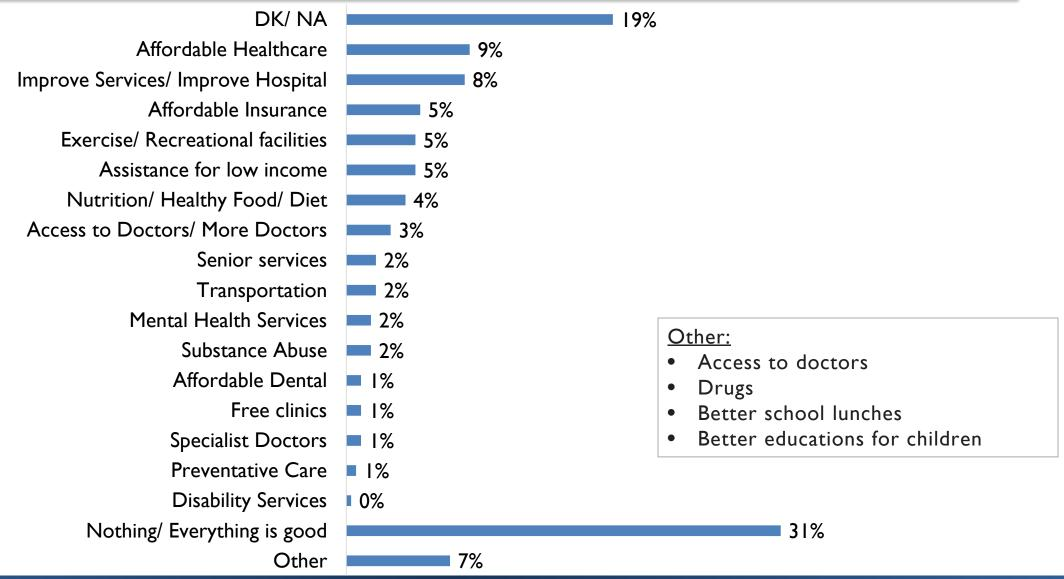






#### In your opinion, which are the top 3 health needs in your community?

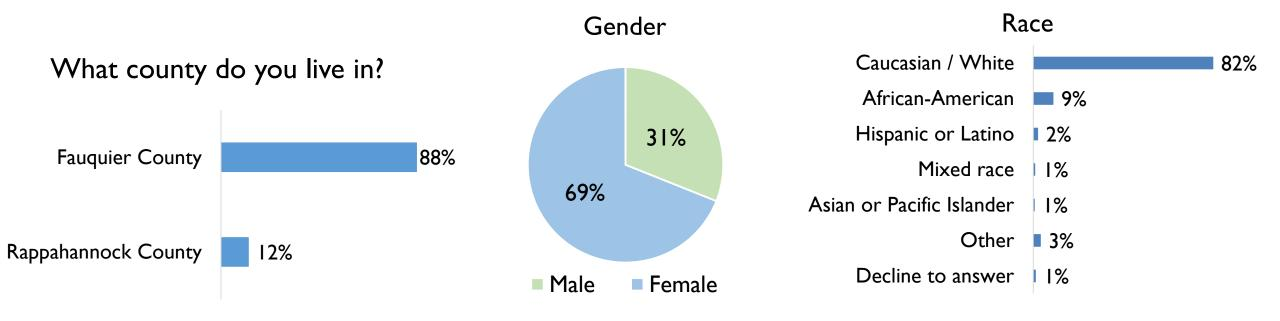


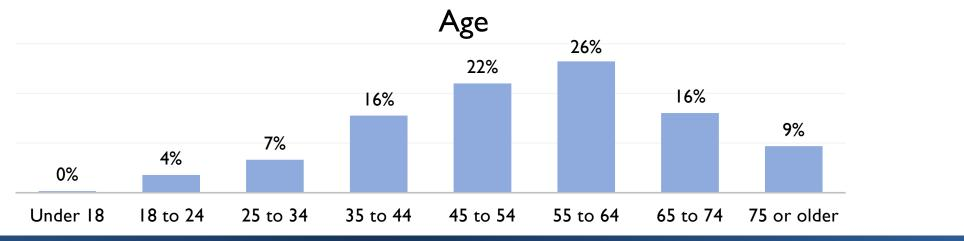




### Age, gender, race, and location



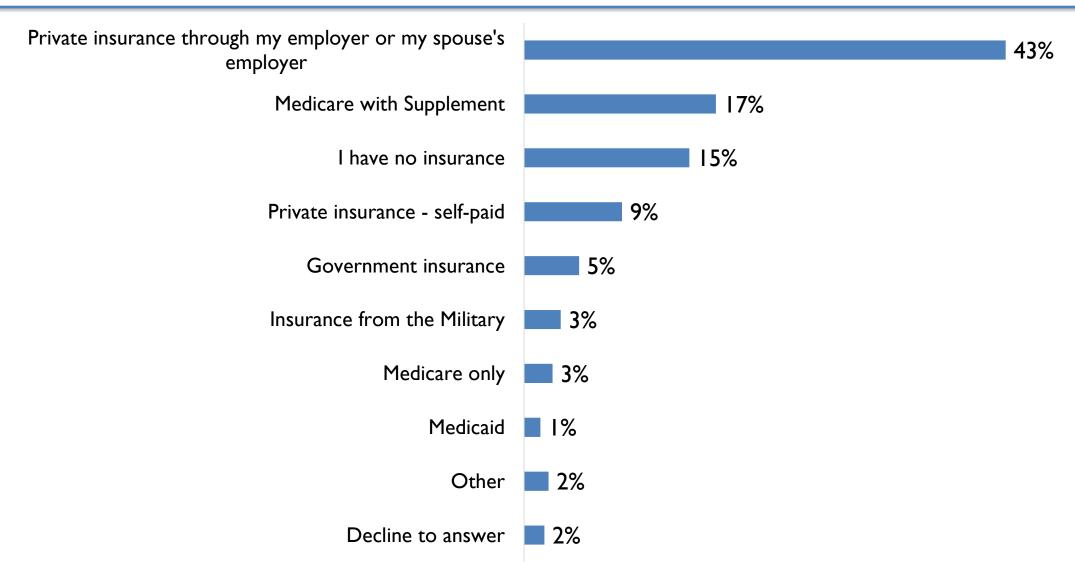






#### Health insurance











### Employee and Provider Survey

Fauquier and Rappahannock Counties CHNA

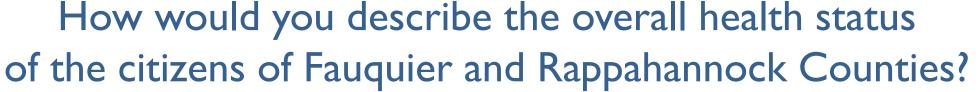




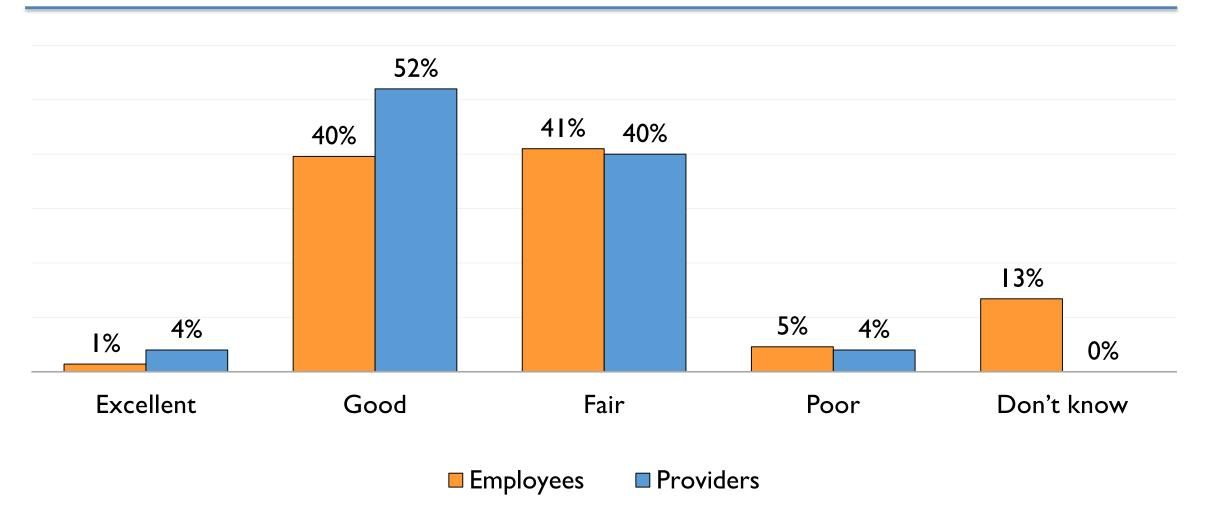


- 217 employees of Fauquier Health and 25 community providers completed an online survey about the health of Fauquier and Rappahannock Counties.
- The surveys were conducted between March 3 through March 27, 2017.





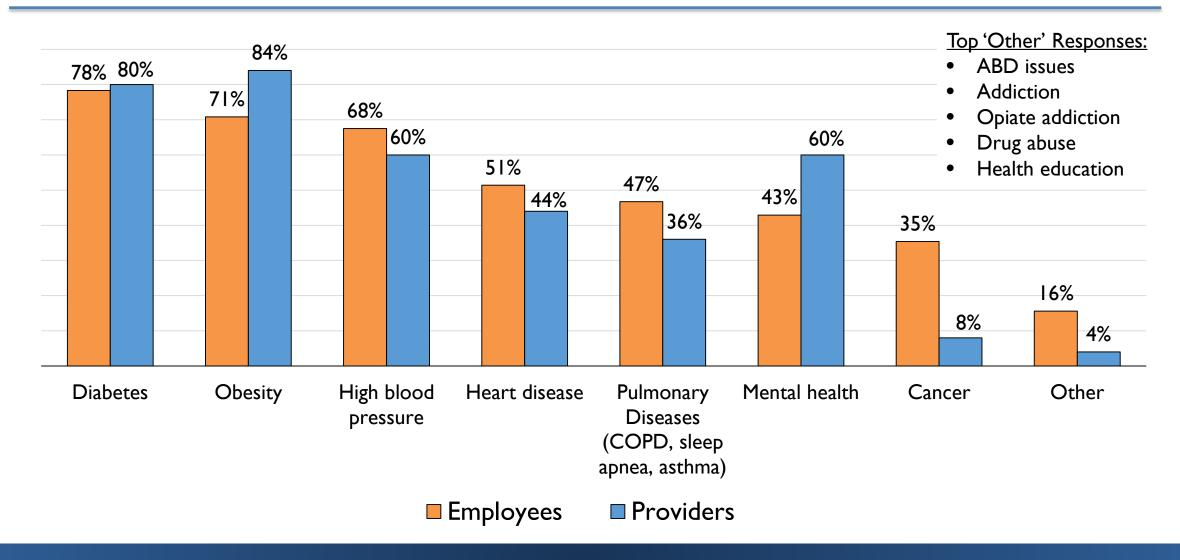






# What are the most prevalent chronic diseases in your community?

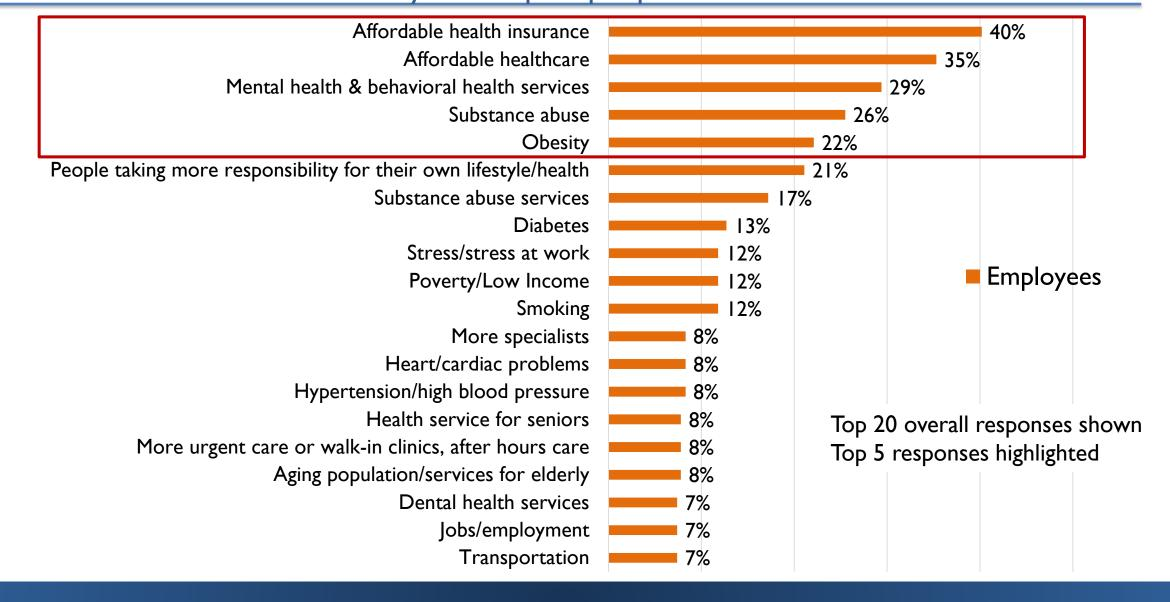






## (Employees) What are the top 3 issues that need to be addressed in your community that impact people's health?

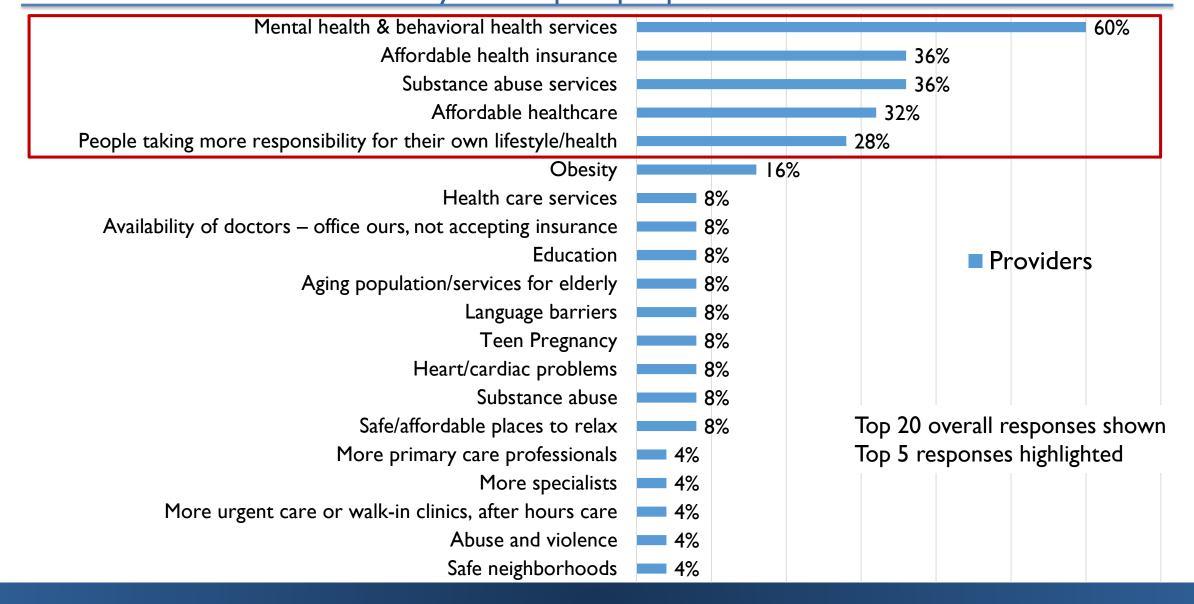






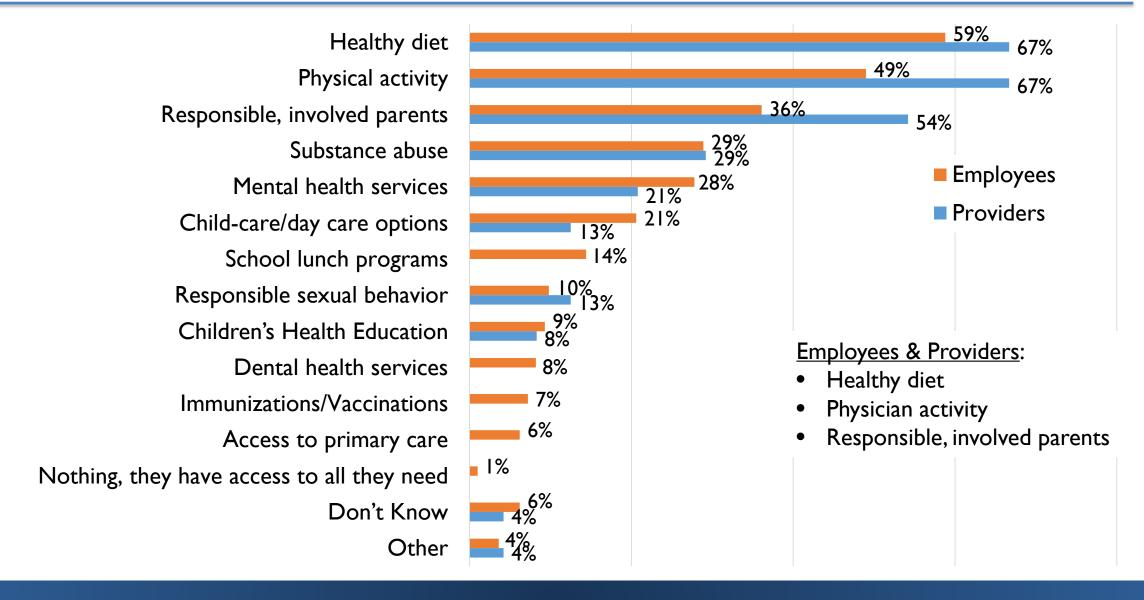
## (Providers) What are the top 3 issues that need to be addressed in your community that impact people's health?







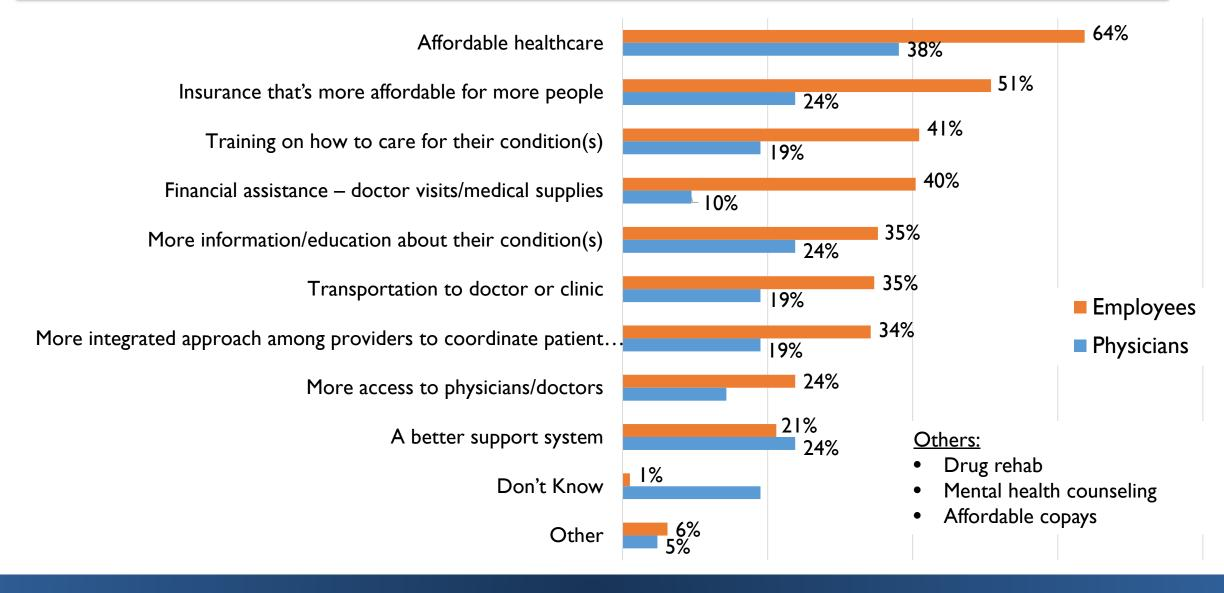






## What, if anything, do you think the people in the county need in order to manage their health more effectively?









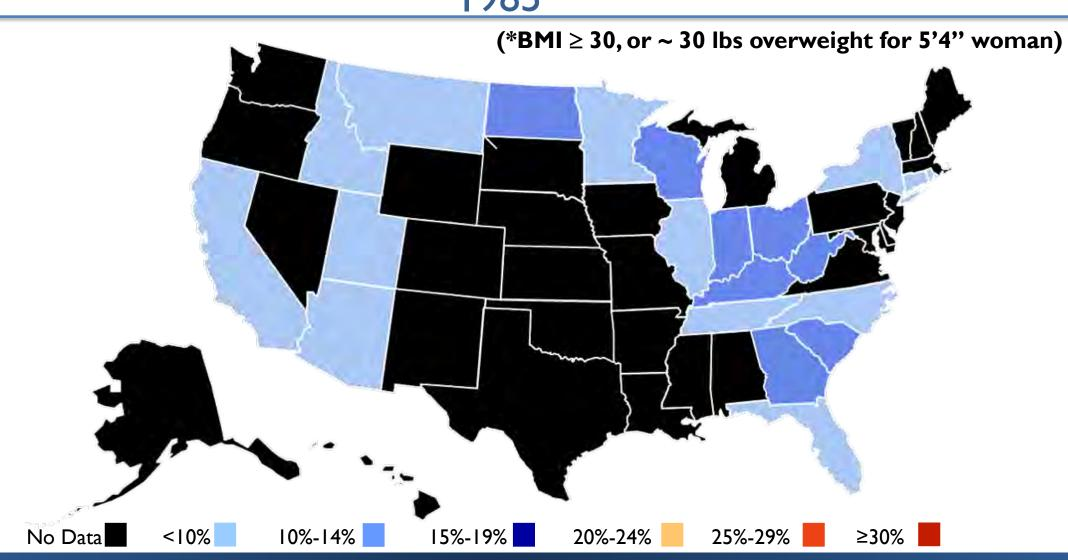


### Health of the Community

Fauquier and Rappahannock Counties CHNA

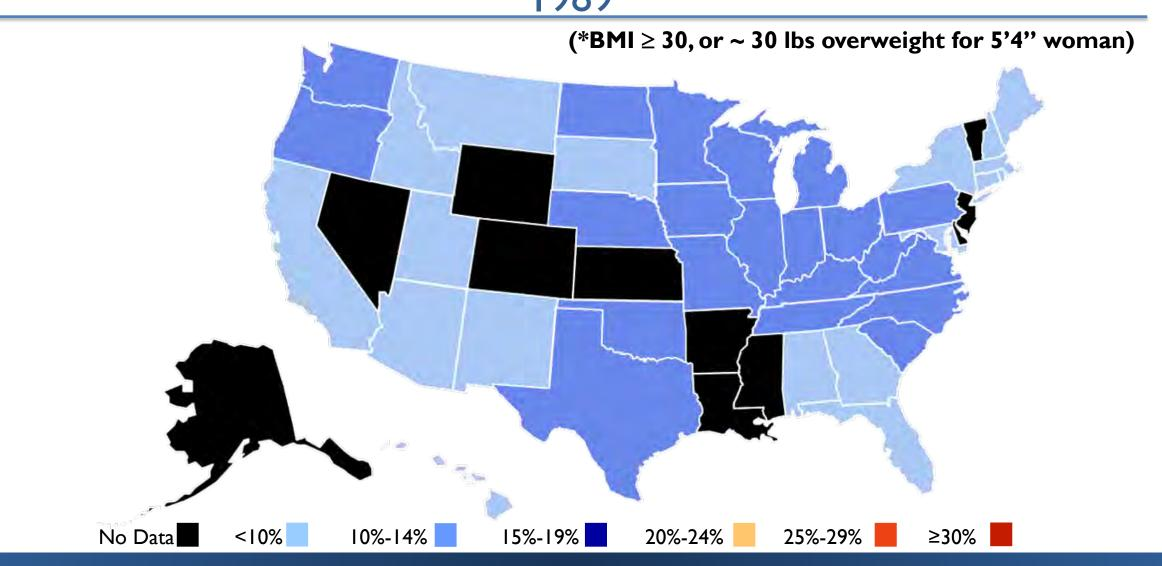






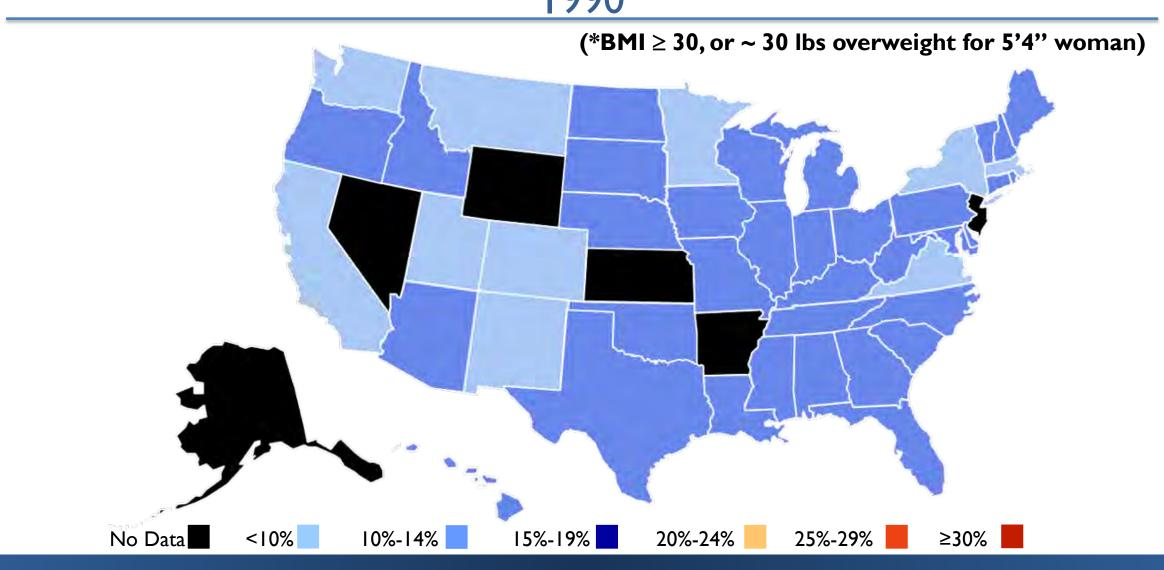








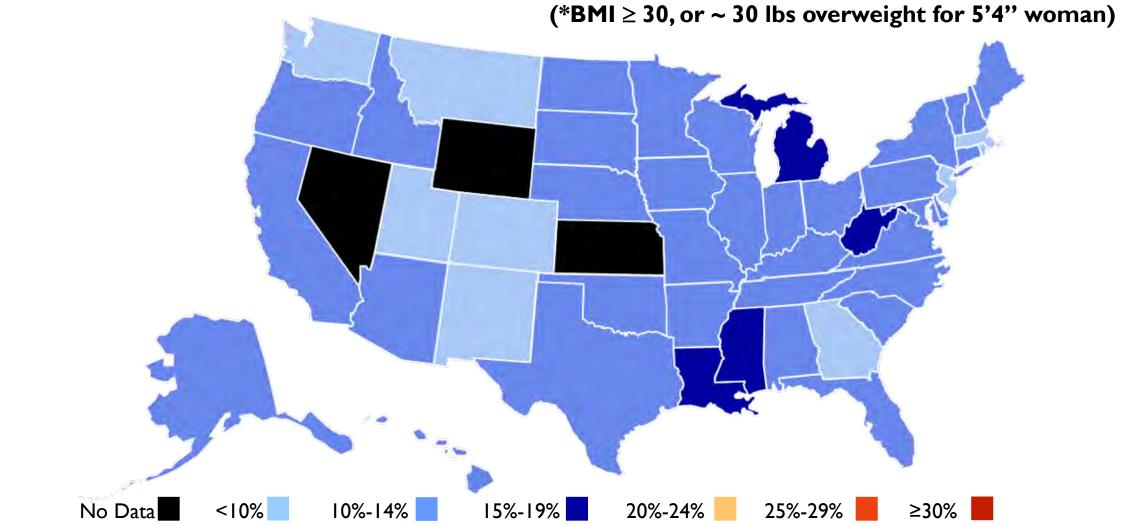






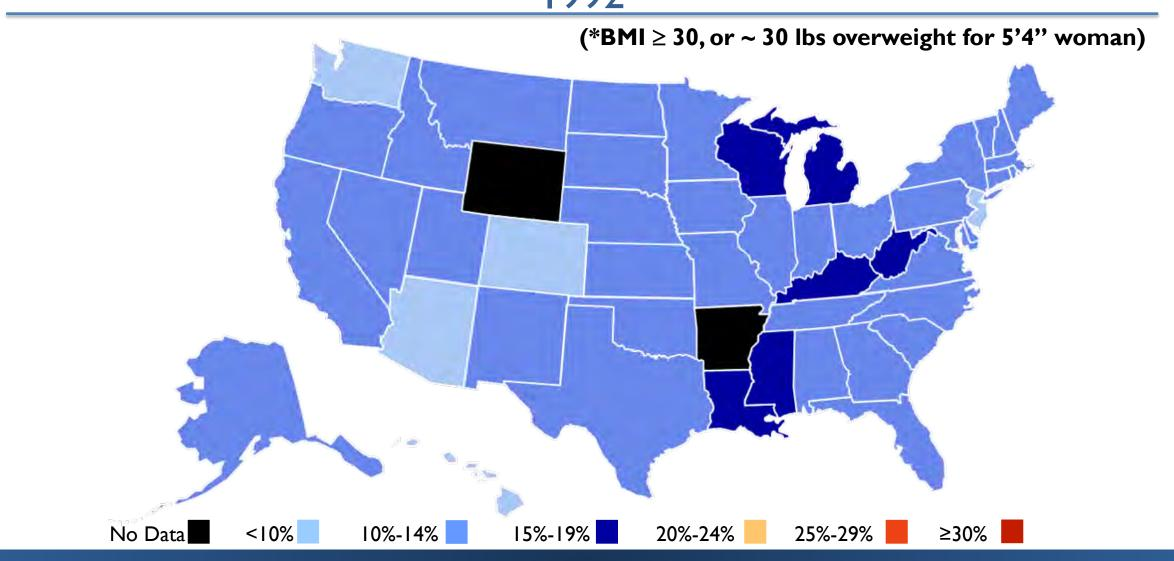






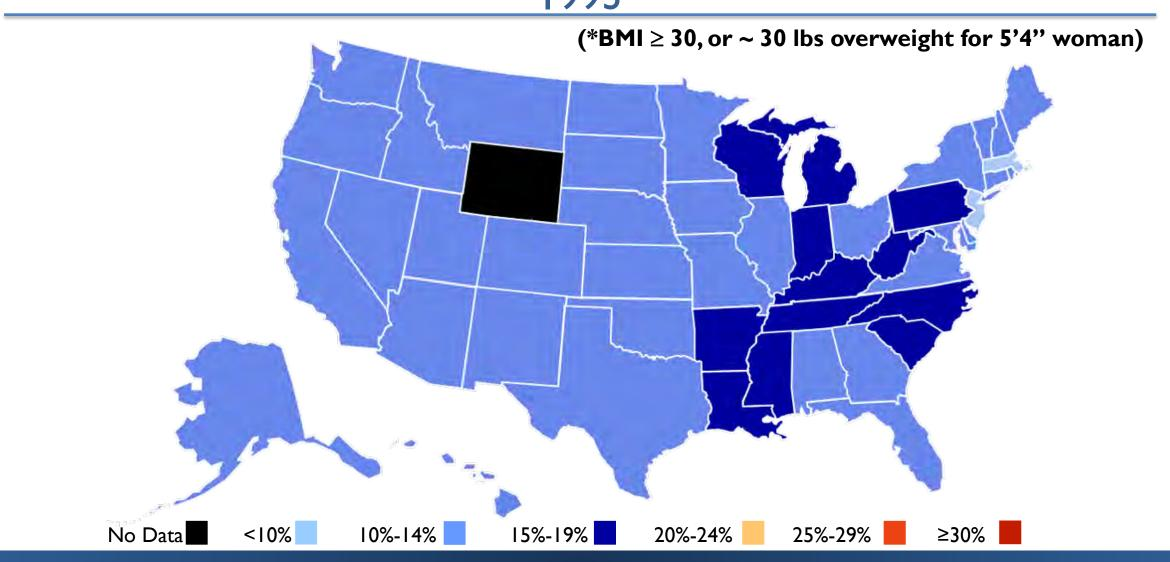






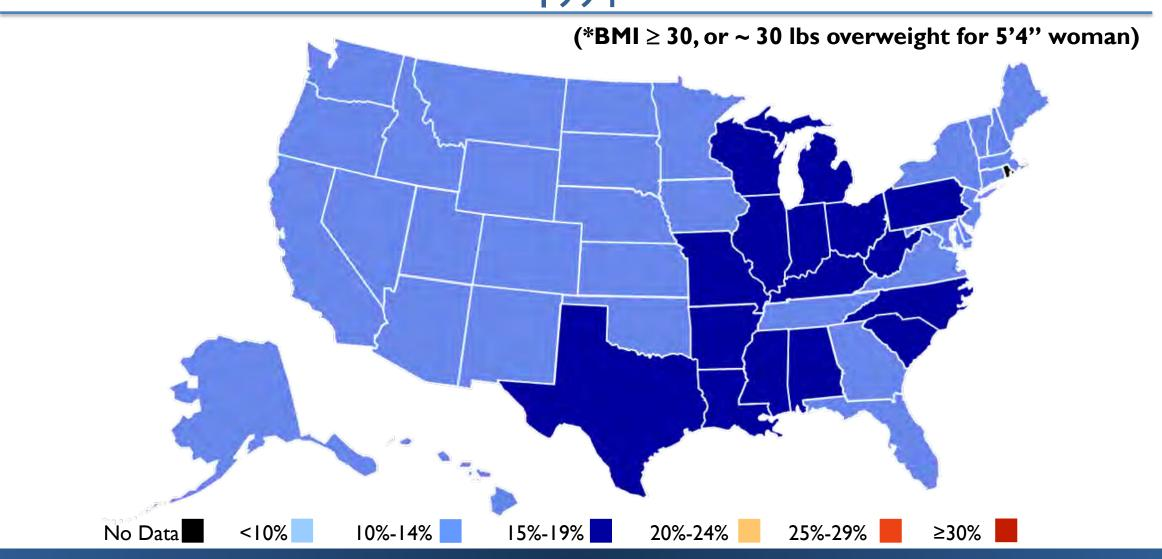








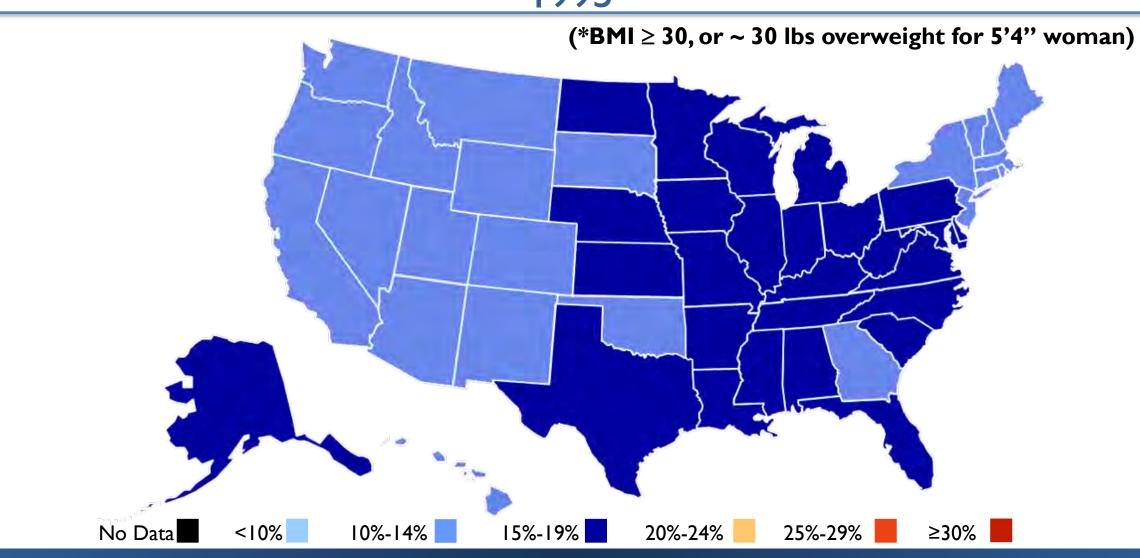








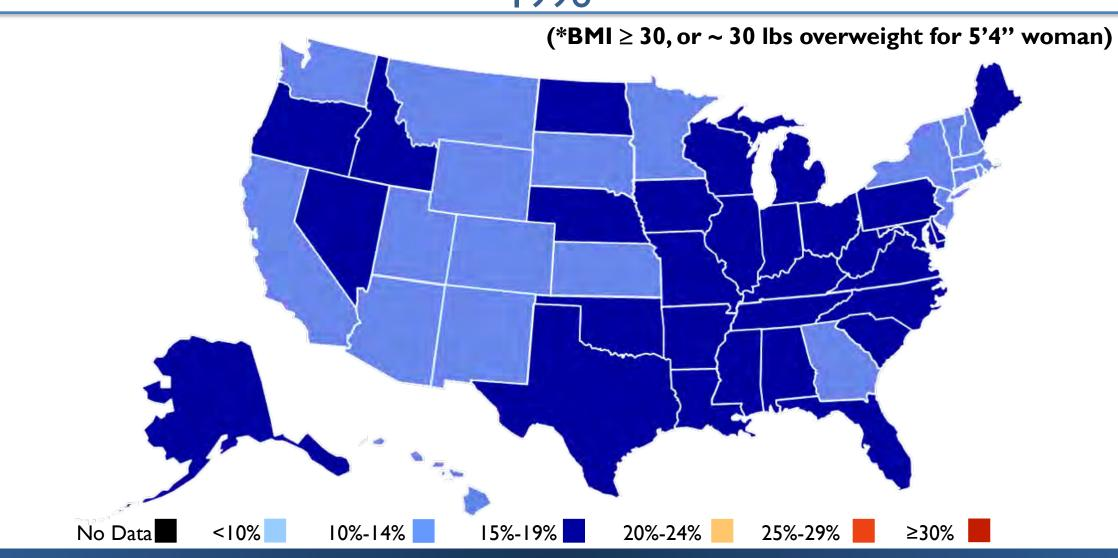








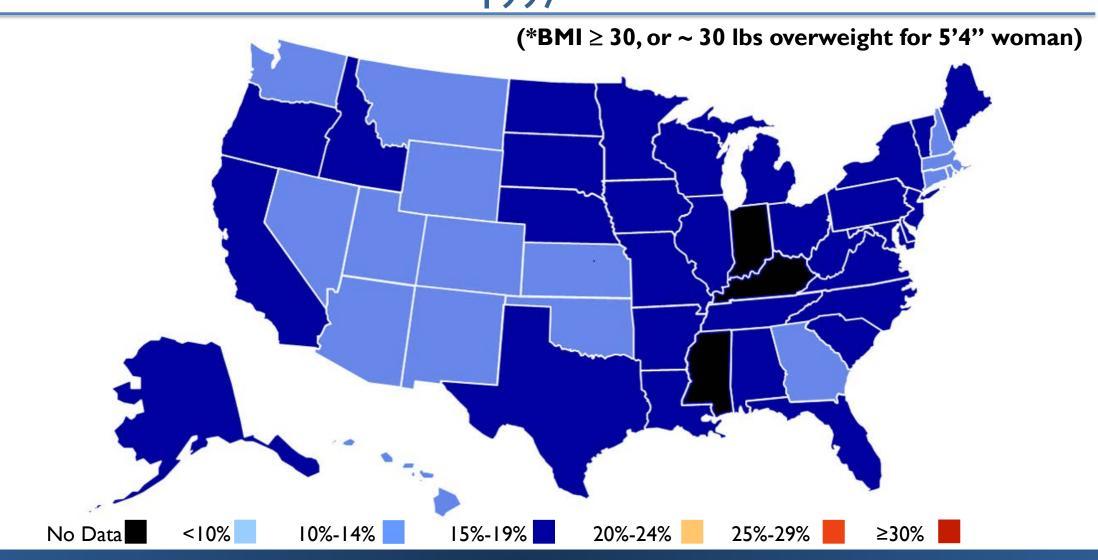








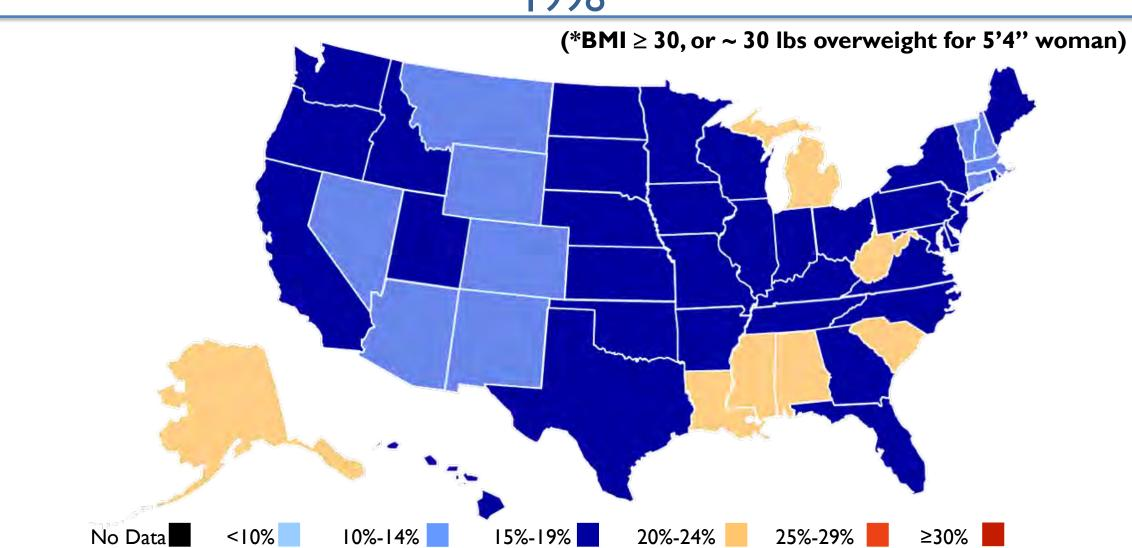










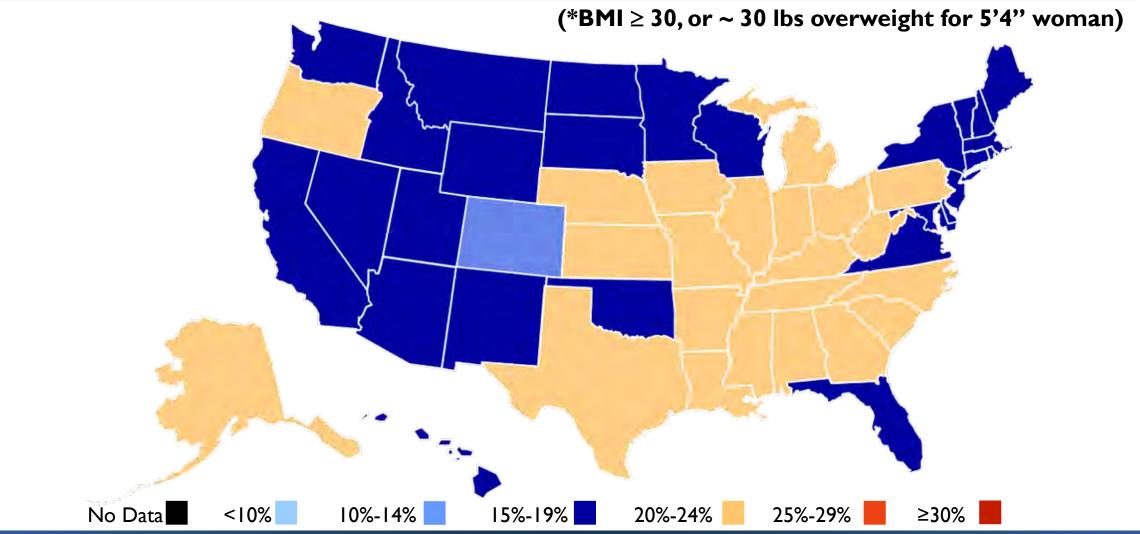








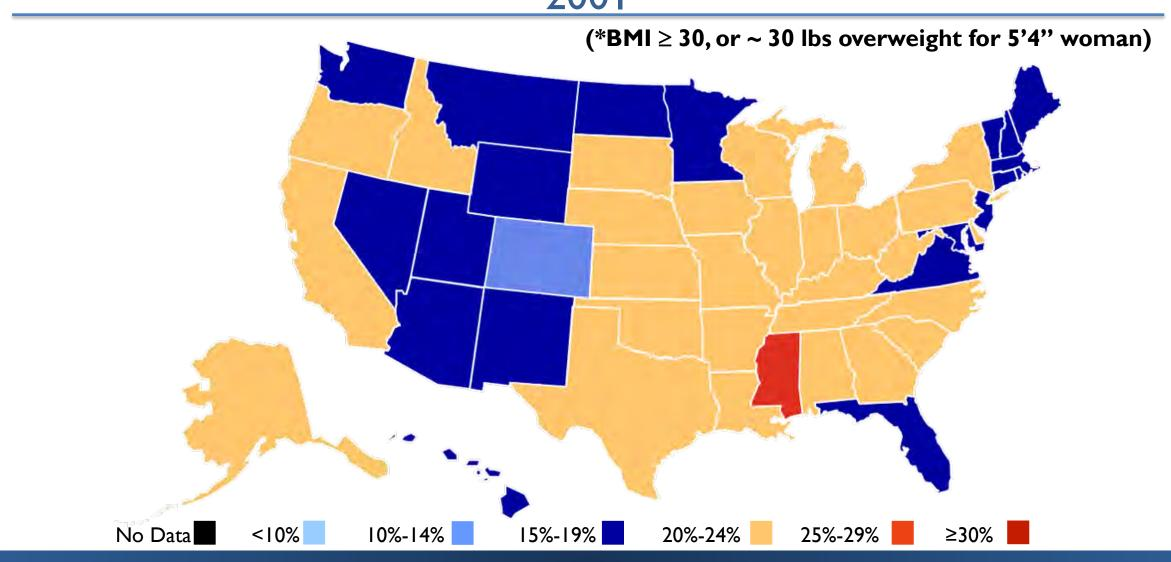










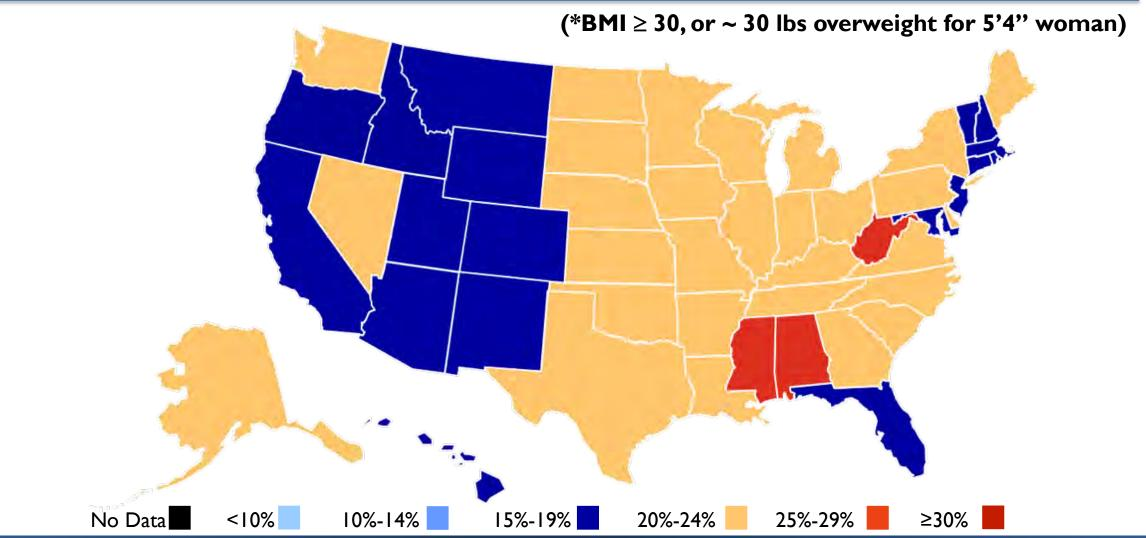








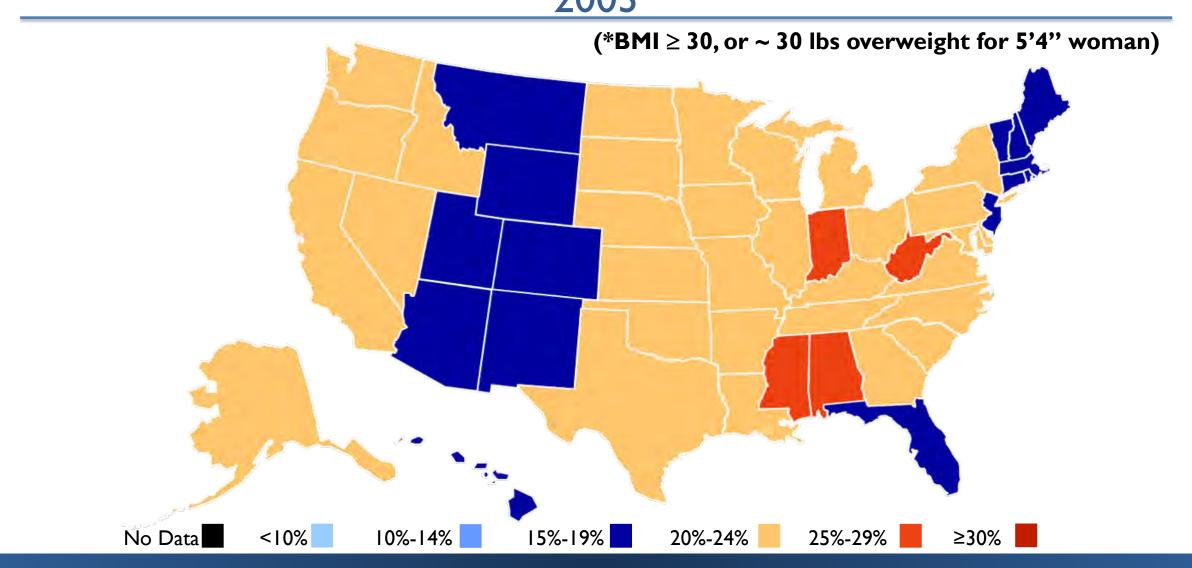








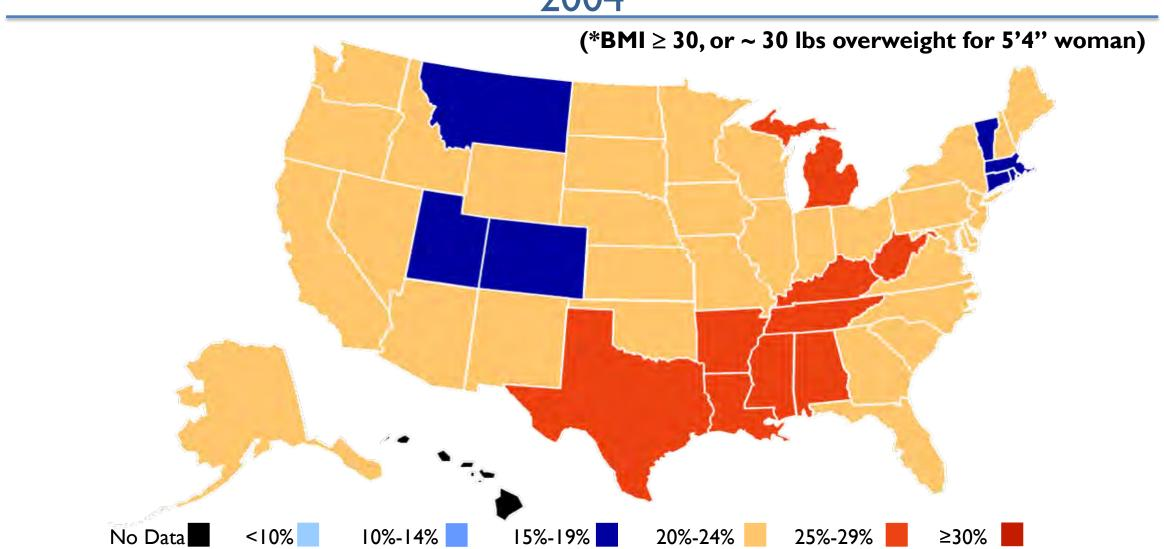








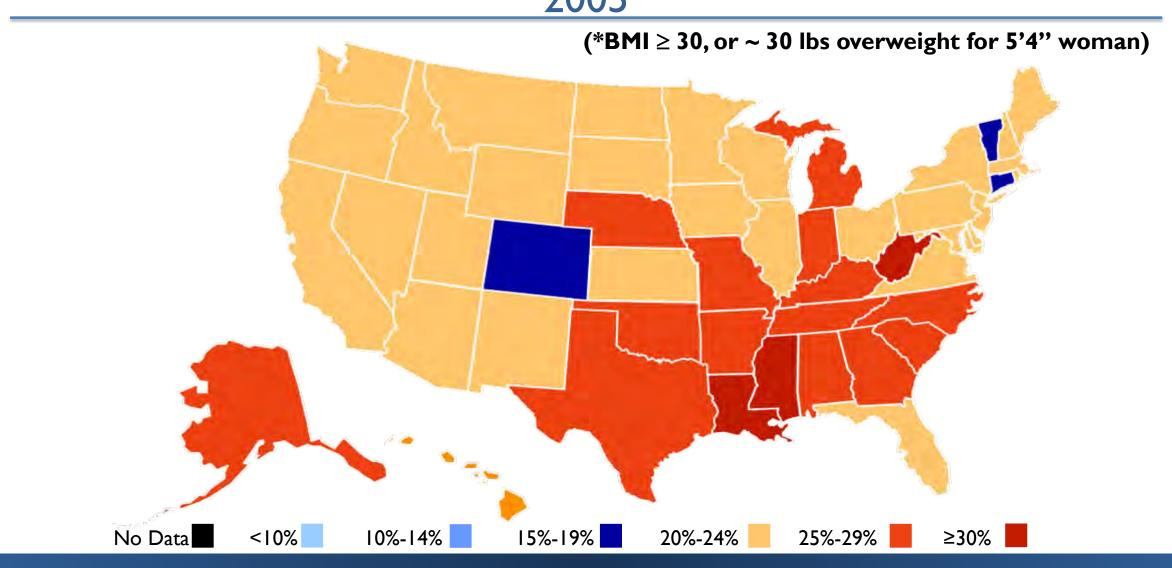










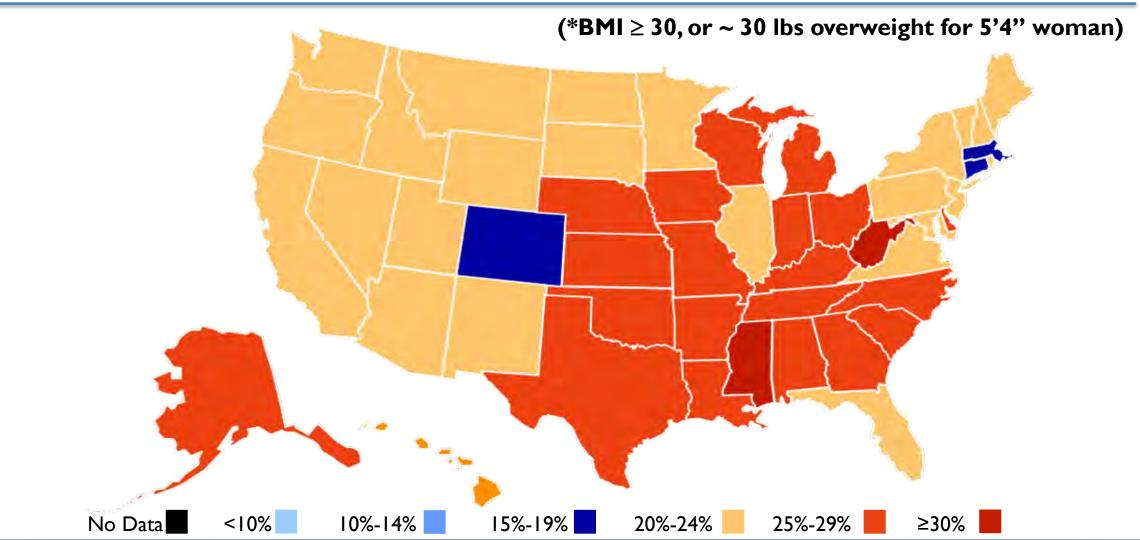










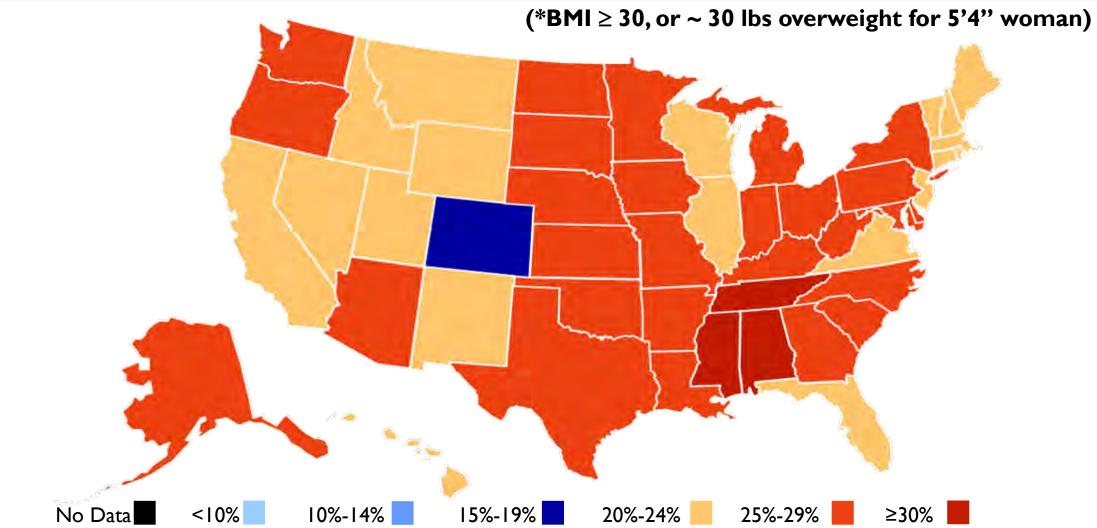








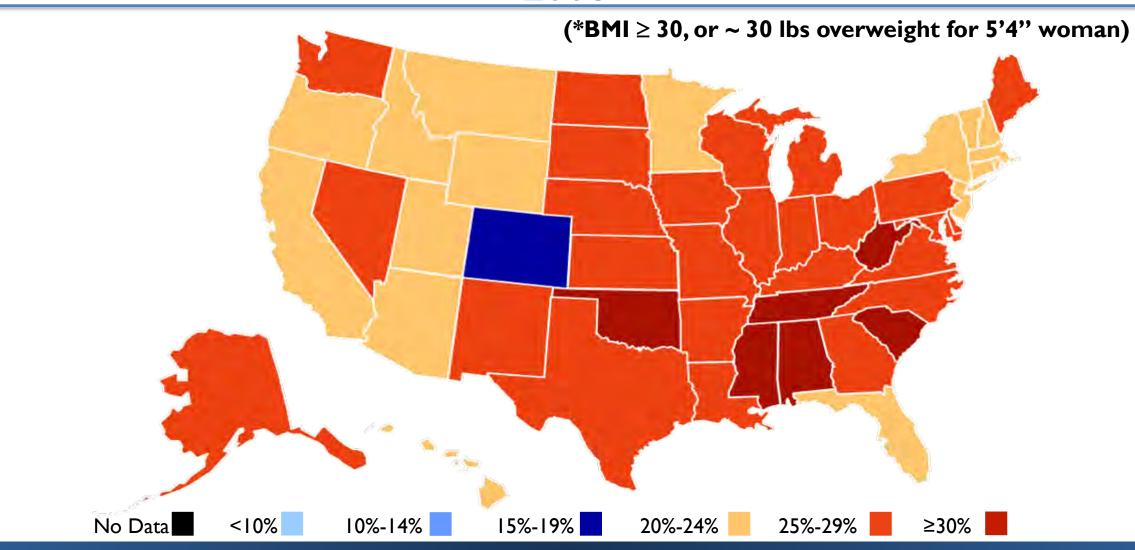








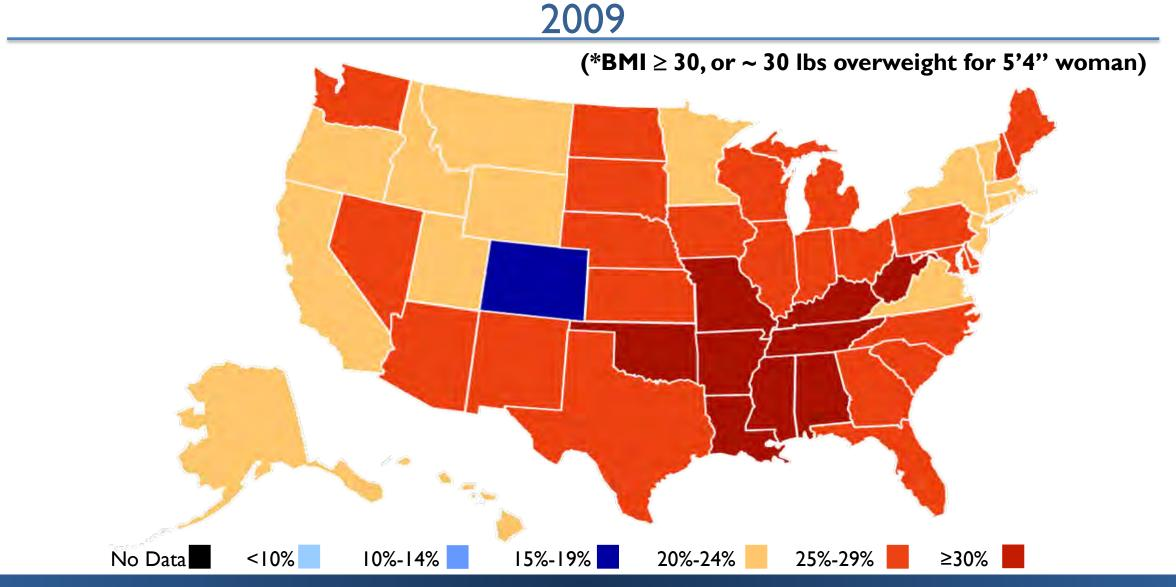








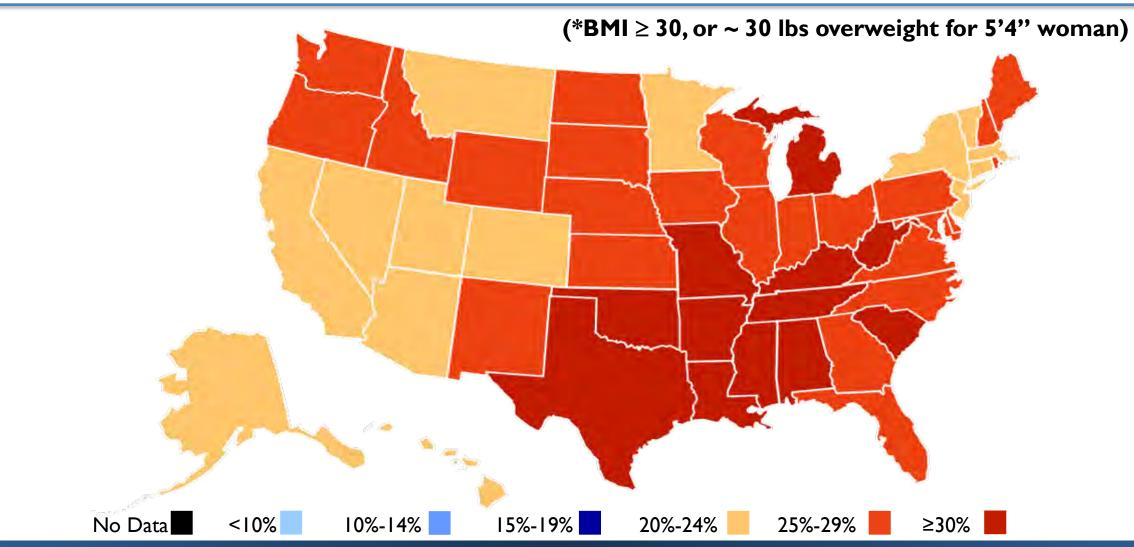






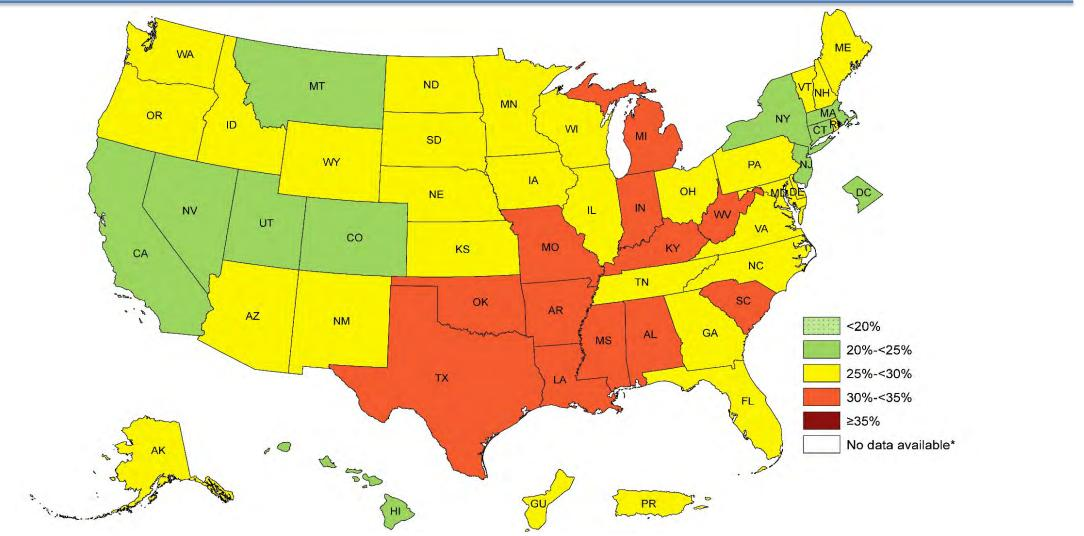








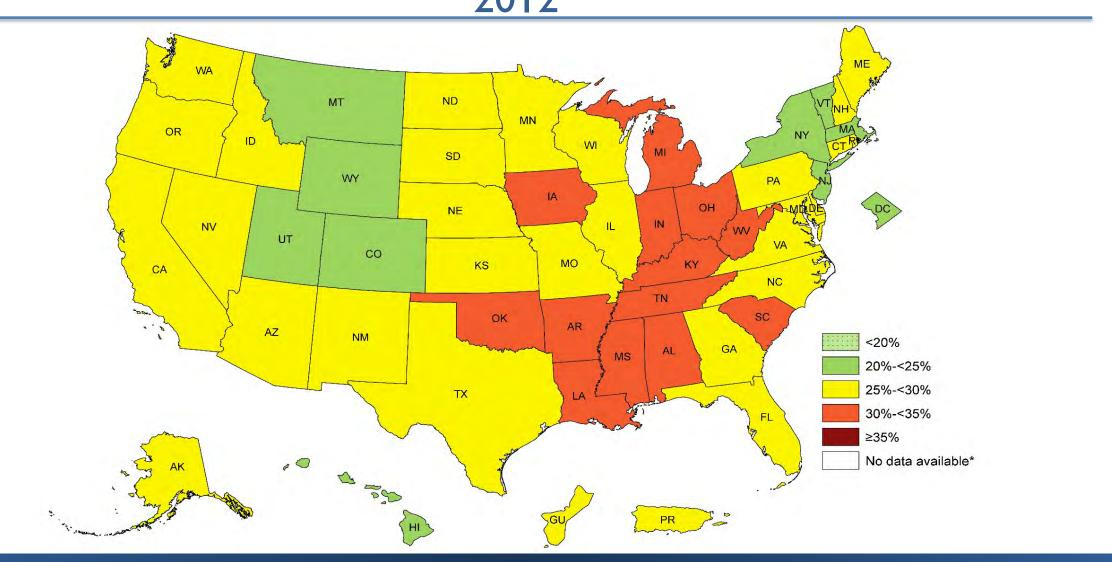






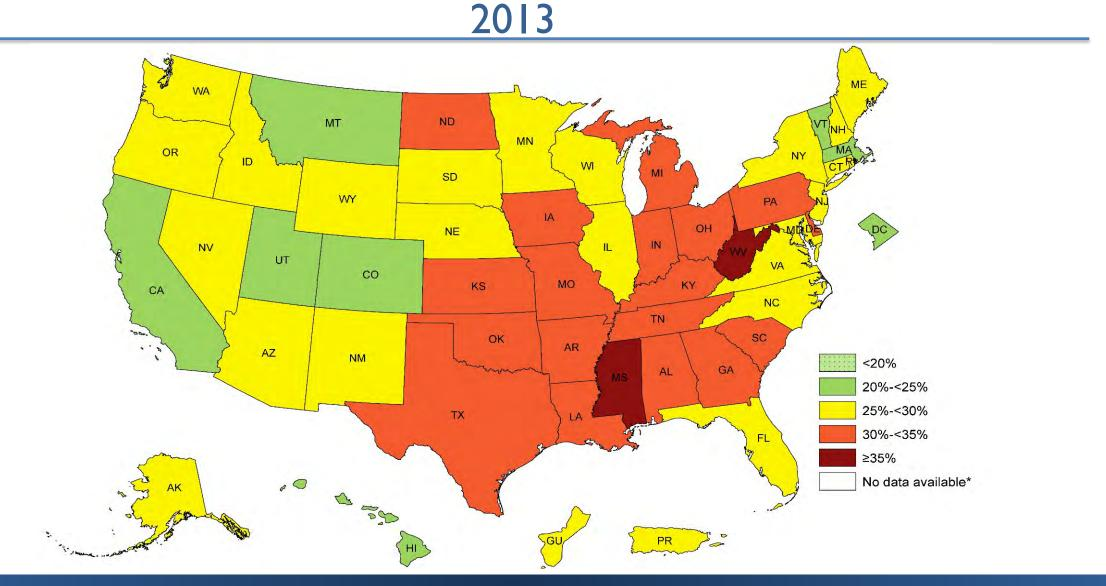








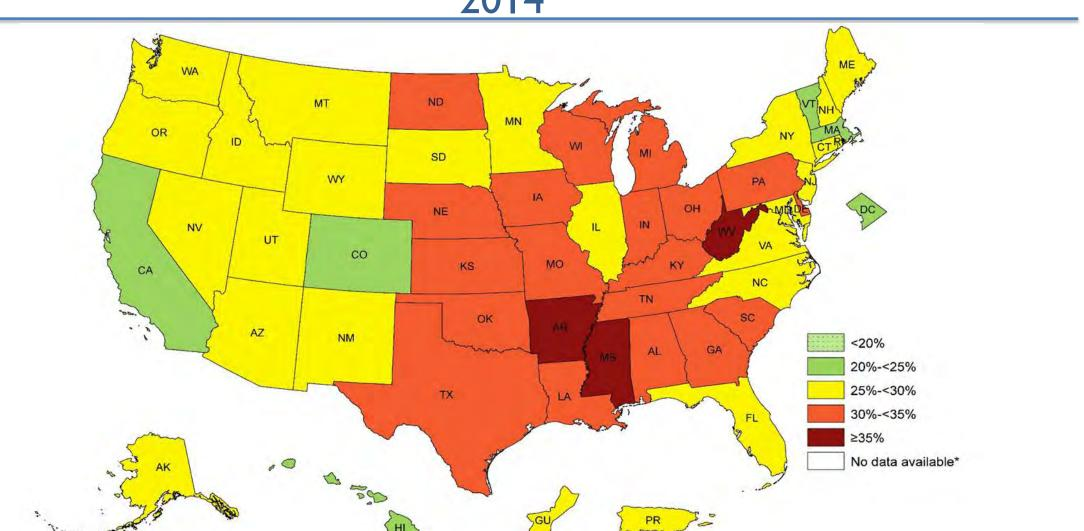








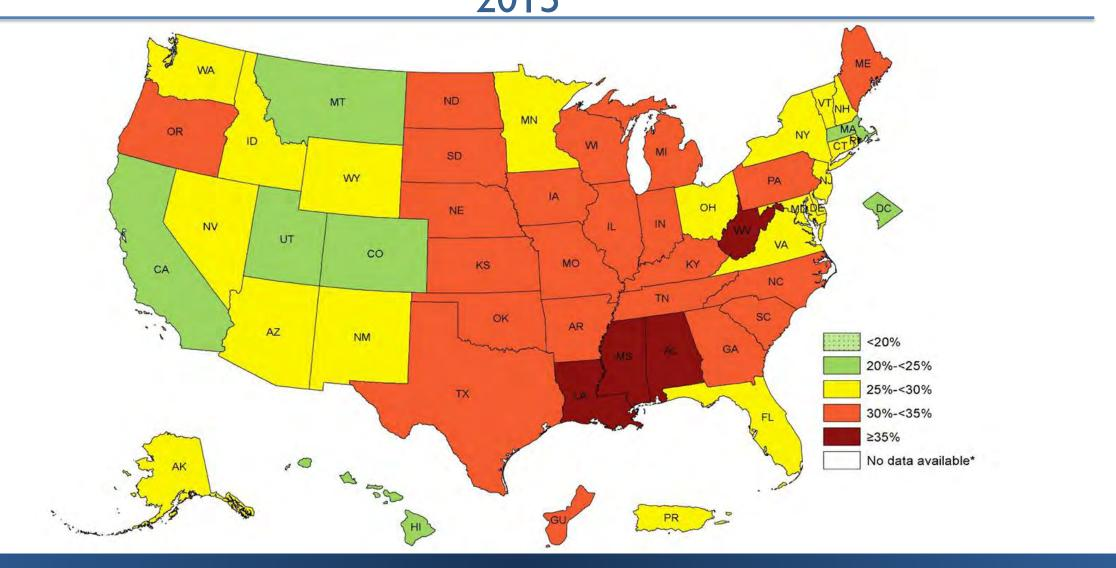










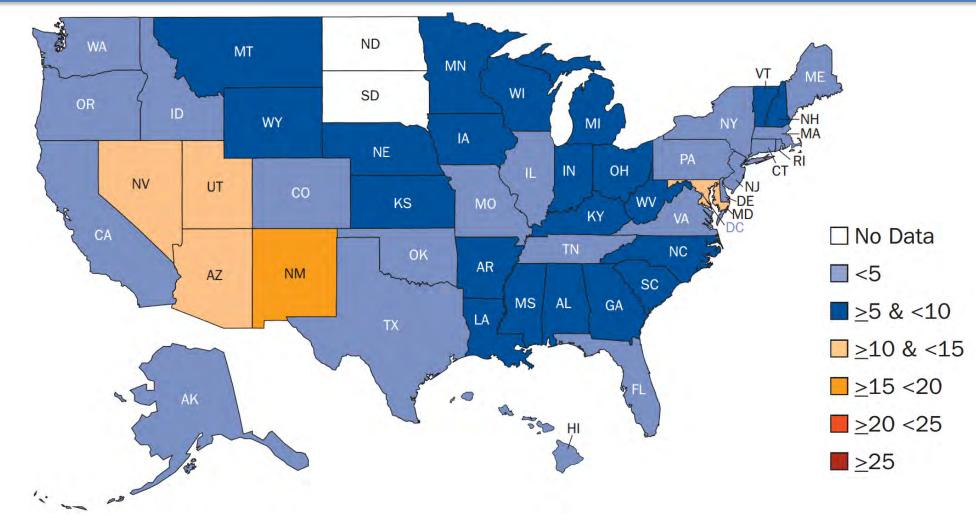








(per 100,000 people)

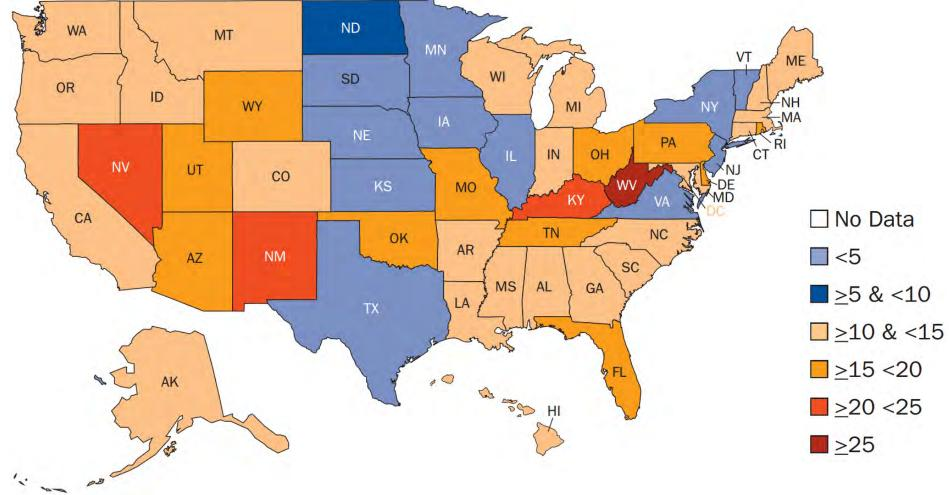








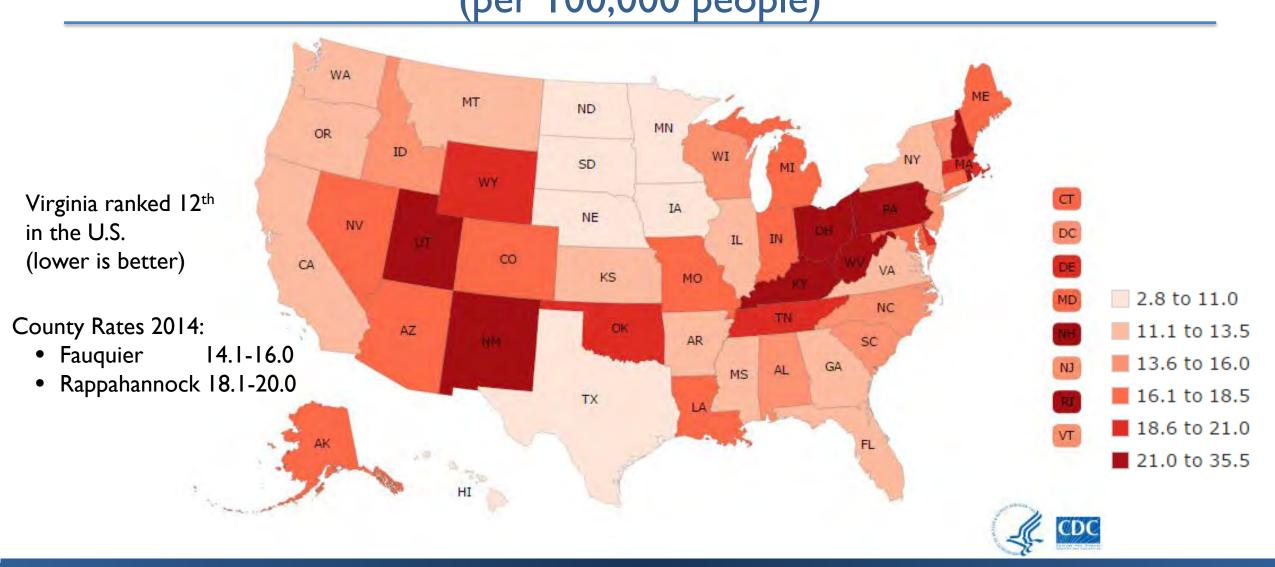
(per 100,000 people)







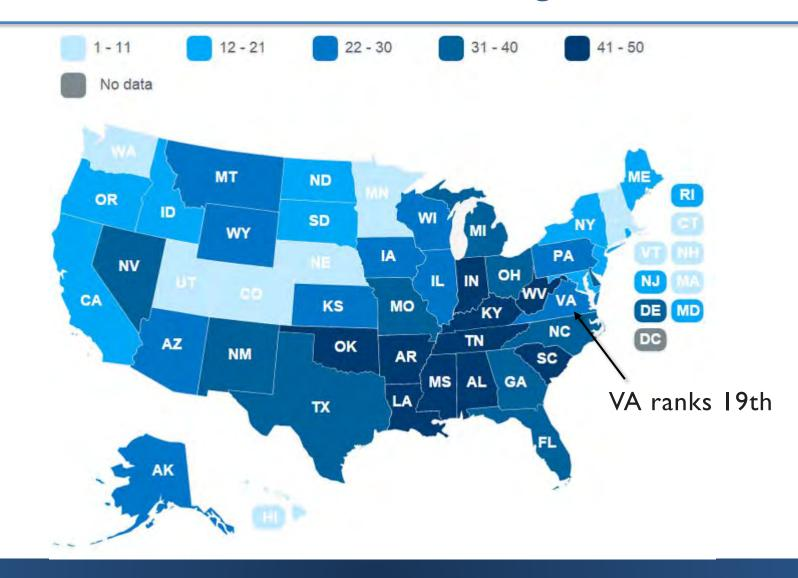








#### Overall State Rankings







### Virginia State Health Rankings – 19<sup>th</sup>

#### Strengths

- Low incidence of infectious disease
- Low percentage of children in poverty
- Low violent crime rate

#### • **Challenges**

- Large disparity in health status by education level
- High prevalence of smoking
- Low per capita public health funding

#### • Highlights

- In the past year, drug deaths increased 13% from 8.4 to 9.5 per 100,000 population.
- In the past 2 years, smoking increased 3% from 19.0% to 19.5% of adults.
- In the past 10 years, preventable hospitalizations decreased 34% from 74.0 to 49.0 per 1,000 Medicare beneficiaries.
- In the past 20 years, cancer deaths decreased 11% from 212.8 to 189.2 per 100,000 population.
- Since 1990, cardiovascular deaths decreased 42% from 413.2 to 239.1 per 100,000 population.

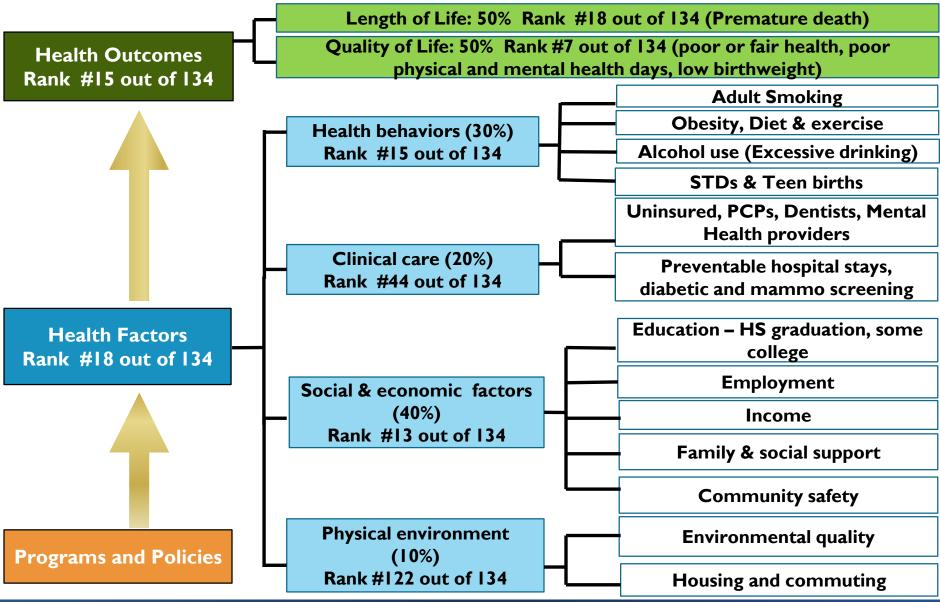
#### Select Rankings

- 3 Violent crime rate
- 7 Drug deaths
- 8 Children in poverty
- 4 Infectious disease
- 5 Preventable hospitalizations
- 20 Smoking
- 23 Cancer deaths
- 25 Cardiovascular deaths
- 29 Disparity in health status
- 30 Public health funding



### Fauquier County, VA Health Rankings



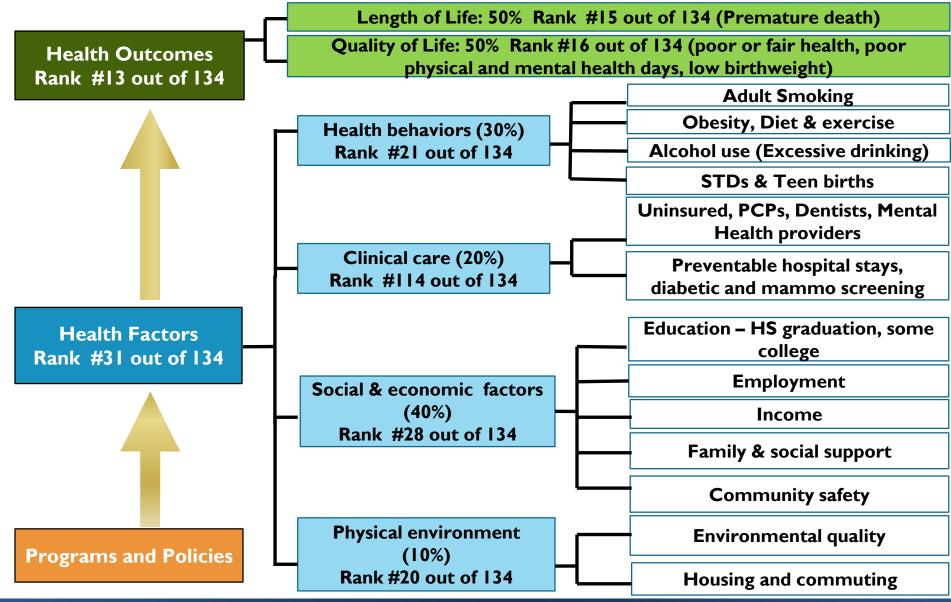


VA county rankings based on 134 counties.



#### Rappahannock County, VA Health Rankings

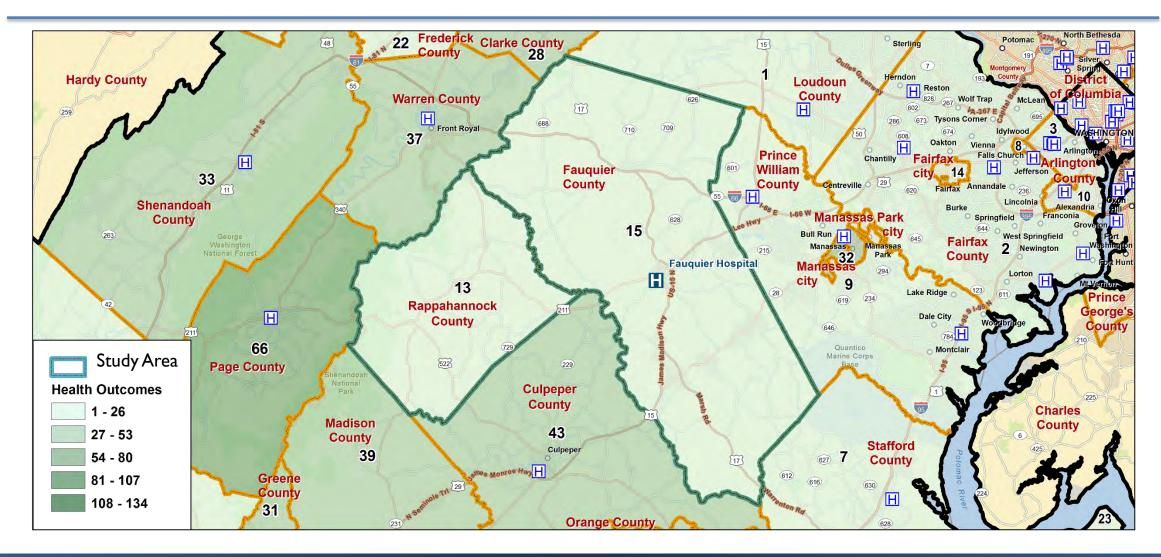








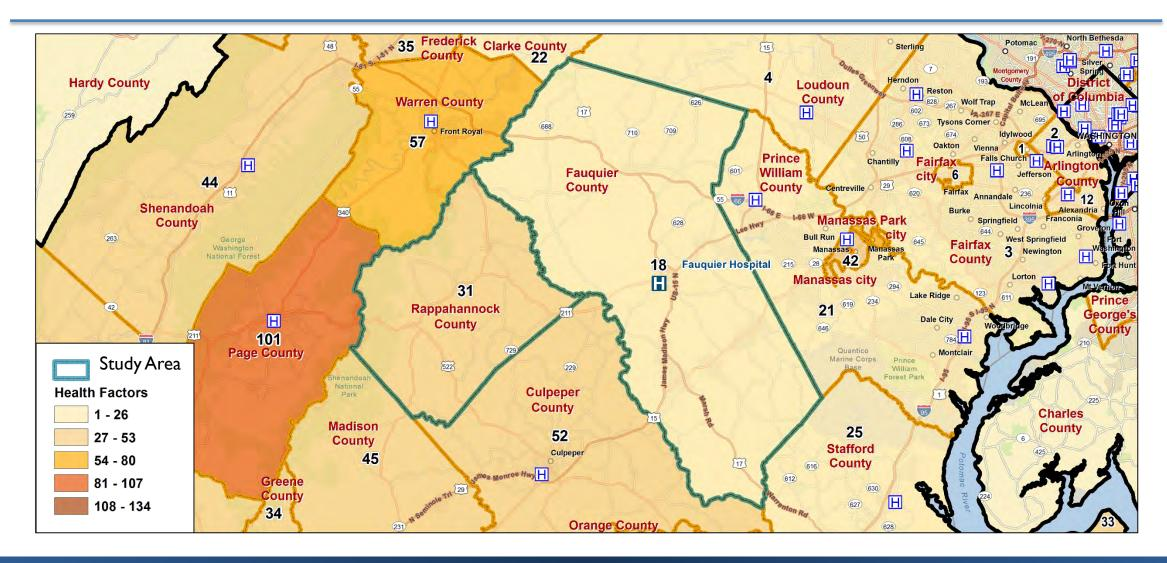
### Health Outcome Rankings - Virginia







# Health Factors Rankings - Virginia





# Contiguous Counties Health Rankings & Measures



	Fauquier	Rappahannock	Culpeper	Prince William	Clarke	Stafford	Warren
Overall Rank	16	22	47	15	25	16	47
<b>Health Outcomes</b>	15	13	43	9	28	7	37
Length of Life	18	15	52	10	39	12	56
Quality of Life	7	16	37	12	22	5	26
<b>Health Factors</b>	18	31	52	21	22	25	57
Health Behaviors	15	21	51	10	20	32	48
Clinical Care	44	114	63	72	39	70	110
Social & Economic Factors	13	28	45	20	9	15	48
Physical Environment	122	20	131	53	128	15	71
Adult Smoking	16%	16%	18%	15%	16%	16%	18%
Adult Obesity	26%	26%	30%	25%	28%	33%	28%
Physical Inactivity	24%	25%	25%	18%	23%	22%	20%
Diabetes	9%	11%	9%	8%	9%	8%	9%
Uninsured	12%	19%	16%	15%	12%	10%	16%
Pop per Primary Care Physicians	1:1,977	I : 2,493	I : 2,205	I : 2,345	I : 2,050	1:3,336	l : I,759
<b>Alcohol Impaired Driving Deaths</b>	26%	40%	15%	22%	44%	29%	29%
Excessive Drinking %	17%	16%	17%	18%	18%	18%	18%

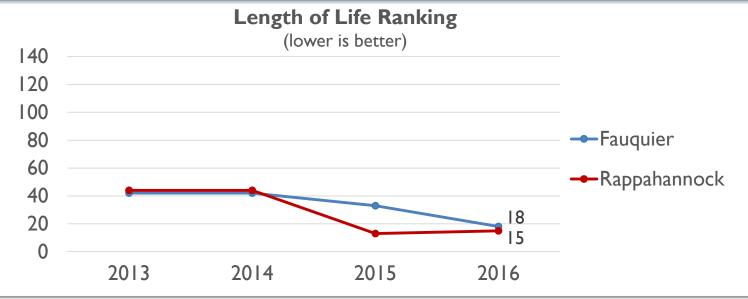
Ranks out of 134 counties

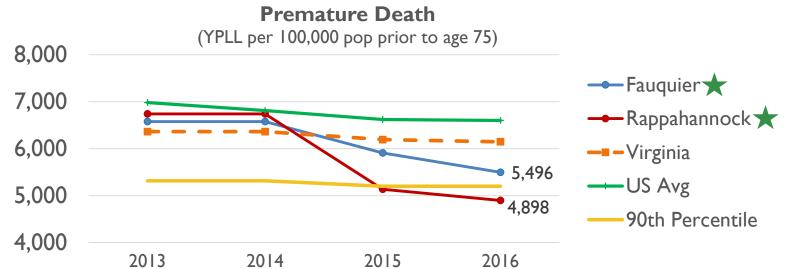
Red = Concern



# Length of Life Rank











# Leading Causes of Death per 100,000 Population

Cause of Death	Fauquier County	Rappahannock County 2013	Virginia	<b>US</b> 2014
Heart Disease	141.1	140.8	155.9	169.8
Cancer	123.3	173.9	161.3	163.2
<b>Chronic Lower Respiratory Disease</b>	53.3	42.1	37.2	<b>42.</b> I
Accidents	40.4	2.0	33.0	39.4
Stroke	46.8	31.0	38.5	36.2
Alzheimer's Disease	29.4	19.7	19.6	23.5
Diabetes	11.7	9.9	18.3	21.2
Influenza and Pneumonia	17.2	8.6	16.8	15.9
Suicide	20.6	0.0	12.2	12.6
Liver Disease	11.6	0.0	8.9	10.2

Rates Per 100,000

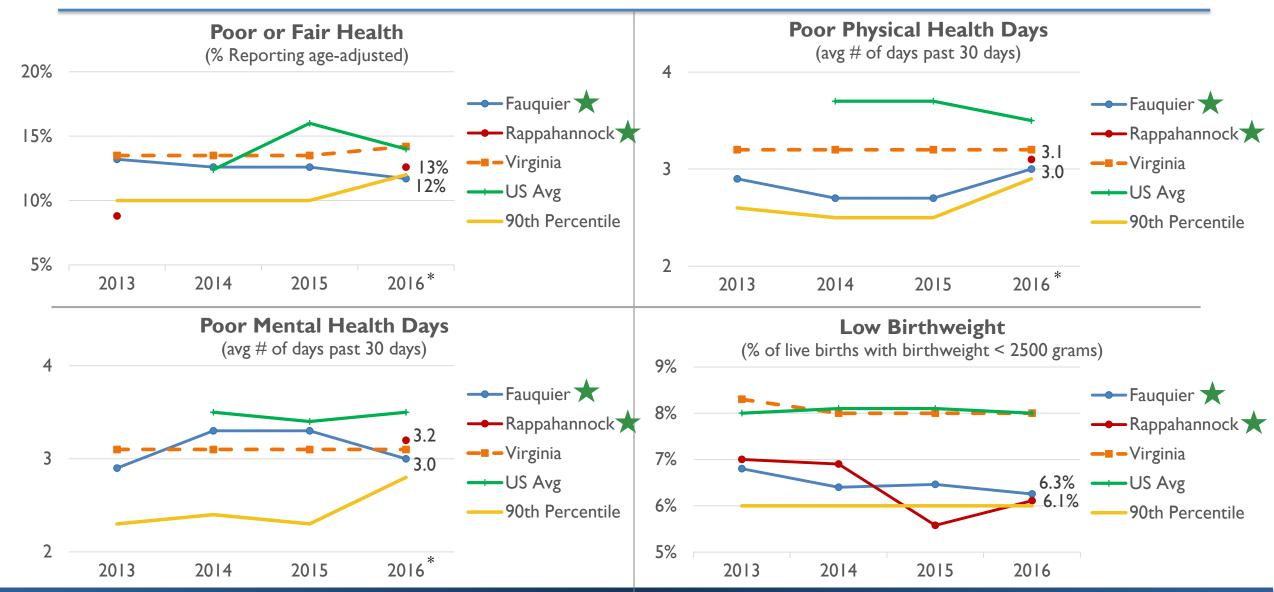
\*\* indicates numerator too small for rate calculation Age Adjustment Uses 2000 Standard Population





# Quality of Life Rank

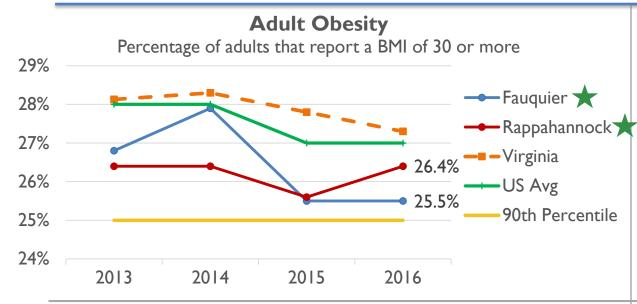


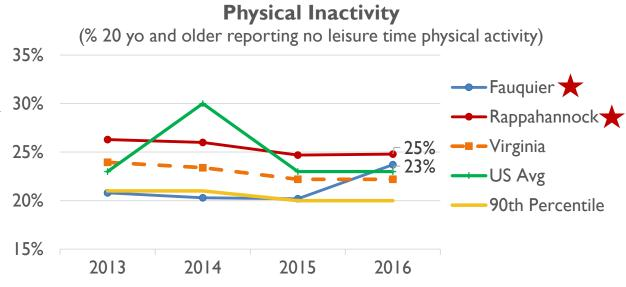


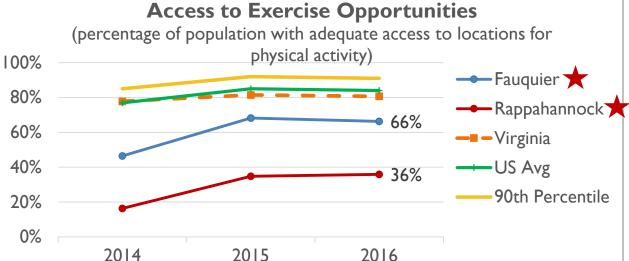


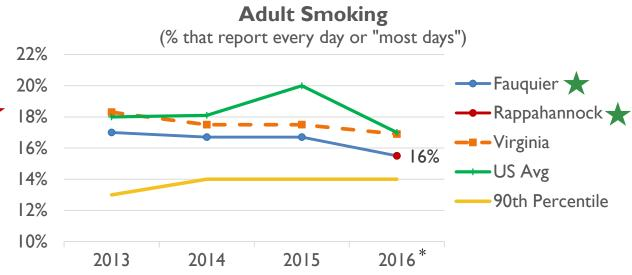
#### Health Behaviors







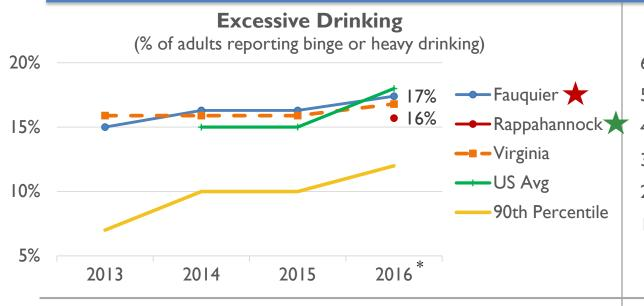


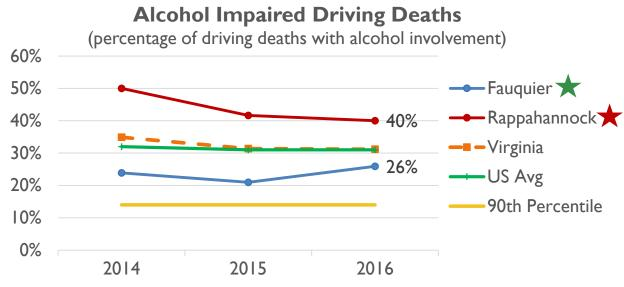


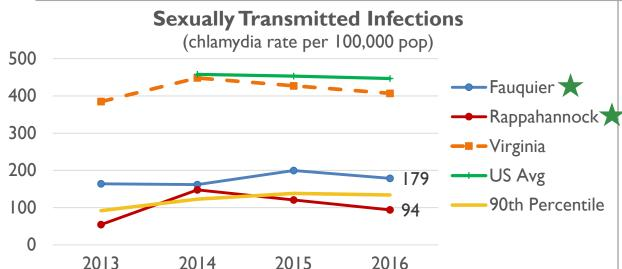


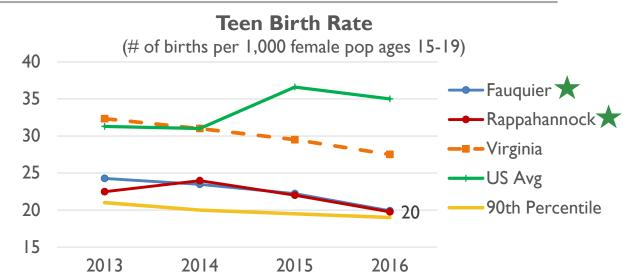
#### Health Behaviors







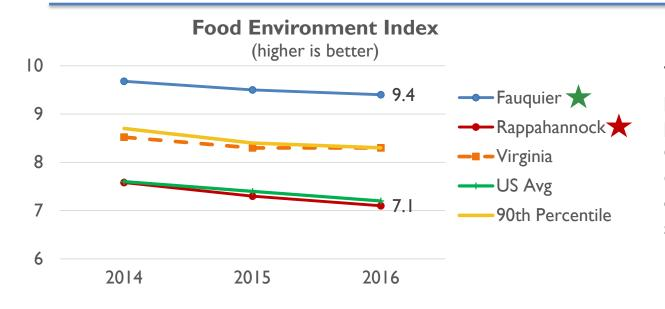




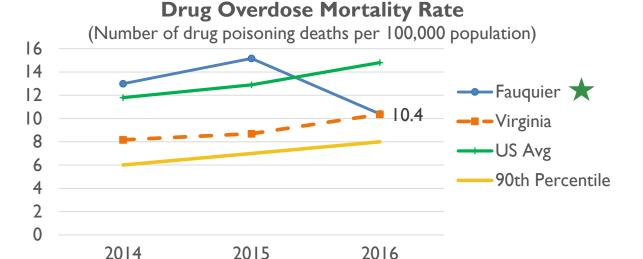


#### Health Behaviors





The food environment index is a comprised of % of the population with limited access to healthy foods and % of the population with food insecurity. Limited access to foods estimates the % of the population who are low income and do not live close to a grocery store. Food insecurity is the % of the population who did not have access to a reliable source of food during the past year.

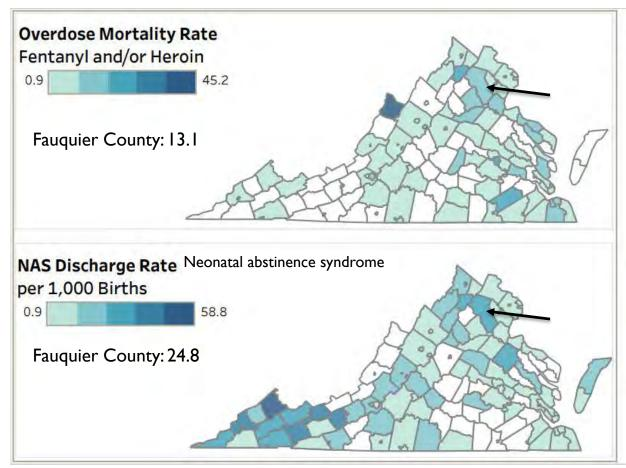


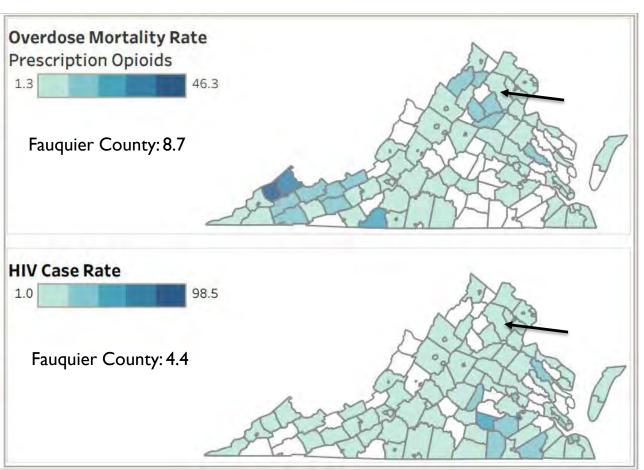
Source(s): Stratasan (2016); County Health Rankings (2016)



#### Virginia Opioid Addiction Indicators (2015)







Not enough data for Rappahannock County

Note: Data sources included in this dashboard vary in availability by year. An "N/A" indicates a data source is currently not available for the selected year. Use caution when interpreting rates for localities with small populations. For questions contact VDH EPI Comments@vdh.virginia.gov

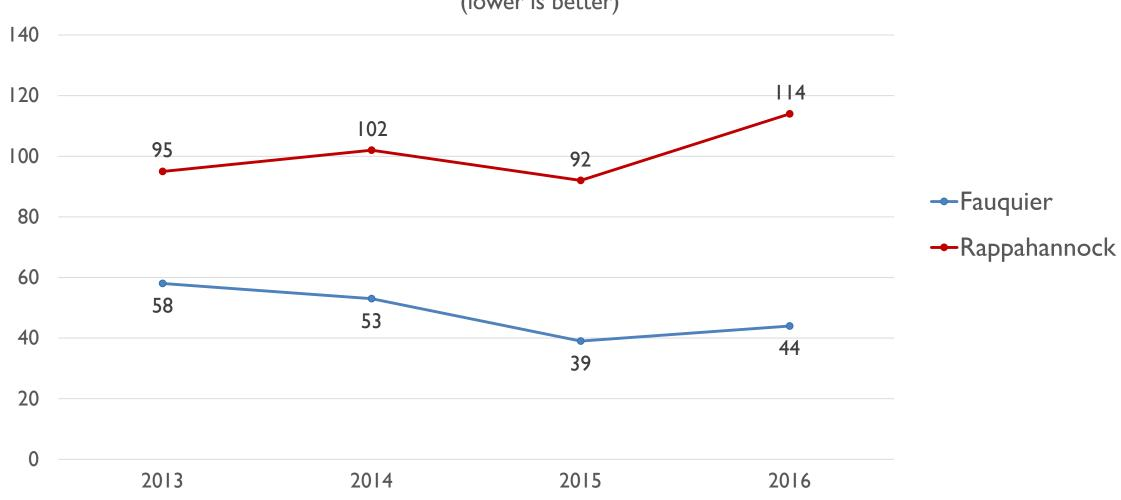


#### Clinical Care Rank





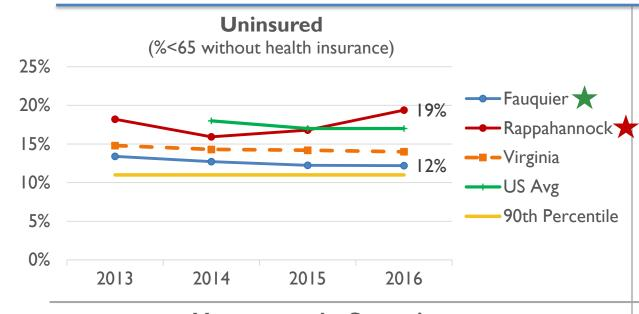
(lower is better)

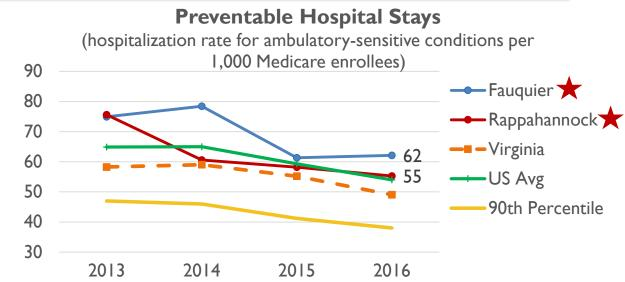




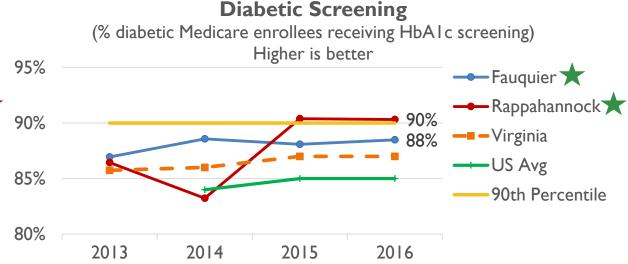
#### Clinical Care







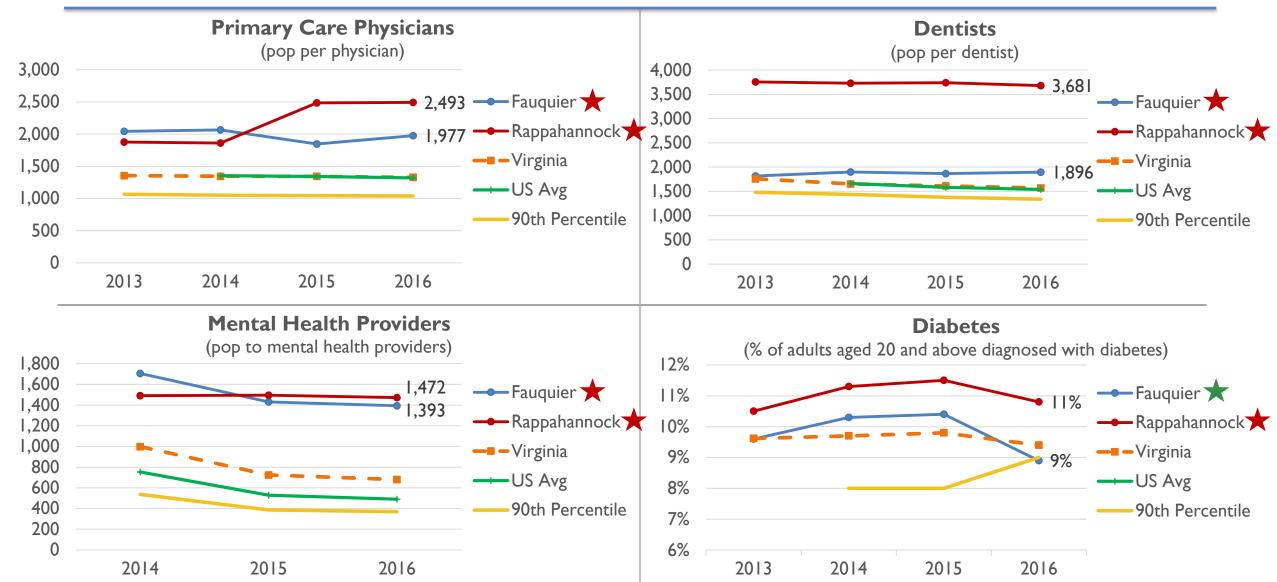
#### **Mammography Screening** (% female Medicare enrollees receiving mammo screening) Higher is better 75% --- Fauguier \* 70% Rappahannock 65% **─**Virginia 60% ──US Avg 56% 90th Percentile 55% 50% 2013 2014 2015 2016





#### Clinical Care





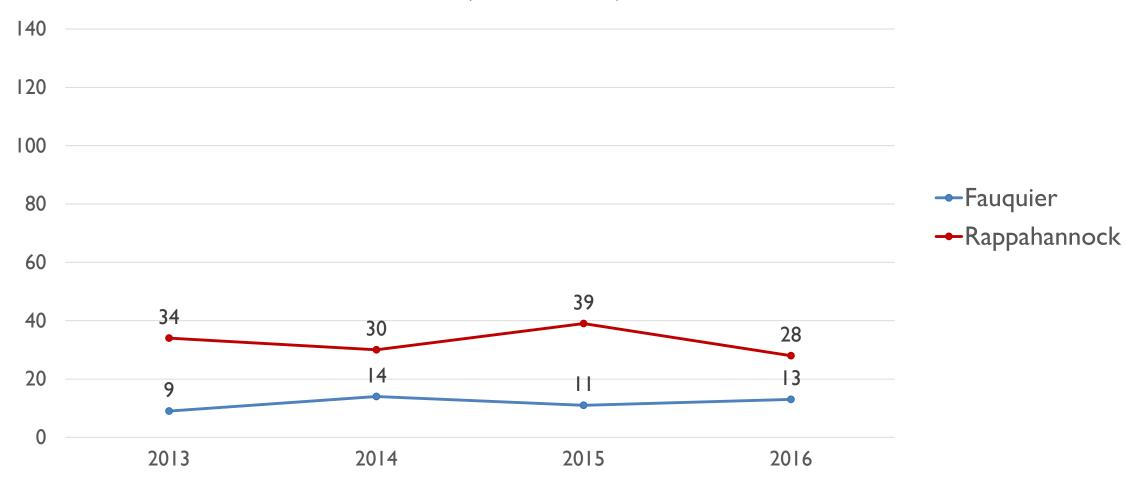


#### Social & Economic Factors Rank



#### **Social and Economic Factors Ranking**

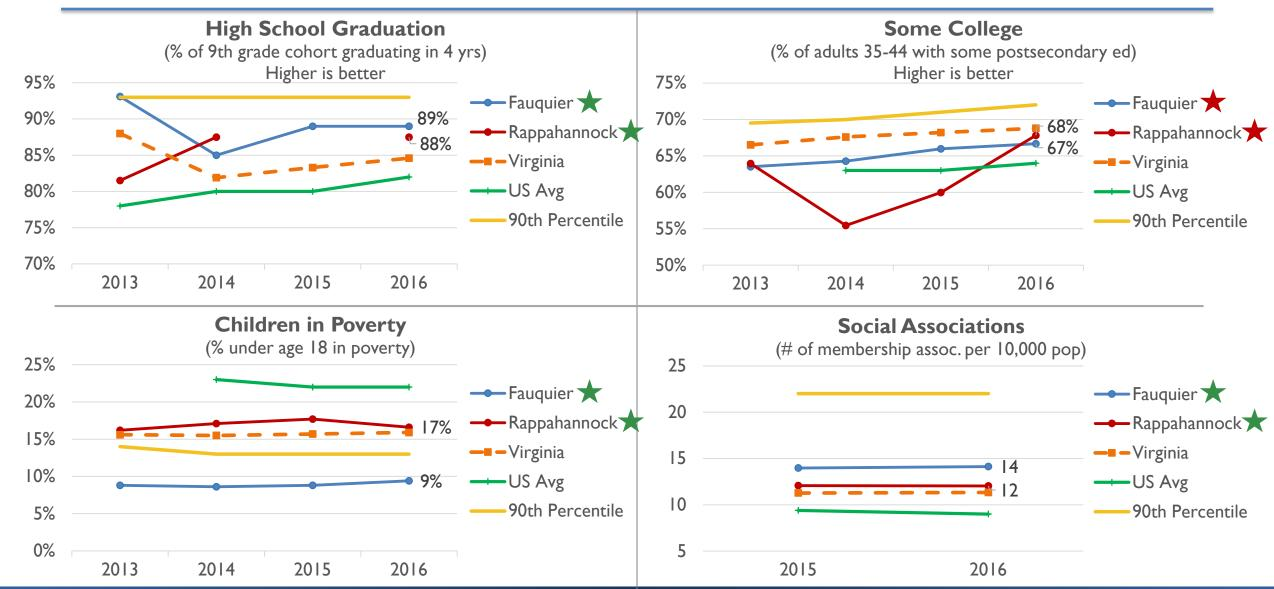
(lower is better)





#### Social & Economic Factors

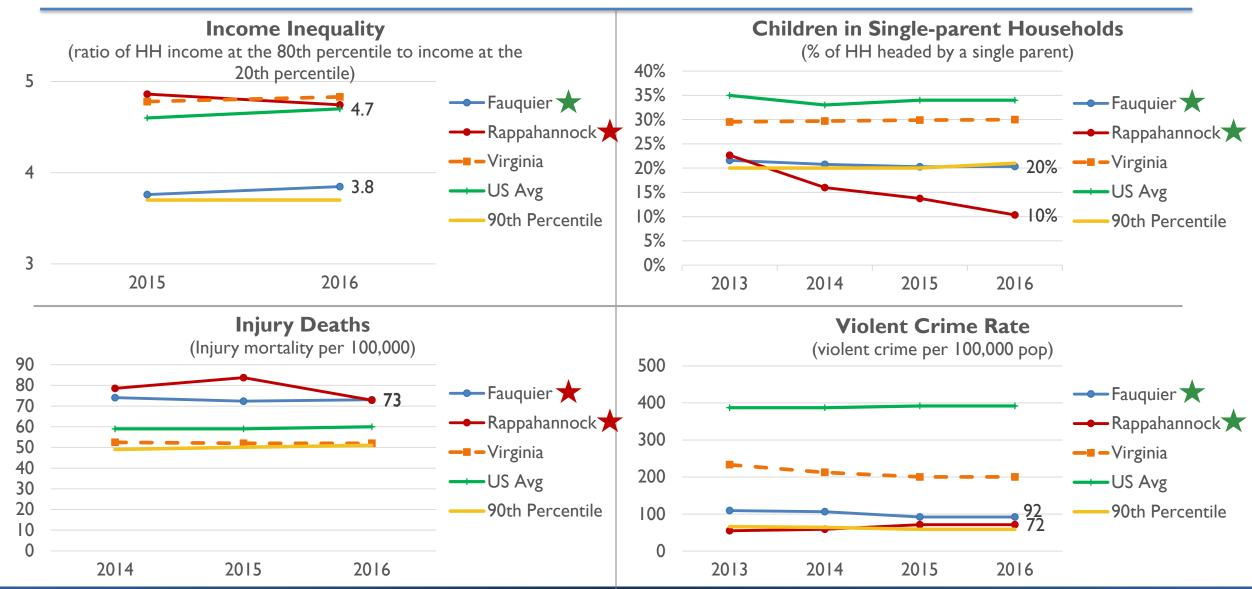






#### Social & Economic Factors

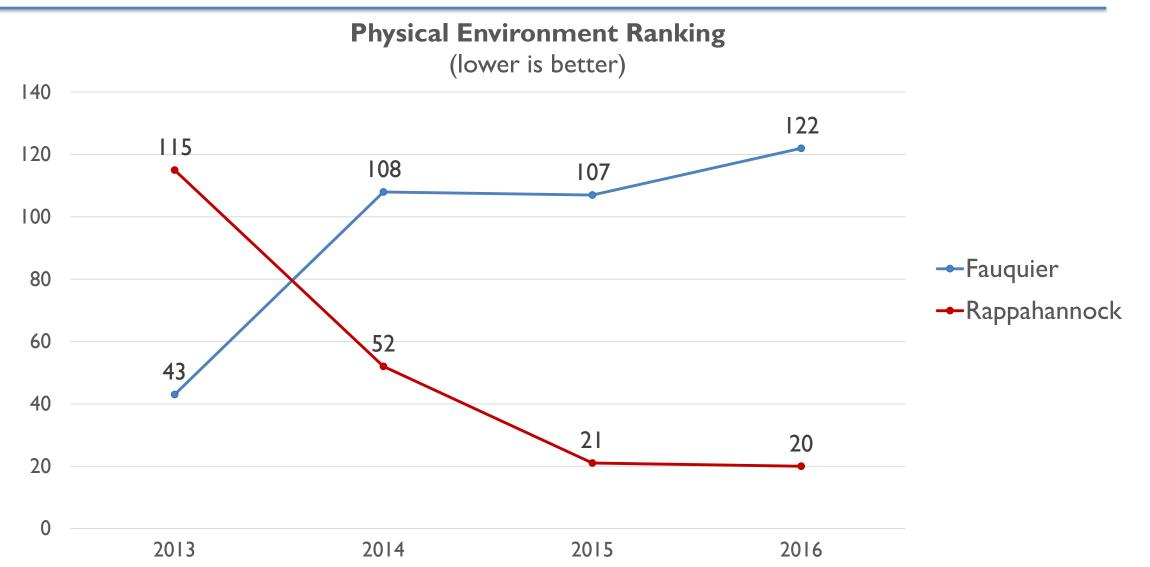






## Physical Environment Rank

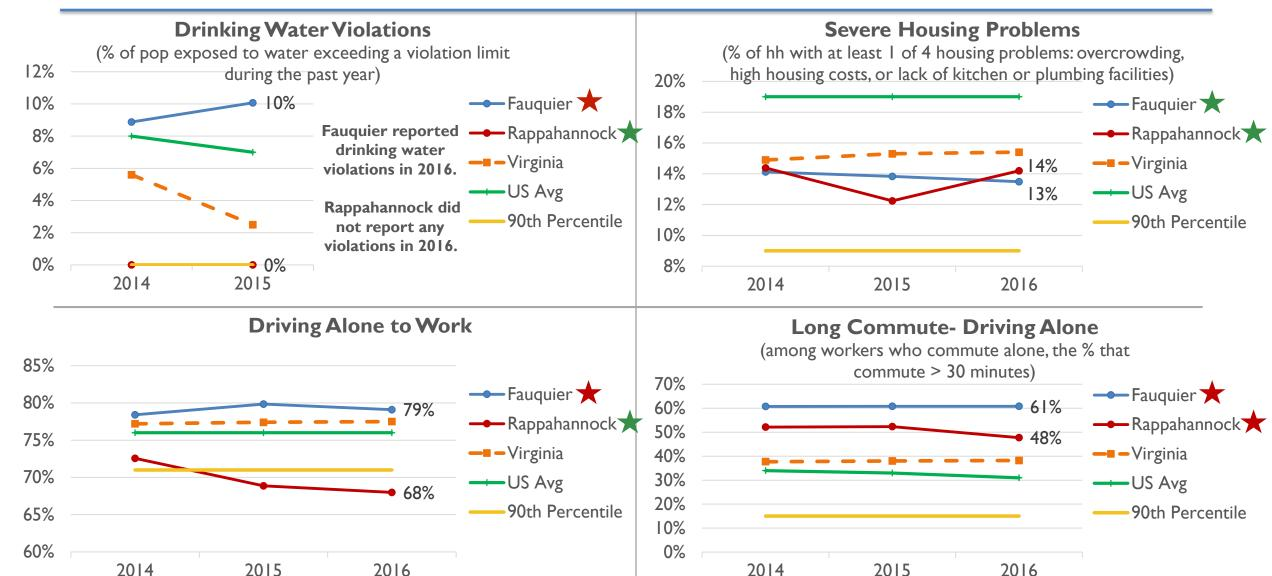






# Physical Environment

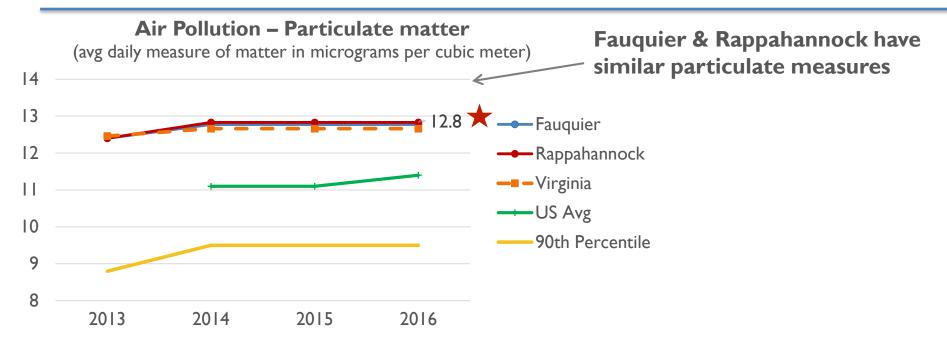






# Physical Environment

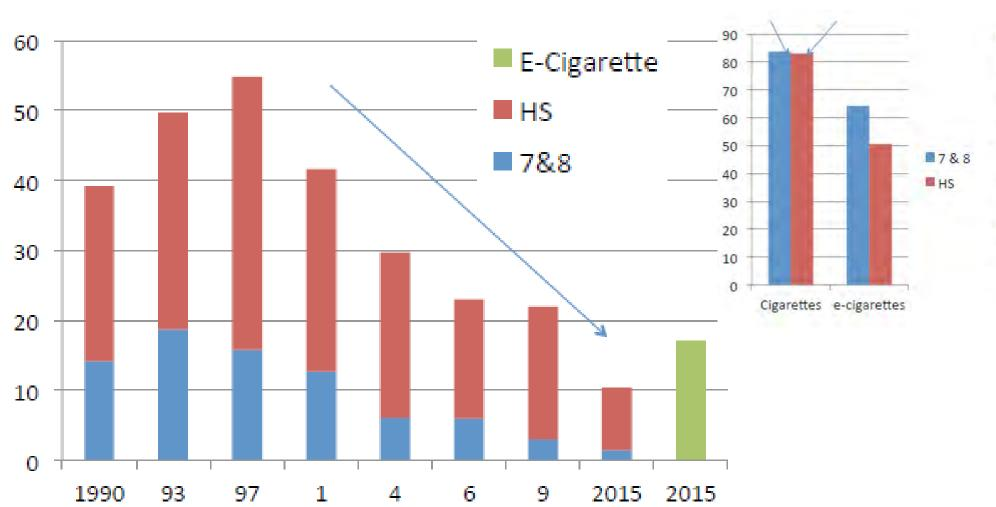








# PRIDE Survey: Monthly Cigarette Usage

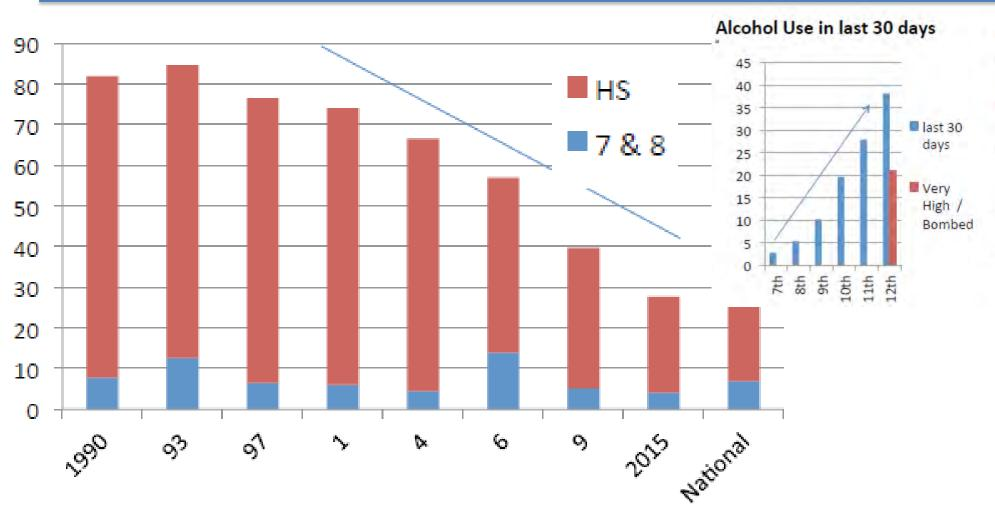


- Both Middle and High School students agree that cigarettes are harmful to your health.
- E-cigarettes are not seen as harmful - thus higher use.
- Research indicates that e-cigarettes are not highly effective means of quitting.





#### PRIDE Survey: Monthly Alcohol Usage



#### **Drinking to Excess**

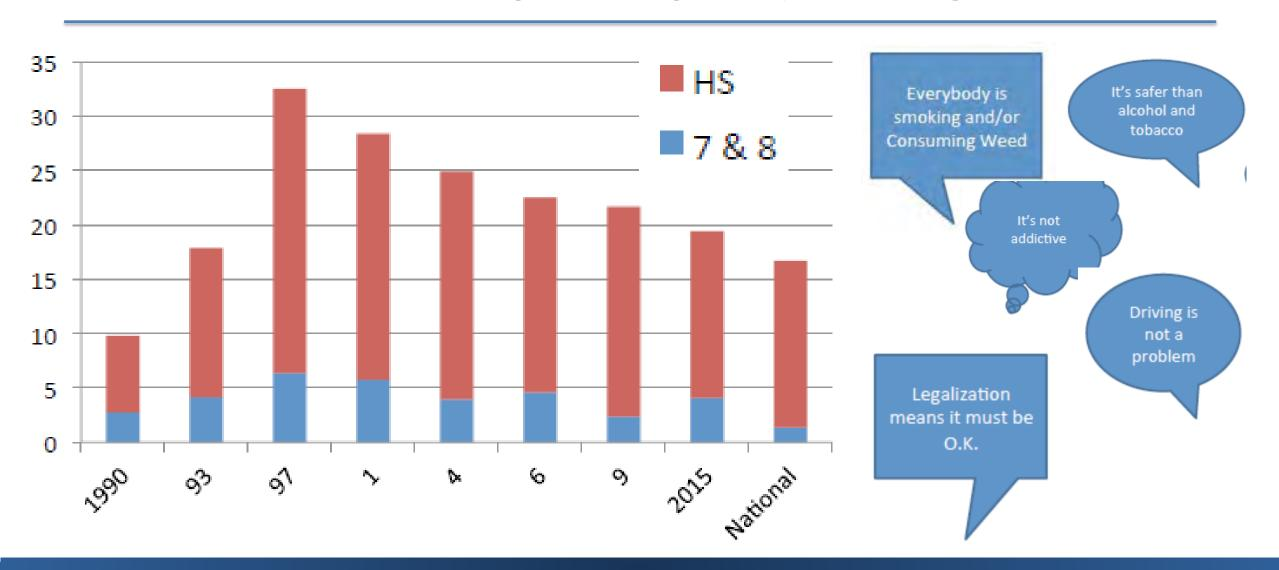
- Youth more likely to binge drink than adults.
- Over half of the senior class who drink, drink to excess
- An average of 6 people die of alcohol poisoning each day in US.
- ¾ of deaths to alcohol poisoning are young adults
- About 76% that die are male and 68% are white

(National Council on Behavioral Health)





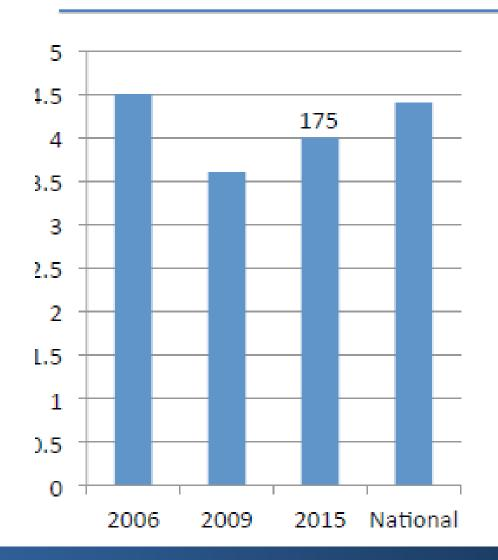
# PRIDE Survey: Monthly Marijuana Usage







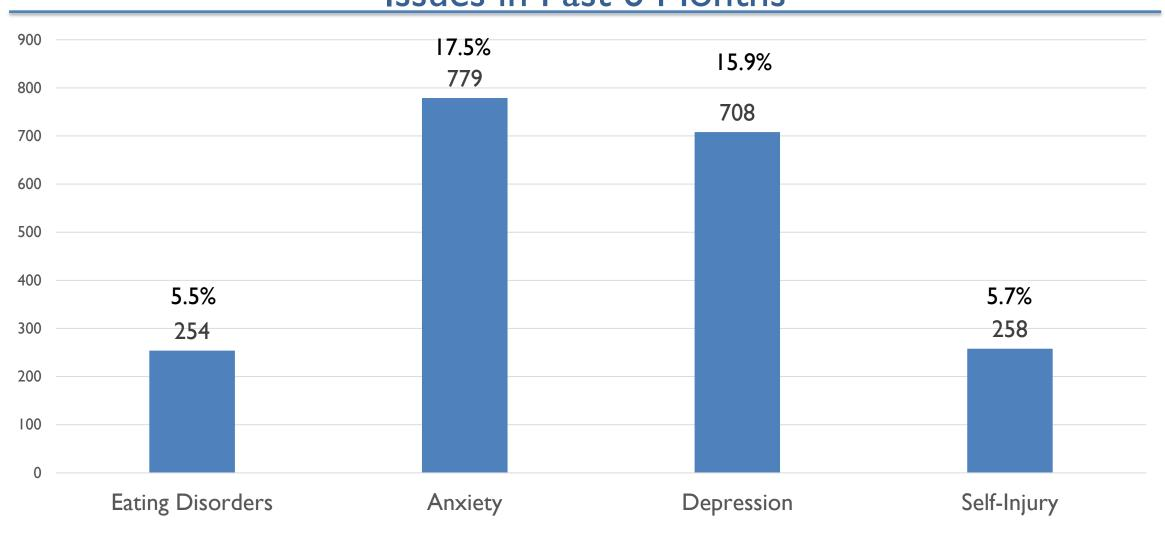
# PRIDE Survey: Monthly Prescription Drug Use



- 175 youth abused prescription drugs in the last 30 days in Fauquier County
- 25% of youth who start using prescription drugs by age 13 develop a Substance Use Disorder
- After Marijuana, prescription drugs and over the counter drugs account for the top illicit drugs abused by 12<sup>th</sup> graders nationally.
- Prescription drug abuse is a major reason for the Heroin epidemic nationally.



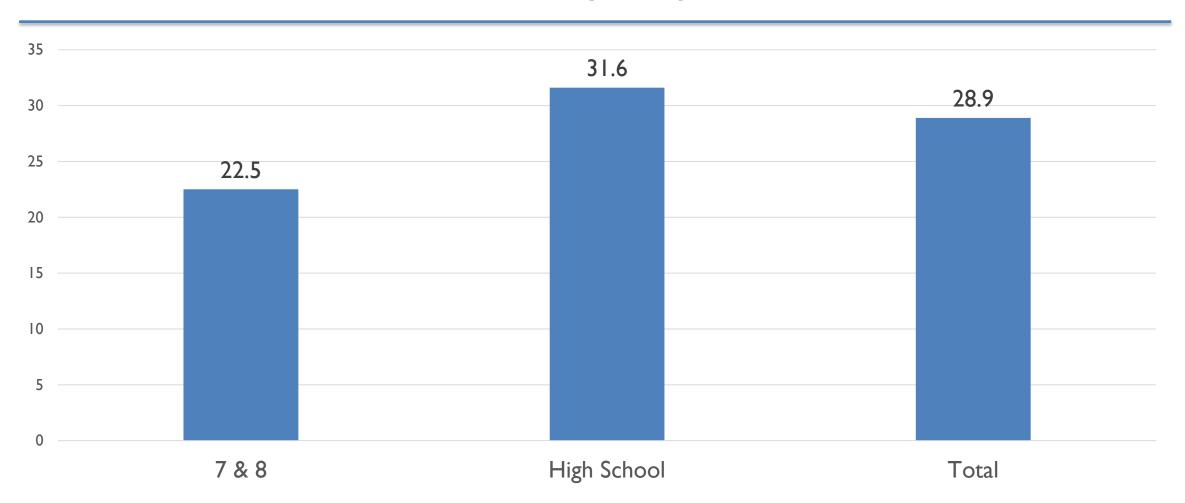
# PRIDE Survey: Fauquier Youth Struggling with Mental Health HEALTH Issues in Past 6 Months







# PRIDE Survey: Depression

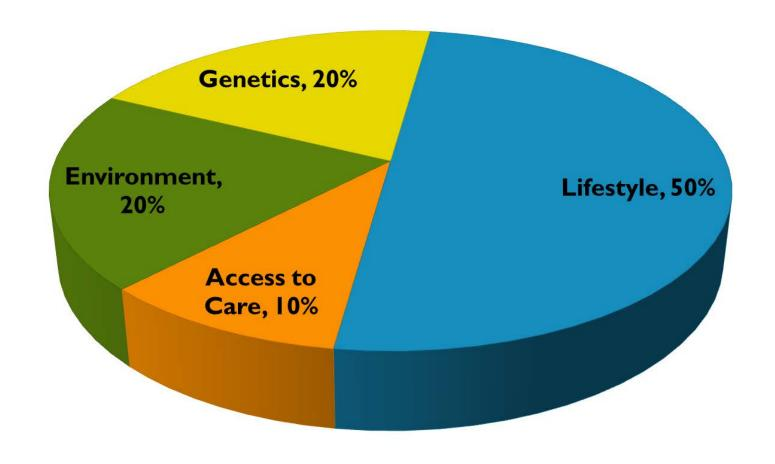


During the past year, did you ever feel sad or hopeless almost every day for two weeks or more?





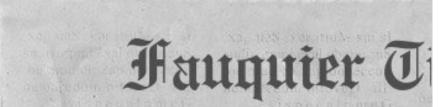
# Major Impacts on Healthiness







#### Creating a Culture of Health



Sunday, October 21, 2018

#### Fauquier County Ranks #1 1

The rankings for the 2018 County Health Rankings were released vesterday with Fauguier County ranking #1 in the state of Virginia. Nationally, Fauquier County has made tremendous progress in creating a sense of health for the community. Fauquier Health, working with community leaders,

the County Health Rer foll Department, not-for-profits, business and industry, government representatives and citizens, has significantly changed the health status of the community. The rates of obesity, diabetes, beh suicide and smoking have ofa declined dramatically. exp in I

Sunday, October 21, 2018

#### Rappahannock County Ran

The rankings for the 2018 County Health Rankings were released yesterday Department, with Rappahannock County ranking #1 in the of Virginia. state Nationally, Rappahannock County has made tremendous progress in creating a sense of health for the community.

with community leaders, County Health the not-for-profits, business and industry, government representatives and citizens, has significantly changed the health status of the community. The rates of obesity, diabetes, suicide and smoking have Fauguier Health, working declined dramatically.

that rela exp in I





"If there is hope in the future,
there is power in the present." – John Maxwell





# Top Issues from Focus Groups, Surveys, Data

- Substance abuse including alcohol, tobacco, drugs
- Mental Health services
- Healthy eating/Active living addresses general health and obesity
- Socioeconomics
- Access to care Uninsured, cost of insurance and care, catching people in the gap
- Childhood wellness mental health, nutrition, physical activity
- Senior home care, wellness, chronic diseases







# Update from 2014 CHNA

Fauquier and Rappahannock Counties CHNA





# 2014 CHNA – Top Health Needs

- Adult Obesity
- Depression and Mental Health Conditions
- Diabetes
- Childhood Obesity
- Substance Abuse



#### Break



# 10 Minutes







#### Exercise Instructions

Fauquier and Rappahannock Counties CHNA





#### Exercise 2

- You will be working with your table.
- On your table is a worksheet. We need three volunteers:
  - I. Scribe official record keeper
  - 2. Reporter will report the group's discussion
  - 3. Facilitator keep the group on track and on time







- Significant Community Health Need
- Top 3 goals and 2 actions relative to the issue
- Create an action plan with resources needed for each goal





# Thank you!

- Next Steps
  - Implementation Plan
  - Community Health Report